inmarsat

CONNECTING PEOPLE TO A BETTER

CONNECT BIDCO LIMITED ANNUAL REPORT AND ACCOUNTS 2020

(Registered in England & Wales as ISAT Connect Bidco Limited, registered number FC037358)



CONTENTS

Strategic report

- 6 An unrivalled portfolio
- 7 Our current satellite constellation
- 8 Business model
- 10 Our strategy
- 12 Engaging with our stakeholders: s172 statement
- 16 2020 performance review
- 18 Key performance indicators
- 20 Solutions and services
 - 20 Maritime case study
 - 22 Global government case study
 - 24 U.S. government case study
 - 26 Aviation case study
 - 28 Enterprise case study
- 30 Risk management

Directors' report

- 44 Governance and leadership
- 50 Board of Directors
- 52 Engaging with our stakeholders: stakeholder statement
- 52 2020 ESG report
- 54 Report of the Directors
- 61 Directors' responsibilities statement

Financial statements

- 65 Financial statements
- 66 Consolidated income statement
- 66 Consolidated statement of comprehensive income
- 67 Balance sheet
- 68 Statement of changes in equity
- 69 Consolidated cash flow statement
- 70 Notes to the financial statements
- 121 Company balance sheet
- 122 Company statement of changes in equity
- 123 Notes to the company financial statements
- 124 Independent auditor's report to the members of Connect Bidco Limited
- 134 Appendix 1: reconciliation of pro forma numbers
- 135 Appendix 2: alternative performance measures

Directors' report

Financial statements

STRATEGIC REPORT

Financial statements

AN UNRIVALLED PORTFOLIO

Through our best in class networks we help our customers to communicate where terrestrial telecom networks lack reliability or coverage; on land, at sea or in the air.



Geostationary satellites owned and operated.



Satellite Access Stations strategically located worldwide.



Additional satellites to be delivered into space by 2024.

Global Xpress (GX)

A global, mobile, high bandwidth satellite network.

GX is the world's first globally available high bandwidth satellite network. With five satellites (Inmarsat-5) already in orbit, GX is delivering highly reliable, robust and seamless broadband connectivity to maritime, aviation, government and land-users throughout the world, GX is now the 'gold standard' by which all other networks will be measured.

Inmarsat's Technology Roadmap

Inmarsat continues the largest investment programme in its history, delivering ground-breaking new capabilities and capacity across its unparalleled portfolio of services. This includes a further seven GX payloads into space by 2024, each of which will deliver greater capacity than the existing GX network combined, focused on regions of greatest demand.

The European **Aviation Network (EAN)**

A unique asset.

The integrated S-band satellite and air-to-ground network, EAN, is a compelling and unique proposition for commercial aviation customers in Europe, compared to other satellite only offerings. The network delivers higher capacity, wider coverage, superior cost per bit, faster speeds and lower latency, with smaller and lighter equipment which can be installed quickly, more cost effectively and with less fuel drag.

High-performance mobility-designed L-band

Supported by secure networks and technology.

Our L-band network, currently through eight Inmarsat-3 and Inmarsat-4 satellites, is recognised as the world's most reliable global satellite communications infrastructure. It is delivering vital connectivity services to millions worldwide and supports global safety services at sea, in the air and on land. The uniquely robust, universal and enduring characteristics of Inmarsat's L-band network has helped us to establish a loyal customer and distribution base over time. We are investing in a major reinvigoration of our L-band portfolio with the launch of two Inmarsat-6 satellites which have two dual payload (L-band and Ka-band) satellites, scheduled to enter service in 2022. As new connected technologies accelerate our response to the world's evolving needs and challenges, Inmarsat's reinvigorated L-band network is future-ready - and evermore capable to take advantage of new growth opportunities uniquely addressable by a cutting edge global network.

OUR CURRENT SATELLITE CONSTELLATION

Satellite type:

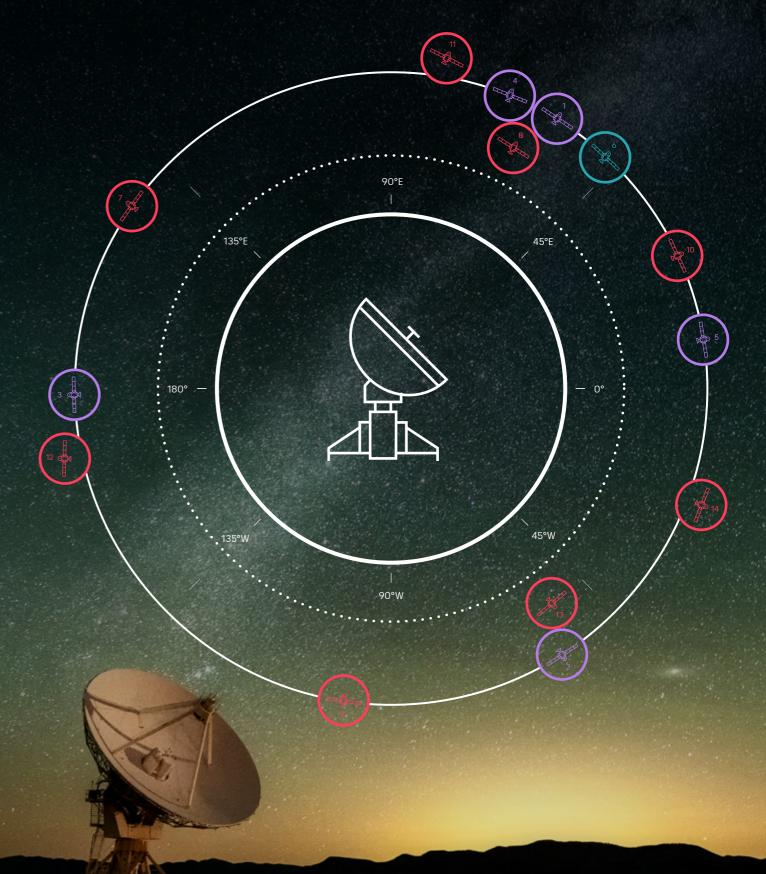
Global Xpress

Directors' report

1 2 3 4 5 6

European Aviation Network L-band

7 8 9 10 11 12 13 14



Directors' report

BUSINESS MODEL

Our purpose is to enable the connected world by placing our customers at the center of everything we do.

Gaining competitive advantage through our corporate responsibility and our people

Our competitive advantage comes from our networks, our innovative technology, the expertise of our people and the strength and breadth of our partnership ecosystem.

Market leading networks

I-band

Our resilient L-band networks, based on our Inmarsat-3 and Inmarsat-4 satellite constellations, will continue to support the evolving mobile communications requirements in our key customer segments. Our new Inmarsat-6 satellites will support our growth ambitions.

Dual payload

The Inmarsat-6 satellites comprise two dual payload (L-band and Ka-band) satellites due to enter commercial service in 2022. This will ensure the reorientation of our L-band capabilities towards new growth opportunities, as well as providing additional capacity to the existing GX network.

Ka-band

Global Xpress ('GX'), based on our 5 Inmarsat-5 satellites currently in orbit, is the world's first global, mobile, high bandwidth network, designed to support our customers' high bandwidth connectivity requirements.

S-band

The integrated S-band satellite and air-to-ground network, the EAN, is a compelling and unique proposition for commercial aviation customers in Europe.

Supported by:

Our technology

We continue to invest in innovation to deliver market-winning solutions to our customers and differentiate our propositions.

Best-in-class partner ecosystem

Our relationships with our partners, from suppliers to distributors, help us to strengthen our service offering.

Highly skilled workforce

Our people have the skills, competencies and experience to deliver our business objectives and create value. Our culture and values are focused on innovation and performance excellence.

Our financial resources

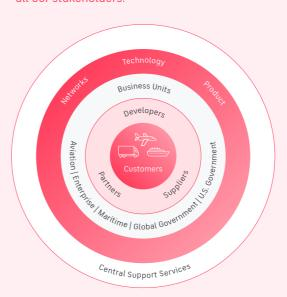
We use our balance sheet to support the organic and inorganic investment needed to deliver our strategic imperatives.

Our value chain

By operating global satellite networks and fully optimised ground infrastructure networks, supported by market-leading distribution partnerships, we provide our customers with global coverage to any device.

Our products, services and solutions enable our customers to operate safely, securely and efficiently and to deliver innovative communications services to their users across our customer-focused business segments.

Our business model delivers sustainable value for all our stakeholders.



Our revenue streams

Our business units, Maritime, Government, Aviation and Enterprise, are our interfaces with our customers and drive the Group's revenue.

Delivering value for our stakeholders

We are committed to creating and delivering sustained value for all our stakeholders.

Shareholders and lenders

We aim to drive profitable growth to help deliver value for our shareholders and lenders.

Customers and partners

We focus on the key drivers of value for our partners and customers such as security, reliability and seamless delivery with global coverage and mobility.

Employees

We have a strong culture, underpinned by our values and our commitment to diversity, and we are focused on our employees' career development, making internal promotions where possible.

Communities

We are proud of our public service ethos and the part we play in providing safety services, particularly to mariners and the aviation industry and our long-term support of the charity Télécoms Sans Frontiéres.

Connect Bidco Limited is a Guernsey incorporated entity with a UK registered establishment.

Directors' report

Directors' report

OUR STRATEGY

Our strategy remains focused around our purpose of 'enabling the connected world' by meeting the remote and mobile connectivity requirements of our customers, reliably, securely and globally.

Our strategy is founded on our continued drive to pioneer innovation in mobile satellite communications services. Our seamless global coverage and marketleading consistency in network reliability remains attractive to commercial and government users, whose operations require mission and business critical communications support.

Looking ahead, inherent in our purpose is an ambition to develop from being a mobile satellite communications operator to becoming a powerful, proactive digital enabler operating diversified networks and platforms across which we deliver highly-integrated, value-added digital solutions and services to our target markets and customers. By focusing on becoming an 'enabler for the connected world', we will be at the forefront of supporting our customers, as their requirements for higher levels of secure and reliable bandwidth, on a global basis, continue in the future.

Measuring our progress

We measure progress towards our strategic vision using both financial and non-financial key performance indicators and robust risk management. Our key performance indicators can be found on pages 18 and 19. These measures help us maintain a regular check against major milestones within each of our strategic priorities allowing us to flex and adjust as required to improve delivery and execution.

Covid-19 Strategy

During Covid-19, we managed the challenge for our business well and continued to meet our customers' operational needs. Whilst our core Company strategy remains unchanged, we implemented a three stage approach to manage the initial crisis and to look at a future state of the business and how it could impact all our stakeholders. The stages are:

- Survive implement fast and effective response to the crisis.
- Reset assimilate, analyse, re-plan and act decisively to create the conditions for a successful out-turn and long-term growth.
- Thrive succeed through the out-turn and beyond to drive strategy and results.

A fast and effective response to the crisis ('survive') was required to protect our employees, support our customers and maintain what is essential for our future. This robust 'Covid Defence Plan' was implemented at pace with focus on liquidity and business continuity. The 'survive' element to our response strategy has been fully implemented.

As we progressed into the second phase of our response strategy, we moved our focus to growth and on implementing changes that enable us better to deliver that growth.

These make us more resilient and agile, simplifying and aligning our business activities, and focusing on the actions that create lasting value for all our stakeholders. The third stage is made up of three elements – a strategic review looking at our market positioning, an investment review looking at potential growth and acquisition opportunities, and our Organisational Development Review (ODR) looking at our operating model. These plans all support us with the capabilities to transform our business and set us up to capture the strong growth potential.





"Inmarsat today is focused on looking after our people and our partners, delivering mission critical services to our customers, and investing in organic growth and innovation."

Directors' report

ENGAGING WITH OUR STAKEHOLDERS: S172 STATEMENT

Our purpose and business model succeeds on the strength of our stakeholder relationships.

Connect Bidco Limited is a Guernsey incorporated entity with a registered establishment in England and Wales. As a Guernsey incorporated entity, we are not required to make a section 172 statement however, we have chosen to do so in line with best practice and our Corporate Governance Policy. Section 172 of the Companies Act 2006 requires the Directors to take into consideration the interests of stakeholders in their decision making. The Directors have regard to the interests of our

Company employees and other stakeholders, including our impact in the community, the environment and our reputation, when making their decisions. The Directors consider what is likely to promote the success of the Company for our members in the long-term in all their decision making. This statement should be read in conjunction with the stakeholder statement on pages 52 and 53.

Sta	ke	hο	ld	er

Why we engage

Employees

We rely on the knowhow, creativity and entrepreneurial spirit of all our people.

New and existing talent is attracted and retained by organisations that share insight and provide development

to achieve our purpose together.

We recognise that want to have a culture that fosters strong values and an environment of support for them as individuals and where we encourage our employees to bring their 'whole self to work'.

How we engage

The Board engages with employees, principally through our Global Workforce Advisory Panel (GWAP) a body set up in line with requirements outlined in the updated Financial Reporting Council's UK Corporate Governance Code. The GWAP is made up of 15 employee representatives from across our global footprint, supported opportunities within an inclusive culture. by additional 'Voice Champions' in smaller offices. The primary purpose of the group is to promote an effective two-way We recognise we need the best teams to communications mechanism between the workforce and the be engaged and to collaborate if we are management team, by capturing the views of employees on proposals and issues which affect our people, recognising barriers and enablers and helping to address them.

> In December 2020 we hosted a 'Voice Week', with a focus on seeking feedback on our proposed new ways of working. This serves to promote the profile of the GWAP and encourages employees to raise views through the appropriate channels.

The GWAP promotes a culture of collaboration and high performance, and consults on and provides advice, support and feedback during the implementation of programmes and policies. We have formally consulted employee bodies who are regularly engaged on consultative requirements.

In terms of wider employee engagement programmes our CEO has oversight and delegated responsibility for all other activity through the Chief People Officer, who through the People Strategy, oversees a proactive communications and engagement programme, supporting open and honest dialogue with the global workforce and other formal global staff bodies. Regular Board papers concerning employee engagement were prepared for the Board, and more frequently during the pandemic period.

The CEO through the Chief People Officer made our people a focus in 2020, which is ongoing in 2021, to ensure a global programme of wellbeing and IT support, to enable the efficient working from home, was available for them throughout the Covid-19 period.

Stakeholder Why we engage How we engage Employees (cont.) Our employee engagement scores have increased over 2019 and employee feedback on specific questions relating to their wellbeing was very positive. An outcome of our employee engagement is that we are reviewing flexible working arrangements for our employees globally. We hope to offer our employees the choice to work from home or the office permanently or an option to select from a range of hybrid solutions. Employee feedback also noted employees were suffering 'meeting fatigue' due to the high volume of meetings attended during the day as a result of home working. We recently trialled 'no meeting Friday's' during the month of February and have implemented meeting archetypes to change meeting culture to work more successfully from home. By working collaboratively with our The Board engages with customers through the CEO Customers customers, we develop innovative and receives regular information about customers solutions to meet consumer needs. in Board reports and other business reports. All significant or material contracts that are classed as Principal Decisions By sharing market insight with customers, are approved at Board level. we identify further opportunities together to increase revenues. We seek customer feedback on a range of issues such as customer service, new products and pricing. This is done We recognise that our service is mission through various methods such as surveys and focus groups. critical to our customers and the reliability of our service is essential for them.

We launched the first of our annual market wide customer feedback surveys in 2019 to initiate what we expected to be a productive and ongoing dialogue. Our latest survey in 2020 saw an increase of over 300% in the responses received and provided even more insightful observations which added great value to the customer experience feedback we gain from our regular customer interactions. We saw an increase in both the Net Promotor Score and Customer Satisfaction scores which form an underpinning part of our customer experience measurement framework. Customers told us that they appreciate and value our global network coverage and reliability. They also said there are ways we could do more to simplify how we do business, such as increasing the selfservice capability in the systems that they interface with. All the feedback received is helping us drive further improvements through our customer experience programme. The ongoing dialogue is increasing our understanding of what matters most to those who rely on our services.

Strategic report Directors' report Financial statements

Engaging with our stakeholders: s172 statement (continued)

Stakeholder	Why we engage	How we engage
Partners	We recognise that a collaborative approach to innovation and the use and capabilities of our technology can often accelerate time to market, reduce costs and create differentiation. We recognise that our service is mission critical to our partners and the reliability of our service is essential for them and their customers.	The Board engages with our partners through the CEO and receives regular information about partners in Board reports and other business reports. We engage with our partners through our regional and global partner conferences. We recently held our first virtual session with partners and will be hosting these regularly going forwards. The live broadcasts are designed to keep our partners updated on our exciting plans for 2021. We are also launching a new partner portal in 2021 through which partners will have access to news articles and blogs.
Shareholders and Lenders (our Investors)	We have a clear responsibility to engage with shareholders and lenders to our business and our shareholders' views are an important element of our strategy.	We keep our shareholders regularly informed through our Governance frameworks while lenders receive quarterly updates and a presentation on the performance of the organisation from the CFO. There is an opportunity for lenders to ask questions on the financial performance of the business at the end of each presentation. Lender consensus is fed back directly to the Board as part of the routine financial update agenda item.
Suppliers	Supply chain integrity is a critical part of our business as we rely on our suppliers to help meet our customers' needs. During Covid-19 times, ensuring the logistic channels remained open was essential for us and our suppliers.	We engage with our suppliers via our procurement teams as well as through other functions such as legal, compliance and health and safety. Material suppliers are engaged regularly through our Supplier Relationship Management programme where we hold quarterly business reviews and annual reviews with senior management looking backwards at performance and forwards at future business opportunities. The Board receives information through Board reports and reviews our strategy and performance in following the requirements of the Modern Slavery Act each year. The Board reviews the payment practices of the Group as part of routine financial updates. For the full year 2020, 87% of suppliers were paid on time (2019: 49%). This significant improvement is a result of focus on improving supplier relationships for the long-term.

Stakeholder	Why we engage	How we engage
Local Communities	Communities rightly expect local employers to operate safely, effectively and sustainably and to give back to society.	We engage with local communities through our local offices and sites. The Board, through the CEO, who delegates oversight to the Chief People Officer, receives regular information in the CEO's Board reports and in other Board reports.
	Our education activities support local schools, give our people new skills, help us recruit new talent in the future and create a positive societal impact.	The Chief People Officer oversees a comprehensive global outreach programme of promoting STEM careers to women and girls and tackling social mobility through partnerships with schools and targeted organisations. 2020 has challenged the execution of this programme, however our STEM outreach remains very important to us, and during 2020 we refreshed our STEM educational engagement programme, redesigning for the current context and environment. This global offering comprising a range of activities across the early years' spectrum will be delivered virtually and will extend our reach and participation. We are also partnering with the Maiden outreach programme (www.themaidenfactor.org) and supporting them to help drive awareness and understanding of STEM subjects with the communities they work with.
		We made a strong start to 2020 engaging with local communities as part of our STEM outreach programmes. We welcomed 150 Cadets to the London Headquarters to participat in an interactive STEM Insight day. We hosted High School Insights Days to connect the work Inmarsat does to the STEM curriculum. We partnered with a London primary school to deliver our first Whole School STEM Takeover day with Inmarsat volunteers running all lessons for all classes. We partnered with the Maritime Business Unit and Nekton/Encounter EDU to connect schools in our network with 'exploring the deep sea'.
		We hoped to exceed our targets and the impact made in 2019 and feedback, particularly on the Cadet day and School Takeove was overwhelmingly positive. In April 2020 all educational engagement activity was suspended due to Covid-19. Whilst we continued to liaise with schools we were unable to offer work experience placements or STEM initiatives.
		Whilst we were not weren't able to have the impact we had planned in 2020, Covid-19 provided us with the opportunity to rethink how we engage with young people and we developed a range of offerings to enable greater geographical reach and a broader range of initiatives that can be delivered virtually as well as in person when appropriate. The impact of this will mean our programmes are more inclusive (more access to young people from across the globe, particularly benefiting those from disadvantaged backgrounds) with stronger links to the STEM national curriculum.

2020 PERFORMANCE REVIEW

On 4 December 2019, Connect Bidco Limited acquired the entire issued ordinary share capital of Inmarsat plc 'Inmarsat'.

Financial statements

As required under IFRS, the 2019 consolidated income statement for Connect Bidco Limited, only includes Inmarsat financial results post acquisition. For the performance review, we have assumed that the acquisition took place on 1 January 2019 in order to provide a more meaningful analysis of the underlying performance. Appendix 1 sets out a reconciliation of the pro forma full year 2019 results to the Connect Bidco Limited 2019 filed and audited statutory accounts.

Revenue

Revenue, excluding Ligado of \$33.3m (2019: \$0.2m) and RigNet settlement of \$nil (2019: \$50.8m), decreased by \$106.3m to \$1,238.8m compared to \$1,345.1m for the corresponding period in 2019. These results reflect the impact of Covid-19, particularly on our Aviation business. Outside Aviation, our business units performed well, demonstrating the resilience and diversity of our business model.



Maritime

Revenue declined by 3.4% as customers continued to transition from FleetBroadband (FB) to Very Small Aperture Terminals (VSAT) services offered by both Inmarsat and our competitors. Despite Covid-19, which impacted the pace of new installations during the first half of 2020, Inmarsat has continued to be the leading provider of VSAT services to mainstream merchant marine vessels. Reflecting success in this market segment and price changes to certain legacy products in Q3, the rate of decline in Maritime slowed in 2020 (2019: 8%).




Government

Revenue increased by 5.8% with revenue in US Government increasing by 10.1% driven by new business wins and expanded mandates across GlobalXpress (GX), L-band and other satellite services. Outside the US, revenue declined by 3.0%, reflecting lower hardware sales and reduced usage of L-Band services which was partially offset by continued growth in GX revenue and new projects and services.

"Revenue, excluding Ligado of \$33.3m (2019: \$0.2m) and RigNet settlement of \$nil (2019: \$50.8m), decreased by \$106.3m to \$1,238.8m compared to \$1,345.1m for the corresponding period in 2019."

EBITDA

EBITDA, excluding Ligado of \$33.3m (2019: \$nil), RigNet settlement of \$nil (2019: \$47.3m), and credit associated with the acquisition of \$0.2m (2019: cost of \$153.7m), decreased by \$35.0m to \$665.0m compared to \$700.0m for the corresponding period in 2019. This reflects the lower revenues together with a material reduction in both direct and indirect costs as quick action was taken to mitigate the impact of the pandemic.



Aviation

Revenue declined by 39.4% mainly attributable to Covid-19 and the massive impact this has had on the aviation industry. In Flight Connectivity (IFC) revenue declined by 61.1% (\$72.9m) driven by a reduction in both low margin hardware sales and airtime revenue. Core revenue comprising SwiftBroadband and JetConneX for Business Aviation (BGA), Classic Aero and SwiftBroadband-Safety for SOS and legacy products, decreased by 21.9% (\$37.1m) similarly driven by reduced customer activity.

Loss after tax

Loss for the full year, excluding Ligado of \$33.3m (2019: nil), RigNet settlement of \$nil (2019: \$47.3m), and credit associated with the acquisition of \$0.2m (2019: cost of \$153.7m), increased by \$51.4m to \$249.0m compared to \$197.6m for the corresponding period in 2019. This is driven by lower EBITDA, increased amortisation of intangible assets due to new assets recognised on acquisition and increased tax due to the revaluation of UK deferred tax to 19%.

Cash cape

Cash capital expenditure decreased by \$145.4m to \$287.9m compared to \$433.3m for the corresponding period in 2019. This was mainly driven by the timing of contractual payments on major infrastructure investments, slower customer installations in Aviation and a reduction in capital expenditure generally as we responded to the impact of Covid-19.



Enterprise

Revenue increased by 1.0%, as a result of increased usage, lease upgrades and equipment sales offset by on-going market pressure on the legacy product base.

KEY PERFORMANCE INDICATORS

Measuring success against our key strategic priorities.

Financial KPIs

Revenue

Total Group revenue generated from operations, including Ligado Networks. 2018 and 2019 comparative values represent pro- forma numbers, with actuals being nil and \$93.4m respectively. A reconciliation of pro forma numbers to the financial statement actuals is provided in appendix 1.

Why it is important

Revenue growth validates our business model, by demonstrating our ability to develop our customer base and increase ARPU across our product portfolio.

FBITDA

EBITDA is total Group profit before net financing costs, taxation, depreciation and amortisation, gains/losses on disposals of assets, impairment losses and share of profit of associates. 2018 and 2019 comparative values represent pro forma numbers, with actuals being nil and (\$58.8m) respectively. A reconciliation of pro forma numbers to the financial statement actuals is provided in appendix 1.

Why it is important

EBITDA is a commonly used industry term to help our shareholders understand contributions made by our solutions and services. It reflects how the effect of growing revenues and cost management deliver value to our shareholders

Cash capex

Cash capital expenditure is the cash flow relating to tangible and intangible asset additions; it includes capitalised labour costs and excludes capitalised interest. 2018 and 2019 comparative values represent pro forma numbers, with actuals being nil and \$90.3m respectively. A reconciliation of pro forma numbers to the financial statement actuals is provided in appendix 1.

Why it is important

Cash capex indicates our continued investment in growth and development of our network and infrastructure, as well as our investment in the future technologies of the business.

\$1,272.1m



Link to strategy:

1&5

Link to risks and remuneration

The achievement of this KPI depends on the successful execution of all our strategic priorities and careful management of our risks. Incentive plans include revenue as one of the financial performance metrics, so it will be measured as a basis for incentive plan payments.

\$698.5m



1, 2, 3 & 5

Link to risks and remuneration

The achievement of this KPI depends on successful execution of all our strategic priorities and careful management of our risks. Incentive plans include financial metrics and Group results as performance metrics, so this KPI will contribute to determining incentive plan payments.



Link to strategy:

1, 2, 3 & 5

Link to risks and remuneration

The achievement of this KPI depends on the successful execution of all our strategic priorities and careful management of our risks. Incentive plans include financial metrics and Group results as performance metrics, so this KPI will contribute to determining incentive plan payments.

Strategic priorities

Capture the maximum number of broadband platforms

Reposition L-band services for new growth Establish our digital platform and business

Create a high performance organisation

Transform our operating environment

Non-financial KPIs

Network availability

Ongoing investment in our space and ground infrastructure ensures that customers are supported by an overall 99.9% availability in each of our GX and L-band networks. We meet the maritime safety requirements set by the International Maritime Organization for safety services.

Directors' report

Why it is important

Ensuring our network is available and reliable is essential in providing the required quality of service to our customers. This reliability is critical for safety at sea and aviation cockpit services.

2018

Link to strategy:

1.2 & 5

Link to risks and remuneration

The risks for this KPI are set out in risks 1, 5 and 9 of the principal risks section of this report. This KPI is included within bonus objectives for relevant staff.

Emissions

We track our emissions to check they are in line with the Paris Agreement on Climate Change and to prevent the worst effects of catastrophic climate change by limiting average global temperature increases to well below two degrees Celsius. In 2020 we carried out a Scope 3 screening exercise with the aim of setting a Science Based Target in line with climate science.

Why it is important

Unless urgent action is taken to limit global temperatures to 1.5° above pre-industrial levels, climate change presents significant and systemic risks.

2018 376,692 tC0_ae

Link to strategy:

4 & 5

Link to risks and remuneration

The achievement of this KPI is linked to our corporate responsibility to reduce global greenhouse gas emissions and avoid the worst effects of climate change. This KPI is included within bonus objectives for relevant staff.

Employee engagement

Employee engagement describes an employee's level of commitment and enthusiasm to their work and their company. We measure employee engagement through our Peakon survey which help us identify areas where we are performing well and those that need to be improved.

Why it is important

It is important as higher levels of employee engagement have been proven to positively impact business performance.



Link to strategy:

Link to risks and remuneration

The achievement of high levels of employee engagement will contribute to our drive for a high-performance organisation and therefore underpins the delivery of all our strategic priorities. Many of our risks are affected if we do not have engaged staff.

Multraship, part of the Muller Maritime Group, has been sailing the world's oceans for over 230 years, priding itself on delivering the highest standards of quality and safety across its fleet of seagoing tugboats and salvage crafts.

While it operates internationally, Multraship's salvage and offshore services are particularly popular in remote locations, such as the Norwegian archipelago of Svalbard, located between mainland Norway and the North Pole. These areas are known to be plagued by unreliable network coverage with vessels experiencing regular outages in satellite connectivity. Multraship recognised it was critical to bridge this gap in communication to maintain its high standards of service and safety.

With Inmarsat's Fleet Xpress service, Multraship saw a direct connection between their needs today and for the future, and began a fleet-wide adoption of the industry-leading service. Fleet Xpress gave Multraship the perfect solution – ultra-high-speed connectivity, required to sustain a data hungry operating environment, with guaranteed 99.9% availability anywhere in the world. Fixed monthly subscription plans provided complete visibility and control over the vessels' costs, removing the time-consuming headache of managing data bundles or fluctuating costs.

Multraship place a strong focus on crew welfare. Fleet Xpress supported its ongoing wellbeing initiatives, keeping crew connected to life back home with fast and reliable access to the internet and voice calls.

Due to previous damage caused to their vessels by large heavy weight antennas, size and weight was an important factor for Multraship in the search for a new solution. With a range of hardware options available, the company chose the 60cm dual antenna solution and compact below-deck unit to fit in the limited available space.

For added peace of mind to protect their investment, Multraship enrolled in Inmarsat's Fleet Care annual maintenance, repair and support programme. This allows Inmarsat's global service network and team of professionally certified engineers to detect and resolve equipment problems quickly and efficiently, so vessels are not left without connectivity.

"With Inmarsat's Fleet Xpress service, Multraship saw a direct connection between their needs today and for the future, and began a fleet-wide adoption of the industryleading service."

SOLUTIONS AND SERVICES GLOBAL GOVERNMENT CASE STUDY

The Lockheed C-130 Hercules is a military troop, medevac and cargo transport aircraft that has served over 60 nations since it first entered service in 1956.

Historically, crew and passengers onboard a Hercules had been limited to using high frequency (HF) radio for long-range communication while in flight. However, in 2015 the Royal Australian Air Force (RAAF) began a fleet-wide upgrade, equipping its C-130J Hercules' with Inmarsat's L-band services so those onboard could benefit from global voice and data connectivity.

In 2017, as part of their ongoing mission to develop new ways for air mobility aircraft to support embarked forces, the RAAF completed a trial of Inmarsat's Global Xpress (GX) service. The six-month trial saw the installation of a Honeywell JetWaveTM GX satellite system on board a C-130J, and included secure live video streaming and encrypted file transfer; two applications the RAAF were keen to deploy.

"Following this successful trial, the GX system was found to be the perfect mission enabler for this tactical workhorse aircraft."

Following this successful trial, the GX system was found to be the perfect mission enabler for this tactical workhorse aircraft. Deploying a Hercules might require a flight of up to 10 hours and, in that time, the operating environment for both the crew and passengers could vary significantly. When deploying for missions such as disaster relief, locations can be remote and the communications infrastructure is often damaged or non-existent, therefore the global, high-speed coverage provided by GX is essential.

Two aircraft have subsequently been equipped with the GX service with a third installation expected to be completed in 2021. The success of this trial and the capability and reliability of the GX system has been reinforced by the New Zealand Air Force, which has committed to five GX enabled C-130s in 2022.

For operators across the world, the C-130 is the most prominent, flexible military transport aircraft. The opportunities for mission success that are enabled by the successful adoption of the Inmarsat GX communication system are endless.



Directors' repor

Financial statements

Strategic repor

Directors' repo

SOLUTIONS AND SERVICES U.S. GOVERNMENT CASE STUDY



AIR FORCE 'DONE'

The GX solution provides the U.S. DoD's aircraft with global, seamless, high data-rate communications.


Requirements for broadband connectivity to the U.S. Department of Defence's (DoD) C-17 fleet are challenging: unwavering support for mission-critical operations with coverage, capacity and security from anywhere in the world. The C-17 Globemaster III provides global airlift capability to deliver troops and cargo to globally distributed bases in virtually any environment. Seamless coverage and high-data rates are essential for performing these missions, even in high-traffic areas.

To meet these critical needs, the U.S. Air Force evaluated a range of commercial satellite communications options before choosing Inmarsat's Global Xpress (GX) network with Honeywell's JetWave Ka-band hardware.

This solution provides the U.S. DoD's aircraft with global, seamless, high data-rate communications. The system's interoperability and real-time connectivity enables the DoD aircraft to remain in continuous communication as they deploy to locations.

With various end-users assigned to aircraft on short notice, there is a need for immediate access to an always-on service no matter what their location, and GX delivers the most extensive global coverage for a reliable command-and-control link, including over water, non-traditional flight paths and hostile locations.

GX provides real-time weather, video conferencing, large file transfer, encryption capabilities, in-flight briefings, intelligence surveillance reconnaissance video and secure communications. It has true broadband-class connectivity, comparable with typical speeds in the home or office, and can support multiple users communicating and sharing data, while linking with command elements and forces anywhere in the world. The result is improved situational awareness and the ability to assess and adjust to the battlefield environment, en route and in real time.



SOLUTIONS AND SERVICES AVIATION CASE STUDY

RISEOF THE DRONES

Inmarsat develops ground-breaking
Unmanned Traffic Management platform.

Inmarsat is uniquely positioned to act as a catalyst for the safe and rapid growth of the commercial Unmanned Aerial Vehicles (UAVs) industry, thanks to its state-of-the-art global satellite networks, military-grade cyber security and fully-funded technology roadmap.


Inmarsat's vast experience in aviation communication, navigation and surveillance (CNS) over the past 30 years is another fundamental advantage. Trusted by over 200 airlines today, our services are onboard more than 13,000 aircraft throughout the world, including 90% of the world's transoceanic aircraft, ensuring they fly at safe distances from each other. This unique expertise lends itself perfectly to seamlessly integrate commercial UAVs – also known as drones –

into controlled airspace and ensure they are not only visible to other air traffic, but also kept at a safe distance.

This is achieved through the use of Unmanned Traffic Management (UTM), akin to Air Traffic Management (ATM) for aircraft. Last year, Inmarsat joined forces with leading UTM technology provider Altitude Angel to develop a ground-breaking Pop-Up UTM platform that delivers advanced Beyond Visual Line of Sight (BVLOS) flight tracking for UAVs. Months later, the two partners concluded demonstration flights for the platform using an A-TechSYN UAV. The fully autonomous flights were initiated and monitored by a pilot 60km from the take-off and landing area in Turkey, and were tracked, monitored and managed using the Pop-Up UTM platform by a team at Altitude Angel's HQ in the UK.

The results were excellent, with the platform offering full situational awareness to the operator team and preventing any potential conflicts with commercial aircraft. Adding momentum to the successful demonstration, the Pop-Up UTM also triumphed at the Air Traffic Management (ATM) Magazine Awards 2020, which recognises pioneering technologies that advance air safety.

These recent achievements in the commercial UAV market builds on Inmarsat's experience with civil and military government UAV operations. Forecasts suggest the next decade will see exponential growth in commercial drones and, subsequently, the entire ecosystem that ensures airspace safety for manned and unmanned vehicles.



PERFORMANCE IN POWER

OnixSat and Inmarsat help Cemiq improve performance in controlling its distribution reclosers remotely.

With around 83 power stations, Cemig is the largest integrated electric power company in Brazil, operating in 22 states and accounting for 12% of Brazil's electricity distribution.

In December 2015, the Brazilian Ministry of Mines and Energy renewed its agreement with Cemig, granting a 30-year contract to distribute electrical power to its customers in Minas Gerais state in Southeastern Brazil. The contract required Cemig to meet new service limits for two key quality indicators the Equivalent Interruption Duration per Consumer (EDC) and the Equivalent Interruption Frequency per Consumer (EFC) - which the company is required to progressively decrease each year.

A key challenge that Cemig faced in improving the EDC was the performance

of cellular connectivity in the remote areas of Minas Gerais state. In the event of an electrical system fault in Cemig's network, 'recloser' switches interrupt the power, restoring it again once the previously detected issue is no longer present. Due to their remote locations. in order to do this, 'reclosers' must have and Inmarsat has produced impressive a reliable connectivity to allow Cemig's Centre of Operations to send and receive commands.

To resolve this challenge, Inmarsat partner, OnixSat, and Inmarsat developed a terminal that uses satellite connectivity to remotely control 'reclosers'. The solution combines a serial/Ethernet converter and Hughes BGAN 9502 terminal to connect 'reclosers' to Inmarsat's global, ultrareliable L-band satellite network. The coverage of the network has enabled

Cemig's field equipment to send and receive data regardless of its location, and the 99.9% uptime ensures that they will always remain connected, even in the most adverse weather conditions.

The collaboration between OnixSat results for Cemig. Before deploying the solution, Cemiq had an effective availability of remotely controlling 'reclosers' of less than 90%. Following deployment, this indicator now shows an average of 98% effectiveness at the points where these small-sized satellite terminals have been installed. The solution was originally deployed to 150 of Cemig's 'reclosers', and following the impressive results, Cemig will be installing a further 760 terminals across its distribution network and substations.

Directors' report

Financial statements

Strategic report

RISK MANAGEMENT

Effective risk management is fundamental to our ability to meet both our short-term and longer-term strategic objectives.

Risk framework

Risk comes hand-in-hand with business opportunity. Risk is not something that should be driven out of the business but rather something to be identified, intelligently assessed and managed. The aim is not to eliminate all risks, but to foster a culture supportive of effective risk management by encouraging appropriate risk-taking to achieve our objectives. The Group's approach to risk is brought together in an overarching risk management policy. This policy, together with the risk management process for risk assessment and mitigation, have been implemented to focus risk management on strategic and business objectives, mitigation of the largest risks, and to comply with and support the ISO 27001 standard and accreditation. The policy sets out our risk appetite as well as roles and responsibilities.

As required by the policy, management applies the risk process to identify, assess/analyse, develop mitigation plan, implement risk management actions, re-evaluate and control and report significant risks within the business, and to report to the Board on how those risks are being managed. Risks are initially identified, assessed and described together with mitigation actions for each

business area in individual risk reports, these are reviewed and discussed with the relevant Executive Management team member followed by a continuous improvement plan. On a quarterly basis, the risks and mitigation plan progress are formally reviewed by a Central Risk Committee represented by senior management from across the business. These risks are assessed and consolidated in a systematic way to identify the Group's principal risks and the result is a Group risk report. This quarterly Group risk report is further discussed and reviewed by the Audit Committee and the Board, which has overall responsibility for the risk management framework. Whilst the focus is on the principal risks, the Central Risk Committee and business areas also identify and mitigate secondary risks at their meetings.

The management of risk is embedded in our everyday business activities and culture, with all our employees and contractors having an important role to play. The diligence applied by our workforce to consider risk is reflected in business cases which are submitted for approval by management and the Board. Ongoing projects have risks reported on a regular basis.



"Risk is not something that should be driven out of the business but rather something to be identified, intelligently assessed and managed."

Principal risks and uncertainties

The Group faces a number of risks and uncertainties that may adversely affect our business, operations, liquidity, financial position or future performance, not all of which are wholly within our control. Although many of the risks and uncertainties influencing our performance are macroeconomic and likely to affect the performance of businesses generally, others are particular to our operations in mobile satellite services. A summary of our principal risks are shown on the following pages. The impact of Brexit is not significant in terms of overall risk on the Company. We maintained our Brexit steering group over the course of the year in preparation for 31 December 2020 exit and this group continues to meet to ensure there remains a focus on ongoing Brexit decisions taken by the UK Government.

It is worth commenting on two risks which became events during 2020. The first is the impact of Covid-19 which was captured as an element of one of our principal risks; the second was a separate principal risk about a sharp reduction in airline traffic which occurred due to the pandemic.

Covid-19

Covid-19 presented a significant risk to the financial and operational performance of Inmarsat. The Board and Executive Management team responded robustly and quickly to the challenges created by the spread of the virus. A Covid-19 Risk Management Group was in place over the course of the year, and remains so, to provide an agile response

Risks and uncertainties may adversely affect:



Busines



Operations



Liquidity



Financial position



performance

to the risks arising due to Covid-19 globally. We established a specific Covid-19 risk team which regularly met three times per week to consider all impacts across the business such as the wellbeing of our employees and ability to work at home safely and the ability to maintain vessel terminal installations. This risk team reported to a specially created sub group of the Executive Management team to implement these actions for the business. These activities allowed us to maintain business continuity and provide sufficient financial liquidity to the organisation. Whilst the economic outlook remains uncertain, drawing on the information known to the business today, Management has evaluated the potential impact of a range of possible scenarios on future revenues, EBITDA and liquidity. Inmarsat has a robust business model and capital structure with strong positions in a diverse range of geographies and markets, supplying generally mission critical services to a wide range of customers. These characteristics meant that the Group produced solid results for the 2020 year bearing in mind the difficult global operating environment. The actions taken position the Group well for future growth.

Sharp reduction in air traffic

The risk of a sudden drop in aviation traffic became an event and crystallised due to the impact of Covid-19 and the sudden change in air travel. The response to the impact of Covid-19 has been managed through actions taken by the aviation business unit and as part of the Covid Defence Plan. There remains a risk covering 'sudden loss of air traffic' which is an existing but reassessed risk based on the current climate for air travel.

"Although many of the risks and uncertainties influencing our performance are macroeconomic and likely to affect the performance of businesses generally, others are particular to our operations in mobile satellite services."

Strategic report Financial statements Strategic report Financial statements Directors' report Directors' report

Dialy trans d (2020 vs 2010)

Risk management (continued)

Ctratagia prioritica

Strategic priorities					KISK LIEI	iu (2020 vs	2019)
1 Capture the maximum number of broadband platforms	2 Reposition L-band for new growth	3 Establish our digital platform and business	4 Create a high performance organisation	5 Transform our operating environment	↑ Increase	↓ Decrease	~ Unchanged

Risk Background and impact Mitigation Trend 1. Not enough This could mean we fail to keep up with We liaise closely with third parties across our network capacity the developing business needs of our new ecosystem to review requirements and then plan Link to strategy: and existing customers. our delivery against these. 1.2 We may not be able to meet capacity Business units provide pipeline assessments to Reason for change in needs for various reasons such as allow future capacity assessments to be performed. risk trend: Aviation regulatory requirements, network The capacity requirements are compared to the was the major driver or satellite issues, or technological current infrastructure and any predicted unmet of capacity in the difficulties which could impact our ability demand is used to specify future infrastructure needs. satellite roadman The launch of GX5, a new Ka-band broadband That plan changed to generate revenues. due to Covid-19 We may fail to optimally assess our satellite is providing additional capacity over Europe so the immediate market, technological changes, customer and the Middle East. Next generation Ka-band pressure on GX capacity is underway, with GX7, 8, 9 and two Arctic requirements and competitors' strategy, capacity has so we will not have enough capacity to payloads (GX10A/B) ordered. been reduced. The use of a Radio Resource Management Module in meet the demands. conjunction with the Global Resource Manager will support implementation of highly complex radio resource management algorithms that work in realtime to improve frequency reuse and efficiency in our L-band networks. 2. Competition We may fail to keep up with the We develop a broad portfolio of products and - technology developing business needs of our services to address customer requirements and existing and new customers. opportunities in several markets. This makes us disruption, new entrants and We may fail to optimally assess our more resilient to adverse developments. different market, technological changes, customer We have well-established relationships with business plans requirements and competitors' strategy, partners and signed significant strategic alliance Link to strategy: so we have not enough capacity to meet agreements. We work closely with our partners 123 the demands. to ensure our services, technology and capacity We may develop next generation can meet the demand from our existing and new broadband services that will not meet customers. We invest more in new satellites to these market opportunities. meet customer capacity demands. We adapt or these developments could have delays our product and services portfolio to address or cost overruns impacting on our market technological developments. We seek to identify new customers and to migrate existing customers position, revenue or return on investment. Competitors and new entrants may who would benefit from our new services. launch disruptive technology which We review the market for potential M&A impacts our business model. opportunities and strategic options with key partners.

We undertake regular customer satisfaction reviews to gauge feedback and assess how we can

respond to comments received.

Risk Background and Impact Mitigation Trend 3. Protectionism Growing protectionism including policy We continuously review and adapt our strategy affects our changes, sanctions and trade wars could in reaction to developing political or economic business situations. We assess and manage new risks from impact our business. These impacts operations could adversely affect our supply chain political decisions including protectionism that Link to strategy: and our ability to perform installations potentially could impact our business. as well as result in pressure to not sell to - Inmarsat Government operates with a proxy board 12345 a particular country. If we are prevented to allow it to manage its business in accordance from operating on a global basis, our with U.S. requirements and compete effectively revenue may be affected. for U.S. Government business. We work with local companies to understand how they can be ambassadors to support Inmarsat services in their country in the most effective way possible. - We look at opportunities for where we can support a 'made local 'product development opportunity which supports our business commitment to local market requirements. 4. Loss of an We rely on our distribution channel for We build strong relationships with all our partners external the major part of our revenue; they may not and provide them with excellent services to sell in customer or sell our services effectively or competitively their markets. We encourage sharing of information and developing ideas through direct meetings with supplier and may prefer selling our competitors' Link to strategy: services due to better terms and conditions. our partners and through our partner conferences. 123 Our financial exposure may increase if We monitor market and partner developments Reason for change in our partners fail to make payments for and adjust our strategy to mitigate negative risk trend: There has our services. developments as well as to explore new been an impact on We rely on a limited number of third party opportunities to increase our customer base. some of our suppliers and partners in the production We have simplified our standard contracts and customers and of our satellites, launch provider systems, pricing in order to make it easier to do business with suppliers due to the effects of Covid-19. terminals and products and we may have us. We promote fair play in our distribution channel limited control over availability, quality and will not promote customer churn. and delivery of these goods. Our Group Procurement team have implemented a A critical supplier and/or customer may Supplier Relationship Management and Contract fail financially, go bankrupt or one of their Performance approach to get closer to our systems may fail, which may be increased suppliers and hold them to account on their actions more due to the impact of Covid-19. and deliverables. We have an effective credit management process in place, assessing the credit risk of new and existing customers.

Strategic report Directors' report Financial statements Directors' report Financial statements

Risk management (continued)

Risk	Background and Impact	Mitigation	Trend	Risk	Background and Impact	Mitigation	Trend
5. Major - operational failure Link to strategy: 1235	 We face risks when our satellites are in orbit when control of them or our network may fail technically or be sabotaged. Elements of our ground network may fail or be damaged, which may affect our ability to provide services to our partners and customers. Our network may suffer a cyberattack that damages our service offering and reputation. If our service is interrupted, it may cause physical and financial damage with possible legal and financial consequences for our business. 	 We build in a high degree of redundancy in our satellites, constellations and ground network, providing a high level of protection against single points of failure. All customer-facing systems are monitored continuously by sophisticated systems and highly skilled staff who are equipped to respond to operational emergencies. We buy insurance to compensate for the financial loss in the event a satellite or ground network element is damaged or lost. We have disaster recovery plans for satellite and network operations which are regularly tested to ensure contingency plans work. We are focused on ensuring our systems operate with a high degree of cyber security protection. We keep our Business Continuity Plans (BCP) updated and relevant to reflect lessons learned from the impact of Covid-19. We use FMEA tools (Failure Modes Effects Analysis) to identify, prioritise and process risks. 		7. Geo-political, environmental risk, political uncertainty including Brexit impact Link to strategy: 12345	- Where there are large downturns in the world economy affecting world trade, isk, political this can impact our business and execution of our strategy. This risk may be seen if there is slowdown in one of the major economics of the world, another pandemic, terrorist attack or natural disaster which would mean for our revenues to slowdown or severe delays in implementation of our strategy. - We could fail to comply with applicable international legislation and reporting requirements. - Failed Brexit trade negotiations could have a negative impact on business in the EU and government sponsored programmes. - Where there are large downturns in the world trade, and resilient in reacting to economic downthand thaving a diversified operational portfolio strategilent. Having a diversified operational portfolio strategy our resiliency. - We continuously monitor, review and adapt strategy in reaction to developing political economic situations. We assess and managerisks such as changes in government, epide natural disasters that could impact our peound business. - Inmarsat's Brexit committee analyses the information of the UK Brexit including possible failed Brotade in trade negotiations and deploys strategies and managerisks such as changes in government, epide natural disasters that could impact our peound business. - Inmarsat's Brexit committee analyses the information of the UK Brexit including possible failed Brotade in trade negotiations and deploys strategies and business in the EU and government sponsored programmes. - We continuously monitor, review and adapt strategy in reaction to developing political economic situations. We assess and managerisks such as changes in government, epide natural disasters that could impact our peound business. - Inmarsat's Brexit committee analyses the information of the UK Brexit including possible failed Brotade in trade negotiations and deploys strategies and business in the EU and government sponsored programmes.	 We continuously monitor, review and adapt our strategy in reaction to developing political or economic situations. We assess and manage new risks such as changes in government, epidemics, natural disasters that could impact our people and business. Inmarsat's Brexit committee analyses the impact of the UK Brexit including possible failed Brexit trade negotiations and deploys strategies and mitigation plans to minimise possible impact. We gain support from Carbon Intelligence, a third party company, to address Climate Change risk. We build strong relationships with in-country partners to gain an understanding of working relationships to manage business uncertainty and to develop and grow revenue opportunities. 	~ s. rts w s,
6. Security risk Link to strategy: 12345	 We may suffer damage to satellites, networks, information/data, systems, processes and our services to customers as a result of malicious or flawed code, unauthorised access, service denial ransom/coercion, or security compromise. This could also have a consequential impact on reputation, business plans and operations, and future revenue from risk averse customers. Remote working on an unprecedented scale has increased the risk of system compromises and data loss. 	 We maintain industry-standard security measures and have increased our investment in state-of-theart cyber countermeasures and enhanced cyber security operations to improve detection and response to incidences. We achieved ISO 27001 Certification in 2018, List X status in 2019 and Cyber Essential Plus in 2020. An Independent security capabilities maturity assessment was performed which assessed our capabilities positively and we benefited from a set of recommendations for further enhancement. We maintain a continuous improvement programme, the progress of which is independently assessed and controls are put in place accordingly. We have Disaster Recovery and Business Continuity Plans In place which are regularly tested. We have a modern computer infrastructure that enhances protection of critical data and assets. We ensure that our processes are compliant with government legislation. 		8. Event leads to sharp reduction of air traffic. (This risk is looking at any new risks of a sharp reduction in air traffic, not commenting on the existing impact caused by Covid-19 which turned this risk into an event) Link to strategy:	The world has had a few events such as 9/11, SARS, Covid-19 and the Icelandic ash cloud. More events like this in the future could reduce air traffic volumes sharply, which could in turn impact our business. Our customers may ask us to cancel or halt ongoing contracts and it could be difficult to sign new contracts.	 The Proxy Company for Inmarsat Government allows the company to manage its business in accordance with U.S. requirements enabling it to compete for U.S. government business. The company's response to Covid-19 has demonstrated a high level of resilience and adaptability. We build a broad business portfolio and ensure the company is financially robust and resilient to any sudden sharp downturn in any one of our markets. The pricing / commercial model for a majority of our Aviation business is subscription based and therefore does not vary with usage providing our customers with confidence in our pricing model. 	~
				1			

Strategic report Directors' report Financial statements Strategic report Directors' report Financial statements

Risk management (continued)

Risk Background and Impact Mitigation Trend 9. Spectrum, We rely on radio spectrum, which has We consider new satellite bands for our operations ↑ historically been allocated without and focus actively on winning/increasing Ka orbital slots market share so it becomes the service of choice and market charge, to provide our services. We may access risk not be able to coordinate usage in the and it remains a priority for future use. Link to strategy: future and/or may be charged for the We proactively make ITU filings for orbital slots 12 spectrum which could affect our ability through several national administrations in order Reason for change to provide services. We may not be able to create opportunities to meet our short- and in risk trend: There to obtain adequate orbital slots or we long-term spectrum and orbital slot requirements. has been increased may miss deadlines to bring orbital We negotiate with other companies on orbital focus on managing slots into use. slots and the ability to achieve better spectrum our L-band spectrum and operating our EAN — Given the nature of the satellite business usage and allocation. We work closely with inservices. it is important to have access to all areas country partners to obtain market access and of the globe and provide coverage worldsecure licenses for our distribution channel as far wide. This requires licensing from multiple as possible making any licensing requirements national authorities. We may not be able straightforward where appropriate. We also to gain these licenses for various reasons, engage with and support regulators to ensure they which restricts our services being offered. understand our business model and rationale for obtaining and renewing our licenses. Our Radio Resource Management Module will work in conjunction with the Global Resource Manager, implementing highly complex radio resource management algorithms that work in real-time to improve frequency reuse and efficiency in our L-band networks. Where we can, we use existing sites to be efficient with infrastructure and resource requirements. 10. Currency Risk — Downturns in the economy of a country - We carefully manage and monitor our cash flows, Link to strategy: and/or world economy, armed conflicts budget and plans and are prepared to make 35 and trade restrictions could impact adjustments in case of large currency exchange currency exchange rates and our business rates. We are prepared to hedge large contracts and strategy. We have costs in various currencies including GBP, so a significant -- We contract with our customers and vendors change in GBP value could impact in USD wherever possible. our business. The Group's Treasury Policy is reviewed and agreed with the Board periodically.

11. Satellite launch failures and cost Link to strategy: 12	KISK	background and impact	Willigation	Hellu
adequately improve skills to maintain and grow our business, deliver our strategy: 12 3 4 5 Reason for change in isk trend: There has been an impact on employees due to implementing working from home, the Covid Defence Plan and Organisational Development Review. Development Review. Development Review. adequately improve skills to maintain and grow our business, deliver our strategy and complete programmes and projects. We may lose highly technical and specialist employees who have very specific skill sets that are vital to the business. We may lose knowledge with employees and consultants who leave the company. Brexit negotiations outcomes could impact EU citizens working in London and UK citizens in Europe. We may lose employee engagement and motivation. Our employees may suffer injury from terrorist attacks or natural disasters in our locations. The impact of Covid-19 and the organisational development programme outcomes may impact employee morale and retention. key employees, skills and skills gaps to manage human resources effectively and enable delivery of the Company's strategy. We invest in training and development for our employees and develop and implement recruitment strategies to ensure we have people with the skills the Company needs. Our employees and consultants who leave the company. Brexit negotiations outcomes and mitigations to minimise the possible impact on those people impacted by citizenship requirements. We provide flexibility through the transition to remote working for the majority of staff, core systems have proved resilient for staff to be able to work from home well. We continue to develop and enhance Crisis Management, Business Continuity Plans and Emergency response plans. We perform regular engagement surveys to provide open communication to our employees.	launch failures and cost Link to strategy:	satellites. There are only a few satellite launch companies and if they encounter problems, our launch risk may increase. We may find that the cost and cover for insuring our satellites is impacted	 cooperation between our space engineering team, satellite manufacturers and launch companies. We deploy an experienced team to collaborate and prepare for satellite launches. We buy insurance to compensate for the financial loss in the event of a satellite launch failure. We reduce the impact of a satellite launch failure 	~
to keep employees updated and engaged.	people and key skills Link to strategy: 12345 Reason for change in risk trend: There has been an impact on employees due to implementing working from home, the Covid Defence Plan and Organisational	adequately improve skills to maintain and grow our business, deliver our strategy and complete programmes and projects. We may lose highly technical and specialist employees who have very specific skill sets that are vital to the business. We may lose knowledge with employees and consultants who leave the company. Brexit negotiations outcomes could impact EU citizens working in London and UK citizens in Europe. We may lose employee engagement and motivation. Our employees may suffer injury from terrorist attacks or natural disasters in our locations. The impact of Covid-19 and the organisational development programme outcomes may impact employee morale	key employees, skills and skills gaps to manage human resources effectively and enable delivery of the Company's strategy. We invest in training and development for our employees and develop and implement recruitment strategies to ensure we have people with the skills the Company needs. Our employee value proposition focuses on career development, training and reward to ensure we have an engaged and motivated workforce. Inmarsat's Brexit committee deploys strategies and mitigations to minimise the possible impact on those people impacted by citizenship requirements. We provide flexibility through the transition to remote working for the majority of staff, core systems have proved resilient for staff to be able to work from home well. We continue to develop and enhance Crisis Management, Business Continuity Plans and Emergency response plans. We perform regular engagement surveys to provide open communication to our employees. There is a programme of transparent communication	↑

Mitigation

Trend

36 | Connect Bidco Ltd Annual Report 2020 | 37

Risk

Background and Impact

Directors' report

Financial statements

Strategic report

Risk management (continued)

Risk	Background and Impact	Mitigation	Trend
13. Financing & liquidity Link to strategy: 12 3 4 5	 We may fail to finance the business through operating cash flows, bank facilities and capital market instruments affected by failing to materially deliver our business plans and strategy, the closure of the capital markets, downturns in the economy of a country or of the world, inability to raise additional funding or funding becoming prohibitively expensive due to already high leverage in the business. We may be unable to access sufficient finance and liquidity which could result in restructuring and/or refinancing of the organisation. 	 The organisation continuously reviews and adapts its business focus in reaction to developing political or economic situations with discussions being held in the regular Board, Executive Management team and other senior leaders meetings. The annual strategic planning process includes development of budget and long-range plans for the business and ensures headroom vs the debt covenants and RCF is maintained throughout the 5 year planning period. Performance against the budget, financial covenants and RCF headroom is evaluated each month. The Treasury team and CFO maintain an ongoing dialogue with our relationship banks and quarterly calls with the investment community to ensure that internal and external expectations are aligned. Effective credit management processes are in place to assess the credit risk of new and existing customers. The organisation responded quickly and robustly to the Covid-19 pandemic and put in place comprehensive plans to ensure sufficient liquidity and headroom remained. Performance against the Covid Defence Plan was reviewed each month and discussed with the CFO and shareholder members in monthly review meetings. We prepared our 2021 budget and LRBP based on known Covid-19 impacts and third party forward planning information. 	New

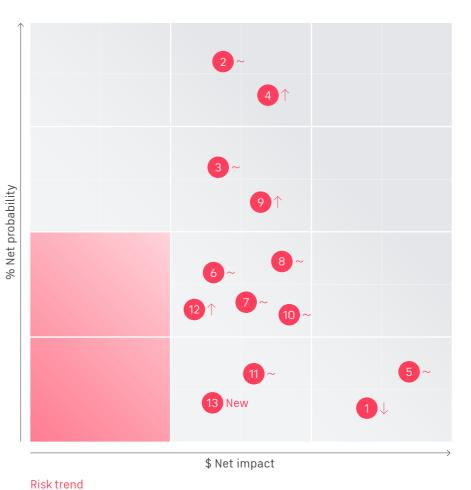
Net risk matrix Principal risks 2020 and change over 2019

Directors' report

Risks are assessed with overall net impact and probability. Net means the risk as it is today, with existing mitigation.

Risk summary

- 1 Not enough network capacity
- 2 Competition technology disruption, new entrants and different business plans
- 3 Protectionism affects our business operations
- 4 Loss of or failed customer or supplier
- 5 Major operational failure
- 6 Security risk
- 7 Geo-political risk, political uncertainty including Brexit impact
- 8 Event leads to sharp reduction of air traffic
- 9 Spectrum, orbital slots and market access risk
- 10 Currency risk
- 11 Satellite launch failure
- 12 Loss of people and key skills
- 13 Financing & liquidity



Decrease Unchanged Separates principal (larger) risks from other risks

As well as the principal risks that are described previously, we also consider other risks that are either secondary to the Principal risks described above or risks of a long-term nature. These risks include but are not limited to:

- Ethical and compliance risks.
- Failed delivery of internal programmes or projects.
- Large restrictions on terminal use because of physical, psychological or social reasons.
- Environmental damage.
- Risks from climate change.
- Cost saving measures by our customers could lead to reduction in sales pipeline.
- Patent infringement.



REPORTING IN ACCORDANCE WITH OUR CORPORATE GOVERNANCE POLICY

This index shows where our stakeholders can evaluate how we have applied our Corporate Governance Policy and where key content can be found in this report.

Purpose and Board leadership

The Board determines the long-term strategy of the Group. Our business model and our strategic framework embeds our vision, purpose, values and priorities to ensure stakeholder interests are met.

	Page no.
Business model	8
Our strategy	10
Engaging with our stakeholders: s172 statement	12
Key performance Indicators	18

Board composition

The Board comprises the Chairman, the CEO and nine Non-Executive Directors. The composition of the Board is determined by an investment agreement. It is considered to be in the best interests of the Group for the Executive Management team and shareholders to be represented at meetings.

	Page no.
Board committees	47
Board attendance	49
Board biographies	51

Director responsibilities

The Board receives regular reports on business, financial performance, employee and partner engagement as well as key business risks. The Board also receives updates on activities and decisions of its working groups and Committees.

	Page no.
How the Board operates	44
Role of the Board	44
Key roles and responsibilities	49

Opportunities and risks

The Board seeks out opportunity while managing risk.

The Central Risk Committee and the Executive Management team ensure risk are identified and managed appropriately.

Risk is reviewed regularly by the Audit Committee and Board.

	Page no.
Risk management	30
Principal risks	31

Stakeholder relationships and engagement

Our strategic priorities and values are how we deliver our vision. The table set out in our section 172 statement of page 12 to 15 sets out some of the engagement that takes place with key stakeholders.

	Page no.
Business model	8
Our strategy	10
ngaging with our stakeholders: s172 statement	12
Stakeholder statement	52

The Board considers that the Company has complied fully with its Corporate Governance Policy throughout the year.

GOVERNANCE AND LEADERSHIP

Corporate governance statement.

Connect Bidco Limited is a Guernsey incorporated entity with a registered establishment in England and Wales. As a Guernsey incorporated entity, we are not required to make a corporate governance statement however, we have chosen to do so in line with best practice and our Corporate Governance Policy.

The Board of Connect Bidco Limited is pleased to present its Corporate Governance Statement for the period to 31 December 2020. This statement includes a review of how corporate governance acts as the foundation for our corporate activity and is embedded in our business and the decisions we make. The Board is committed to the creation of long-term sustainable value for the benefit of our shareholders and wider stakeholders.

The Company is committed to the highest standards of governance and during the year adopted its own Corporate Governance Policy. Our Corporate Governance Policy is a combination of both the Wates Principles for Large Private Companies and our own existing governance frameworks which provides detailed governance principles reserved for the Board and its subsidiary boards. These matters are strictly reserved to ensure the Directors and subsidiary directors can demonstrate sound and competent execution of their statutory duties (including oversight of the management of relationships and engagement with stakeholders on their behalf) in accordance with applicable legislation.

How the Board operates

To ensure effective governance, the Board has structured its governance framework as noted on page 47. The Board has established Committees to assist it in exercising its authority. The permanent Committees of the Board are the Audit and Remuneration Committees. Each Committee has Terms of Reference under which authority is delegated by the Board.

The Company has composed a Board with a balance of skills, backgrounds, experience and knowledge required to compliment the promotion of the long-term success of the Company and to identify the impacts of the Board's decisions on their stakeholders, and where relevant, the likely consequences of those decisions in the long-term. Individual directors have sufficient capacity to make a valuable contribution that is aligned to the Company's activities (details of the skills and experience are set out on pages 50 and 51 of this Directors' Report).

The Directors are mindful of corporate governance and seek to demonstrate understanding of their accountability and statutory responsibilities. The current Board understands its primary duties under the Companies (Guernsey) Law 2008 and broader regulatory responsibilities, e.g., General Data Protection Regulations, Anti-Money Laundering, Corporate Criminal Offence. Group-wide governance policies are in place to support these primary duties and broader regulatory requirements.

Role of the Board

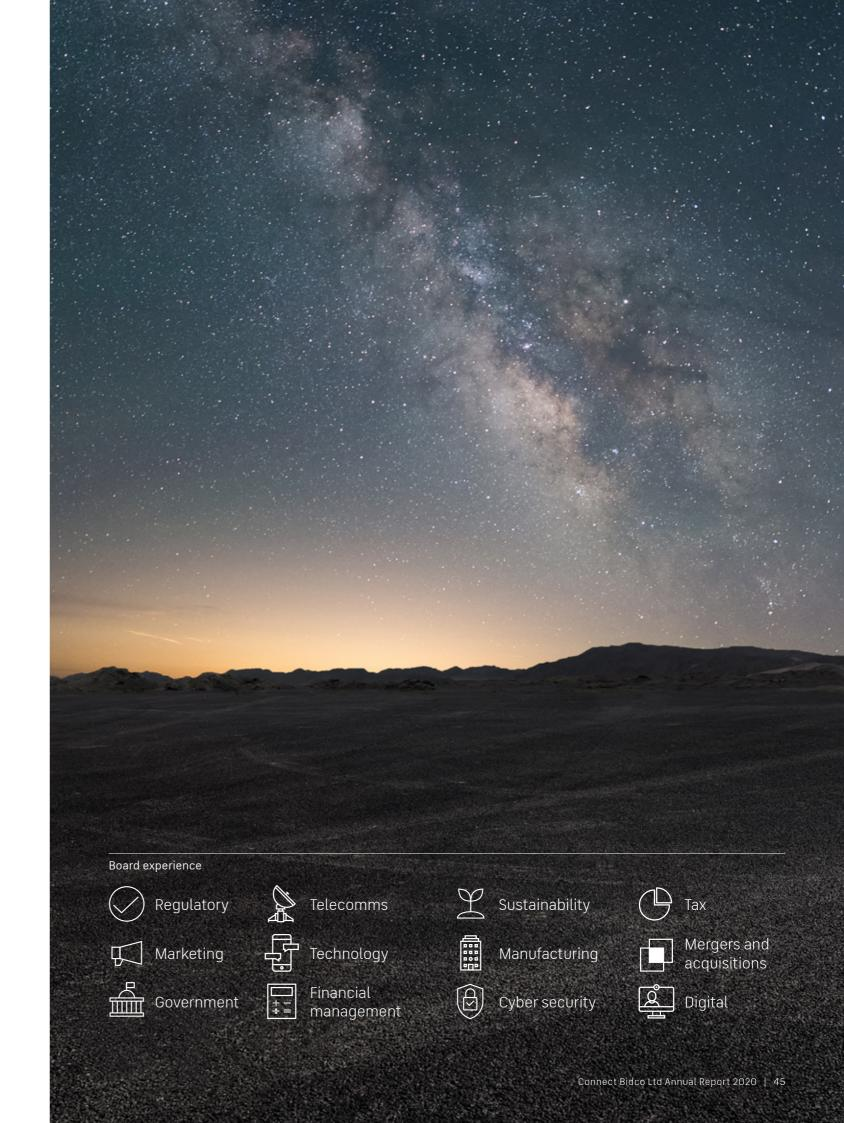
The Board is ultimately responsible for organising and directing the affairs of the Company in a manner most likely to promote the success of the Company for the benefit of its investors whilst complying with legal and regulatory frameworks. Our Board is responsible for the overall conduct of the Inmarsat Group's (the 'Group') business. It is the primary decision-making body for all material matters affecting the Group. It provides leadership and guidance and sets our strategic direction.

Our Board is ultimately accountable for:

- The long-term success of the Company, having regard for the interests of all stakeholders.
- Ensuring the effectiveness and reporting on our system of governance, including retaining oversight of its delegated responsibilities.
- The performance and proper conduct of the business and ensuring a positive culture is supported.

Responsibility for developing and implementing strategy within the Group's operations and for day-to-day management of the business is delegated to the Chief Executive Officer (CEO) who, as the head of the Executive Management team, cascades this responsibility through the Group. The CEO is empowered by the Board to handle all business activities up to a designated level of authorisation and to report to the Board for guidance, support and approval on other matters which require Board input. The members of the Executive Management team are listed on page 48 and their biographies can be found on our website at www.inmarsat.com/en/about/who-we-are/leadership-team-and-board.

The Board has responsibility for managing risk and although the Audit Committee has responsibility for the risk management process the Board does not delegate overall responsibility for the approval of the risk management policy to either the Audit Committee or management. There has been additional work undertaken in 2020 on risk processes and a review of the principal risks was undertaken with and by the Executive Management team to be implemented in 2021 for Audit Committee and Board reporting.



Directors' report

Financial statements

Strategic report

Directors' report

Governance and leadership (continued)

In accordance with the Corporate Governance Policy, principal decisions are delegated to the Executive Management team. In making its decisions, the Executive Management team is required to consider the outcome of any stakeholder impact assessment that has been undertaken to support it making any principal decision (details of the principal decisions made by the Board during the reporting period are set out on pages 52 and 53). The Executive Management team reports back to the Board as part of the wider risk management and internal controls of the Group, allowing the Board to demonstrate its oversight of the delegated responsibilities.

A formal schedule of matters specifically reserved for decision or consideration by the Board as a whole has been agreed by the Directors. This schedule covers areas such as:

- The Group's business strategy and long-term plans.
- Major capital projects.
- Significant capital structure changes.
- Investments.
- Acquisitions and divestments.

The Board has an annual rolling plan of items for discussion which is reviewed formally at Board meetings and adapted regularly to ensure all matters reserved for the Board, with other items as appropriate, are discussed. During 2020 and the Covid-19 pandemic, the Board continued its scheduled meetings albeit with a shorter agenda to cater for the Board Directors being in different time zones. Where urgent matters were required to be discussed, this was done by email and ad hoc meetings requisitioned as necessary. There is an established procedure for the review of the agenda between the Chairman, the Chief Executive and the Company Secretary in advance of each Board meeting. At each Board meeting there is a detailed report on current trading from the Chief Executive and Chief Financial Officer and detailed papers are provided on matters where the Board will be required to make a decision or give approval. Where appropriate, specific responsibilities are delegated to Board Committees or to committees convened for special purposes.

In 2020 we focused our attention on the following key areas:

Strategy review and development:

- Reviewed strategic objectives and updates on the operational performance for the Group's key business areas.
- Received reports on technology and innovation and related industry developments.
- Received detailed competitive assessments of traditional and disruptor technology companies.

Ensuring appropriate financial and operational management:

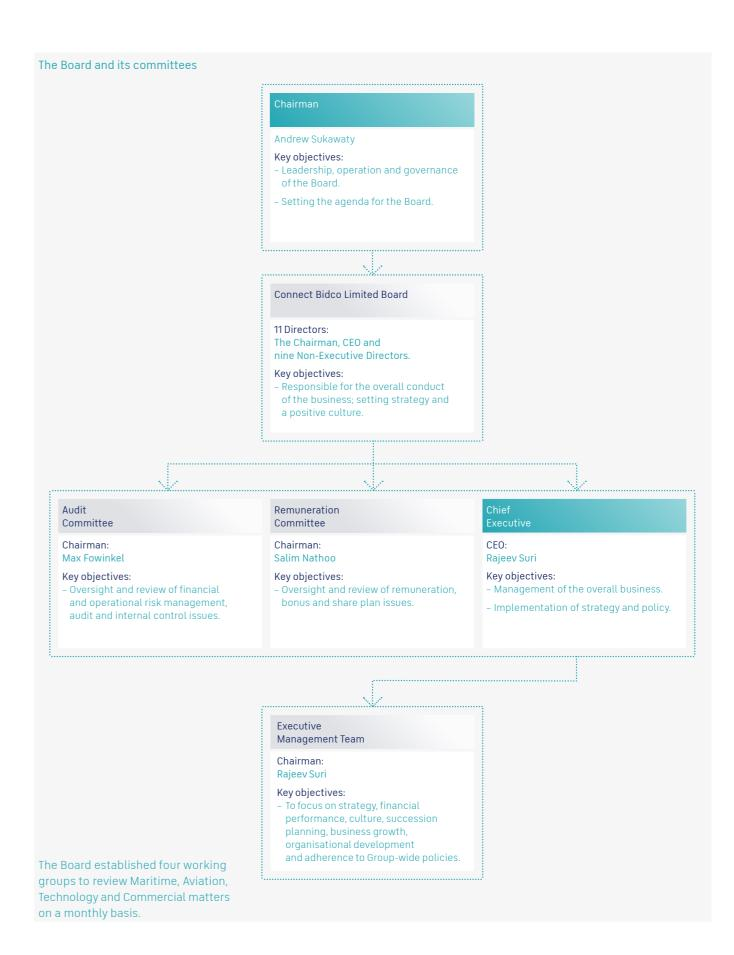
- Received and approved the 2020 annual budget, long range business plan for the period 2020-2024 and then approved the Covid Defence Plan covering 2020.
- Received and discussed reports from the CEO on the performance of the Group's operations.
- Received and discussed regular reports on the Group's financial performance.
- Discussed and approved the annual budget for 2021 and long range business plan for the period 2021 to 2025.
- Received regular updates from the Working Groups set up to review certain business activities.

Implementing governance and ethics and monitoring risk:

- Assessed the risks faced by the Group and received updates on internal controls.
- Reviewed regular reports on compliance matters (such as any anti-bribery and corruption) from the Company Secretary.
- Received reports from the Board Committee Chairmen.
- Reviewed the Directors' Conflicts of Interest procedures.
- Discussed the additional focus on s172 reporting and other outputs from the revised Corporate Governance Policy.

Workplace reviews:

- Received regular and detailed updates from the CEO and Chief People Officer on the Organisational Development Review (ODR) including reorganisation and restructuring activity taking place, and information on how our people would be engaged in the programme.
- Received a detailed update regarding new People policies being introduced in the Company including new ways of working and wellbeing initiatives.



Financial statements

Governance and leadership (continued)

Non-Executive Directors

The diverse experience and backgrounds of the Non-Executive Directors ensures that they can provide a strong debate and constructively challenge management both in relation to the development of strategy and review of the Group's operational and financial performance.

Change in CEO

On 26 February 2021, Rupert Pearce stepped down from his role as CEO and resigned as Director of Connect Bidco Limited and its subsidiaries and was replaced by Rajeev Suri effective 1 March 2021.

Executive Management team

The Chief Executive chairs the Executive Management team which meets on a monthly basis. During 2020 due to Covid-19, these meetings were shorter in time due to different time zones of the management team and therefore additional weekly and fortnightly meetings were set up to ensure the management team remained connected and operating effectively. As part of its remit, this team focuses on the Group's strategy, financial


reviews and long range business planning, the competitive landscape, strategic updates from all areas of the business, risk reviews, culture, learning and development and organisational development. The Executive Management team includes:

Rupert Pearce, CEO until 26 February 2021 Rajeev Suri, CEO effective 1 March 2021 Tony Bates, CFO Phil Balaam, President, Aviation Business Unit Mike Carter, President, Enterprise Business Unit Natasha Dillon, Chief Commercial and People Officer Peter Hadinger, Chief Technology Officer Alison Horrocks, Chief Corporate Affairs Officer and Company Secretary Todd McDonell, President, Global Government Business Unit Susan Miller, CEO Inmarsat Government Inc.

Jason Smith, Chief Operations Officer

Ronald Spithout, President, Maritime Business Unit

More information on the Executive Management team can be found on the Company website at www.inmarsat.com/about/ who-we-are/leadership-team-and-board.



Governance and conduct of Board meetings

Directors' report

Our Board meets as often as necessary to effectively conduct its business. During 2020, the Board met six times. Unscheduled supplementary meetings also took place as and when necessary, for example, calling an additional two meetings to discuss operational impacts of Covid-19 on the business. At each regular Board meeting, the Chief Executive Officer and Chief Financial Officer provide reports to the Board. The Board is regularly given exposure to the next layer of management at the Executive Management team level and often to their direct reports. This is helpful to the Board as it provides it with additional insight into internal talent and provides additional inputs when discussing management succession. In instances where a Director is unable to attend Board or Committee meetings, any comments which he may have arising out of the papers to be considered at the meeting are relayed in advance to the relevant Chairman or the Company Secretary who would then report to the Board or Committee.

Board meeting attendance

The attendance of the Directors at the Board meetings held in 2020 is shown in the table below.

Number of scheduled Board mee	tings held	
and meeting attendance in 2020) Meetings	Percentage attendance
Andrew Sukawaty (Chairman)	6/6	100%
Max Fowinkel	6/6	100%
Rtd General C. Robert Kehler	6/6	100%
Pascal Keutgens	5/6	83%
Ashvin Malkani	6/6	100%
Christoph Müeller	6/6	100%
Salim Nathoo	6/6	100%
René Obermann	6/6	100%
Rupert Pearce	6/6	100%
Andrew Sillitoe	5/6	83%

The Directors noted above are those who served on the Board during 2020.

Key roles and responsibilities

The Chairman

Andrew Sukawaty

The role of the Chairman is set out in writing and agreed by the Board. He is responsible for:

- Effective leadership, operation and governance of
- Setting the agenda, style and tone of Board discussions.
- Ensuring Directors receive accurate, timely and clear information.

The Chief Executive Officer

Raieev Suri

The role of the Chief Executive is set out in writing and agreed by the Board. He is responsible for:

- The development and implementation of the business strategy.
- The day-to-day management of Inmarsat's operations and its financial results.
- Recommending the strategic objectives for the Inmarsat Group, for debate, challenge and approval by the Board.
- Ensuring we meet the milestones for our key programmes with a priority to focus on our customers, target revenue growth and deliver enhanced returns to shareholders.
- Chairing the Executive Management team.
- Mr Suri is the Board sponsor for environmental and social governance, community investment, and other corporate social responsibility matters, as well as having overall responsibility for Health and Safety.

The Company Secretary

Alison Horrocks

The Company Secretary acts as Secretary to the Board and its Committees and in doing so she:

- Assists the Chairman in ensuring that all Directors have full and timely access to all relevant information.
- Assists the Chairman by organising induction and training programmes.

BOARD OF DIRECTORS

The right balance of skills.

CFO

Rajeev Suri

Rajeev was appointed as Inmarsat's

Background and relevant experience

Chief Executive Officer in March 2021. He joined Inmarsat from Nokia, where he was most recently President and Chief Executive Officer. From 2009 to 2014 Rajeev was Chief Executive Officer of Nokia Solutions and Networks. During his tenure as CEO, he transformed Nokia into a top two telecommunications infrastructure company, led the consolidation of the sector from ten to three major players, positioned Nokia as a leader in a world connected by 5G and shaped by increasing digitalisation and automation. Under his leadership, Nokia acquired the networks businesses of Siemens, Motorola, Alcatel-Lucent, including the famed Bell Labs, successfully expanded into enterprise vertical markets, created the world's leading standalone telecom software business, significantly grew the annual recurring revenue patent licensing business and engineered the return of the Nokia brand to mobile phones. Rajeev has lived and worked in the Middle East, Asia, Africa and Europe. He was a Commissioner of the United Nations Broadband Commission, Co-Chair of the digitalisation task force for the B20 and member of various digital and healthcare committees at the World Economic Forum. Rajeev was a member of the Chinese Premier's Global CEO Council from 2014 to 2020, a recipient of China's Marco Polo award; the highest honour awarded to an international business person from the Chinese government. Rajeev is an engineering graduate in Electronics and Communications and has been awarded an Honorary Doctorate by Manipal University.

Chairman

Andrew Sukawaty •

Background and relevant experience

Andy was the Chairman of Inmarsat plc at the time it was acquired in December 2019 and was previously its Executive Chairman and CEO. He is founding partner of Corten Advisers UK LLP, Chairman of Hg Capital USA, Independent Director of Hg Capital LLC and Non-Executive Director at RELX plc. Previously, Andy was the Senior Independent Director of Sky plc, Chairman of Ziggo N.V., Xyratex Technologies and Telenet and also Deputy Chairman of 02 plc. He has also previously served as an advisor to Apax Partners and Warburg Pincus and had previously been Chief Executive Officer and President of Sprint PCS, a NYSE listed global national wireless carrier and Chief Executive Officer of NTL Limited. Andy has previously held various management positions with U.S. West and AT&T and been a Non-Executive director on various listed companies. And holds a BBA and MBA from the Universities of Wisconsin and Minnesota respectively.

Non-Executive Director

Christoph Müeller

Background and relevant experience

Christoph has over 25 years' experience in the aviation, logistic and tourism industry. He was the Chief Digital and Innovation Officer of Emirates Group and former Chief Executive Officer of Sabena, Hapag-Lloyd, Malaysia Airlines and Aer Lingus where he repositioned the loss making company as a service airline to compete with low budget alternatives. He is Chairman elect and Chief Executive Officer of Swissport and a Non-Executive Director of Westjet in Canada.

Non-Executive Director

Max Fowinkel ■

Background and relevant experience

Max joined Warburg Pincus in 2007 and is a Partner and Managing Director. He is a Director of Community Fibre, 1&1 Ionos, Infoniga and MAX (fka Leumi Card). He is or has been involved in the firm's investments in Inmarsat. McMakler, inexio, IPAN, Network International, Accelya, easycash, MACH, Evenex, Blue Yonder and United Internet. Prior to joining the firm, he worked at McKinsey & Company. Max holds a degree in Mechanical Engineering and Business Administration from Technische Universität Berlin and an MBA from Harvard Business School.

Non-Executive Director

General C Robert Kehler (Rtd) •

Background and relevant experience

General Kehler served on the Inmarsat plc Board for 6 years as a Non-Executive Director until the company was acquired in December 2019. General Kehler retired from the U.S. Air Force at the end of 2013 with over 38 years' service. Over his career, he served in a variety of important operational and staff assignments, and successfully led large organisations with global responsibilities. In his final two major command assignments he oversaw a global network of satellite command and control, communications, missile warning and launch facilities, and was directly responsible to the Secretary of Defense and President for the plans and operations of all U.S. forces conducting strategic deterrence, space, and cyberspace operations. General Kehler is a Non-Executive director of MAXAR Technologies and Monocle Acquisition Corporation and until January 2021 was a Trustee of the Mitre Corporation.

Non-Executive Director

Eric Hargrave

Background and relevant experience

Directors' report

Eric joined Ontario Teachers' in 2009 and has two decades of principal investing, investment banking and accounting experience. He is responsible for origination, execution, and management of direct investments in the technology. media and telecom sectors across Europe. Prior to joining Ontario Teachers', Eric worked in investment banking at RBC Capital Markets, as well as the M&A advisory group at Ernst & Young. Earlier in his career, Eric also worked as a financial auditor at both Ernst & Young and BDO Dunwoody.

Non-Executive Director

Pascal Keutgens ••

Background and relevant experience

Pascal focuses on the healthcare and consumer sectors for ('CPP'). He is also responsible for investments in France and the Benelux for the CPP. Prior to joining CPP Investments, Pascal was a Partner at Bregal Freshstream, where he was responsible for their Private Equity activities in France and the Benelux. Previously Pascal was a Partner at Doughty Hanson, where he spent 13 years focusing on mid-market buyouts across Europe. Pascal trained as an accountant at PWC.

Non-Executive Director

Ashvin Malkani

Background and relevant experience

Ashvin joined Ontario Teachers' in 2002 and has 20 years of private serves on the board of directors of 24-7 Intouch, Camelot Lottery Solutions, Compass Datacenters, Inmarsat and Premier Lotteries Ireland. Prior to joining Ontario Teachers', Ashvin was an Analyst at TD Capital, the private equity arm of TD Bank Financial Group.

Non-Executive Director

Salim Nathoo

Background and relevant experience

Salim is a Partner in the Tech & Telco team of Apax Partners and is based in London. Salim is also a member of the Investment Committees for the Apax Buyout Funds, Apax Digital Fund and Apax Global Alpha. Salim joined Apax Partners in 1999 specialising in the Tech & Telecom space. He has both led and participated in a number of key deals including ThoughtWorks, Candela, EVRY, GlobalLogic, iGATE, Orange Switzerland, Sophos, SMART Technologies, Weather Investments, Tim Hellas, Promethean and Mobifon. Prior to joining Apax Partners, Salim was an Engagement Manager with McKinsey & Company where he specialised in advising clients in the telecom sector.

Non-Executive Director

Background and relevant experience

René joined Warburg Pincus, a leading

Managing Director in 2015. Subsequent

Pincus, he assumed roles as Chairman

of the Board at 1&1 IONOS and was a

Supervisory Board Member at inexio.

René joined the Board of Directors of

Airbus in 2018 and in April 2020 was

appointed its Chairman. René worked

as CEO of Ziggo in The Netherlands in

LibertyGlobal's UPC. Prior to Ziggo, René

worked at Deutsche Telekom Group (DT)

from 1998 until 2013. After running DT's

mobile division (T-Mobile International),

he was appointed as CEO of Deutsche

Telekom in November 2006, where he

remained until the end of 2013. René's

career began at BMW in Munich, then

he founded his own business in 1986:

ABC Telekom, a company distributing

providing technical services. After the acquisition of ABC Telekom by

telecommunication equipment and

Hutchison Whampoa in 1991, René became Managing Partner of the resulting company: Hutchison Mobilfunk. Between 1993 and 1998, he was CEO of that company.

2014 until the merger with

private equity firm, as a Partner and

to investments made by Warburg

René Obermann

Company Secretary Alison Horrocks

of sectors.

Background and relevant experience

Non-Executive Director

Background and relevant experience

a Partner in the Tech & Telco team.

Andrew is also a member of the Apax

He has been based in London since

has been on the technology &

deals, including the Inmarsat

has been involved in a number of

acquisition in 2003, Intelsat, King,

joining Apax Partners, Andrew was

clients on acquisitions in a number

joining the firm in 1998 and his focus

telecommunications sectors. Andrew

Orange, TDC, TIVIT and Unilabs. Prior to

a consultant at LEK where he advised

Executive and Investment Committees.

Andrew is co-CEO of Apax Partners and

Andrew Sillitoe

Alison is Chief Corporate Affairs Officer and is responsible for Group wide risk management, compliance and corporate governance. She acts as Company Secretary to the Board and its Committees. She is a member of the Executive Management team and Chairman of the Trustee Company for the Inmarsat UK pension plans. Alison manages the legal, regulatory, corporate marketing and communication teams, as well as our regional teams covering India, China and Russia. Previously Alison was Group Company Secretary of International Public Relations plc, a worldwide public relations company, for 11 years prior to joining Inmarsat.

equity investing experience. He currently

Audit Committee

- Chairman
- Member

Remuneration Committee

- Chairman
- Member

ENGAGING WITH OUR STAKEHOLDERS: STAKEHOLDER STATEMENT

Financial statements

The Directors understand their responsibility to promote the success of the business.

Effective engagement with stakeholders at Board level and throughout the business is essential to enable us to meet our strategic purpose and our business objectives. The Board is aware that actions and decisions taken by the Company can impact our stakeholders and the communities in which we operate.

The Chairman and Company Secretary provide support and guidance at Board meetings to ensure sufficient consideration is given in Board discussions to the impact of Board decisions on stakeholder groups and these are documented where appropriate. The relevance of each stakeholder group may

change depending on the issue under discussion, so the Board seeks to understand the needs and priorities of the relevant stakeholders throughout the decision process.

The Board has undertaken a review of its key stakeholders. On pages 12 to 15 of our Strategic Report, we set out our principal stakeholders and how we engage with them. The Board engages directly with our investors and employees and through the CEO who is a Board Director, with customers, suppliers or local communities. The detailed engagement is carried out by our CEO, the Executive Management team, as well as our commercial and functional business teams.

2020 ESG REPORT Our 2020 Environmental, Social and Governance (ESG) Report is available on our inmarsat.com website and contains additional information on our non financial risk management. Taking account of our responsibilities socially and environmentally is important in the way we operate and interact with all our stakeholders. This way of working creates value for all our stakeholders. 52 | Connect Bidco Ltd Annual Report 2020

Principal decisions

We consider our 'principal decisions' as decisions and discussions, which are material or strategic to the Group and those that are significant to any of our stakeholder groups.

The following are examples of how the Board considered the interests of its key stakeholders when making decisions:

Case study

Culture

The Board has ultimate oversight of the development of the people and culture programme to contribute to a sustainable business and ensure this is delegated to the CEO and his management team to deliver throughout the Company. During 2020 the focus due to the impact of Covid-19 has been on the physical, mental and financial wellbeing of employees to boost resilience, prevent burnout and maintain 'business as usual' as far as possible, albeit in a new homeworking environment. The Board is supportive of new flexible working patterns, the implementation of options designed to tackle meeting and email overload and the use of social and collaborative platforms designed to create space for employees to think and work differently. The Board is supportive of opportunities for employees to give back to the community and support STEM initiatives. We also created virtual work experience opportunities for our employees' children. By fostering an environment where employees are supported, this allows them to have a balance in their work/personal lives. This has meant our engaged workforce has continued to move the business forward and operate efficiently which has benefitted all our stakeholder groups.

Case study

Covid-19 budget

The Board was actively involved in discussing the proposals brought forward from management to take actions in its 2020 budget for the impact of Covid-19. The Board had to take into account a number of stakeholder factors in approving a new 2020 financial plan called the Covid Defence Plan.

As part of this, the Board made a decision to terminate an identified capital expenditure programme. In arriving at the decision, the Board had to balance on the one hand the commitments made to suppliers whilst on the other hand, the commitments made to partners about the ability to support future capabilities. In arriving at the decision the Board concluded terminating the programme aligned with the Group's strategic plan to 'survive' and did not jeopardise existing relationships with partners. The Board also reviewed cost saving measures and where a reduction in headcount should be made. The Board approved a targeted reduction in headcount and the closure of offices in certain locations and reflect the changed economic situation, particularly in our Aviation business. The Board considered the targeted headcount reduction would support the ongoing viability of the business for the benefit of our overall employee group, our investors and our partners as a whole.

Case study

Implementation of employee share plans

The Board approved the implementation of a new all employee participation share plan under which all employees receive participation units on a given date in each year they are employed. On an 'exit event of the existing investors' each participation unit is converted into a one-off cash bonus based on the increase in value delivered to the Company's investors. Alongside the all employee participation plan the Board also approved an additional incentive plan for Senior Leaders.

The Board considered the ability of the Group to attract and retain talent needed for the future. The Board also considered the incentives necessary to encourage behaviours from employees in delivery of the business strategy. The Board concluded that the opportunity for employees to participate in the future success of the Group would align the interests, culture and values of employees with investor stakeholders and deliver overall improved value to our partners, customers and suppliers.

Directors' report

Financial statements

Strategic report

REPORT OF THE DIRECTORS

For the year ended 31 December 2020.

The Directors submit their report and the audited financial statements for Connect Bidco Limited (the 'Company' or together with its subsidiaries, the 'Group') for the year ended 31 December 2020.

2020 performance and response to Covid-19

The Covid-19 pandemic materially disrupted the Group's performance in 2020, with revenues more than \$100m lower than in 2019 (excluding Ligado and Rignet), reflecting stress in Aviation but good performance in the rest of the business. Robust, fast action coupled with lower hardware revenues resulted in substantially lower costs and capex for 2020, with the business generating \$91.5m of net cashflows despite Covid-19 and without the overall strategic direction of the Group being compromised. We expect that the Group's strong market positions, diverse customer base, focus on mission critical services and tight management will continue to support the Group through this difficult period, enabling the business to thrive as the global economy recovers.

During 2020, an amendment to the Cooperation Agreement was signed with Ligado under which Ligado paid \$700m to Inmarsat in October 2020. The Group has recognised \$33.3m of revenue from Ligado and will not begin revenue recognition of the \$700m receipt until the earlier of January 2023 or the receipt of further payments from Ligado.

In response to Covid-19, material actions were taken during 2020, and further actions will be taken as necessary in order to maintain business continuity and provide sufficient liquidity to the organisation. Whilst the impact of Covid-19 on the Group remains a near term uncertainty, Management and the Board remain confident in the strategy and the long term future of the Group.

Responsibility statement

The Responsibility Statement made by the Board regarding the preparation of the financial statements is set out on page 61.

Business review, strategic report and future developments

A description of the Company's business model, strategy, and factors likely to affect the Group's future developments are incorporated into this Report by reference. They are set out in the Strategic Report on pages 6 to 39.

Post-balance sheet events

Details of the post-balance sheet events are given in note 35 of the financial statements.

Change in accounting policies

During 2020, the Group adopted IFRS 9: Financial Instruments for its hedge accounting activities. This is accounted for prospectively and its impact is detailed within note 31. No other changes to the Group's accounting policies has occurring during the current period.

Results and dividends

A 2020 financial review is provided in the Strategic Report, along with the results for the year being shown in the Consolidated Income Statement on page 66.

No dividends were declared during the year.

A full list of the individuals who were Directors of the Company during the financial year ended 31 December 2020 is set out on page 49.

Indemnities and insurance

Directors' and Officers' insurance cover has been established for all Directors and Officers to provide cover against their reasonable actions on behalf of the Company. In accordance with our Articles of Association and to the extent permitted by the laws of England and Wales, Directors, the Company Secretary and certain employees who serve as directors of subsidiaries at the Group's request have been granted indemnities from the Company in respect of liabilities incurred as a result of their office. Neither our indemnity nor the insurance provides cover in the event that a Director is proven to have acted dishonestly or fraudulently. No amount has been paid under any of these indemnities during the year.

Conflicts of interest

The Company has in place procedures for managing conflicts of interest and is aware of any potential conflict through an annual review of the other commitments of its Directors. We are satisfied these commitments do not conflict with their duties as Directors of Inmarsat. During the year, where there were agenda items being raised for discussion which could have the perception of a conflict of interest for the individual Director, these were discussed at the relevant Board meeting and agreed that the Director would recused himself from the

discussion to avoid any such perception of a conflict. The Company's Articles of Association contain provisions to allow the Directors to authorise potential conflicts of interest so that a Director is not in breach of his/her duty under company law. As noted above and as happens in practice, should a Director become aware that they have an interest, directly or indirectly, in an existing or proposed transaction with the Company, they are required to notify this to the Chairman and Company Secretary. Directors have a continuing duty to notify any changes to their conflicts of interest and to their external Board commitments to the Chairman and Company Secretary and any changes are noted in the conflicts register.

Directors' report

Branches

Going concern

Despite the uncertain economic outlook related to Covid-19, the Directors continue to believe that the Group has a robust business model and good medium to long-term growth prospects.

The Group responded robustly and guickly to the challenges created by the spread of the virus and the impact in 2020 was mainly concentrated in Aviation, as the pandemic significantly reduced global air traffic and installation activity. Other business units were less affected, reflecting the benefit of our diversified business model and B2B and B2G mission critical supplier status. Material actions have been and will be taken as appropriate to maintain business continuity and provide sufficient liquidity to the organisation.

As at 31 December 2020, the Group has \$1,638m of liquid resources (Cash: \$938m, undrawn RCF: \$700m) and an expectation that the Group will generate positive free cash flow and reduce leverage over the medium to long term.

Whilst the economic outlook remains very uncertain due to the Covid-19 pandemic, the Directors have a reasonable expectation that the Group shall continue to operate as a going concern for the foreseeable future. Consequently. Connect Bidco Limited continues to adopt the going concern basis in preparing the 2020 consolidated financial statements.

ESG assessment

Inmarsat has always understood the importance of wider corporate responsibility and ensuring we act in an ethical manner, taking account of our responsibilities – socially and environmentally. We have refreshed our view of our nonfinancial risks through conducting an ESG assessment. We also continue to disclose our Corporate Social Responsibility (CSR) activities in accordance with the Global Reporting Initiative (GRI). We have produced a standalone GRI Report which includes the results of our 2020 ESG assessment and how we have continued to create value and monitor progress against each of our material topics. Our GRI Report can be found on our Inmarsat.com website.

The Group has activities operated through many jurisdictions. "Despite the uncertain economic outlook related to Covid-19, the Directors continue to believe that the Group has a robust business model and good medium to long-term growth prospects."

Report of the Directors (continued)

Our people

2020 has been a challenging year for all organisations and Inmarsat is no exception. Our people agenda has been dominated by the Covid-19 global pandemic and responding to it. Culture and values are truly tested in times of crisis and Inmarsat's culture and values have led our response to the pandemic. Alongside setting out a clear framework and approach that prioritised keeping our people safe and protecting our key services for our customers, we have also taken advantage of the pandemic to continue to progress our high performance culture agenda which forms a key element of our company strategy.

Covid-19 response

Our first priority for 2020 was to protect our people and support them to keep safe and provide strong leadership through the crisis. A central Covid-19 risk management team has been guiding our response and supporting our people to adapt to the crisis and challenges it raised. This included the swift move to a fully remote working model for all but our critical key workers, to supporting our employees as they navigated and adapted to additional home schooling and caring responsibilities that global lockdowns have driven. We have adapted our workspaces across our offices to incorporate appropriate government guidance and practices to keep our employees safe and offered tools, best practice, management support and advice to those working remotely.

Employee wellbeing followed the initial response as a key priority for the remainder of 2020, and we have focused on delivering a comprehensive package of support and information to colleagues throughout the year across the three pillars of our wellbeing strategy - mental, physical and financial health. Activity has included continued access to our global employee assistance programme, creation of bespoke online learning and virtual wellbeing activities, additional financial support for home office equipment, a wellbeing hub and a regular newsletter.

In many locations, such as the UK and U.S., we operate flexible benefits plans which allow employees to select the benefits which meet their personal or family circumstances. We have a comprehensive programme to support employee wellbeing (physical, mental, and financial). Our global employee assistance programme operates 24/7 to provide employees with critical support around mental and emotional wellbeing. We also encourage employee financial wellbeing through access to financial education and advice.

Communications have also been fundamental to our response, keeping our people informed and engaged. These updates reinforce government guidance on keeping safe and well, to accessing wellbeing support, to understanding the impact on our business. Listening has been critical, and throughout the year we have worked with our global employee representative bodies to seek feedback on our activities and adjust and amend support as required.

Adapting our people agenda to our new environment

Alongside dealing with the crisis response we have also had to adapt execution and delivery of our regular people activities. We have reviewed our core Learning and Development offering, much of which was delivered face to face, and swiftly moved to adapt to a virtual offering. Our Corporate induction, including High Performance Culture familiarisation which is central in educating our new employees on our culture and values, have become a global virtual offering and we have received positive feedback from those who have joined during office lockdowns on how this still supports them feeling connected to colleagues and the business. Similarly our bespoke Senior Leadership Team (SLT) Development programme has been adapted to be delivered as a virtual monthly SLT Thought Leadership series.

As a market leading technology company, we take our role in nurturing STEM in the next generation very seriously, and have a comprehensive early years outreach programme. This too, has been refreshed for our current environment and going forwards our educational engagement will be delivered virtually, enabling us to expand reach and participation globally.

"Our first priority for 2020 has been to protect our people and keep them safe and lead them through the crisis. A central Covid-19 risk management team has been guiding our response and supporting our people to adapt to the crisis and challenges it raised."

Unique opportunity to accelerate culture

Whilst there have been challenges, 2020 has also brought opportunities for us to accelerate our employee value proposition.

Directors' report

Diversity & Inclusion (D&I)

Inmarsat embraces diversity and prides itself on its Diversity and Inclusion strategy, creating opportunities for all and making Inmarsat a place where everyone can bring their whole self to work. This year has seen us accelerate our D&I work with the creation of a BAME Employee network, sponsored by our CEO, that will help us drive initiatives to increase representation. This new network complements our Women's, LGBT+ and Veteran's networks that already exist across the organisation. Additional information on D&I is available in our 2020 ESG report.

Flexible working

2020 has also accelerated our move to further employees' work life balance and support a more flexible working environment. Creating an environment where our people can thrive and balance their work and lives, has always been important to us - this year's swift move to full remote working has brought invaluable experience and learnings to help shape our flexible working policy. We have developed a more structured 'ways of working' proposal, which we will launch early in 2021.

Gender Pay Gap

Inmarsat's Gender Pay Gap report is available on our Inmarsat. com website and also in our 2020 ESG Report.

Health and safety

The Group is committed to maintaining high standards of wellbeing, health and safety for its employees, customers, visitors, contractors and anyone affected by its business activities. During 2020, we continued to work closely with our subsidiary companies to harmonise health and safety best practice. Rajeev Suri, our CEO, is the Director designated for health and safety matters at Board level. We have employees whose objectives are to ensure health and safety is managed across the Company.

We promote wellbeing through a wide variety of programmes and we know that good mental and physical health contributes to better decision making, greater productivity and higher levels of employee satisfaction. There has been significant focus on health and safety across the Group during the Covid-19 period including advice and support to staff on completing their own basic display screen equipment assessments at home.

Our goal is to encourage strong leadership in championing the importance of a common-sense approach to health and safety in the workplace. We recognise the need to provide a safe working environment for our employees, contractors and any visitors, especially so when there is a return to the office after Covid-19.

Environmental performance and strategy

We recognise the impact that our products and services may have on climate change and are working to review how we can reduce our environmental impacts and our carbon footprint. As an example across the broader satellite industry, satellite launch companies are reviewing how they become more accountable for carbon generation through innovative new satellite launch techniques. We will work together with our industry partners, including our launch providers to see how we can improve techniques for our future launches and reduce the footprint of our products.

Our environmental impacts include the use of natural resources, the consumption of energy and water, the production of a variety of waste, as well as staff and visitor travel. We have provided further details of our objectives for how we manage our environmental activities in our 2020 ESG Report which can be found on our website. The following information summarises our emissions performance over the year. This year we have expanded our reporting boundary to cover the relevant Scope 3 categories as per the Greenhouse Gas Protocol. During 2021, we aim to calculate and submit our science-based target covering our Scope 1, 2 and 3 aligned to a 1.5° temperature scenario.

Our goals



Improving health & safety



Promote wellbeing



Encourage strong leadership

Financial statements

Strategic report

the emissions related to homeworking which is included within

the employee commuting category as best practice. Despite

the Covid-19 impact on our business, we still saw a high level

of product sales. The emissions related to our products such

as logistics, product energy use and disposal of products has

therefore remained relatively consistent with prior years.

Report of the Directors (continued)

Greenhouse gas (GHG) emissions

This section has been prepared in accordance with our regulatory obligation to report GHG emissions pursuant to The Companies (Directors' Report) and Limited Liability Partnerships (Energy and Carbon Report) Regulations 2018 which implement the UK Government's policy on Streamlined Energy and Carbon Reporting.

The table below shows our greenhouse gas emissions for the years ended 31 December 2018 to 2020. Our emissions have been independently verified to the ISO 14064-3 standard to ensure continuous improvement of our GHG reporting. This verification statement can be found on our website and within our 2020 ESG Report.

Methodology

We quantify and report our organisational GHG emissions according to the Greenhouse Gas Protocol. Consumption data has been collated by our sustainability consultant, Carbon Intelligence, and has been converted into CO2 equivalents using the UK Government 2020 Conversion Factors for Company Reporting and the International Energy Agency international electricity conversion factors in order to calculate emissions from corresponding activity data.

This report has been prepared in accordance with the GHG Protocol's Scope 2 Guidance; we have therefore reported both a location-based and market-based Scope 2 emissions figure. The Scope 2 market-based figure reflects emissions from electricity purchasing decisions that Inmarsat has made. When quantifying emissions using the market-based approach we have used a supplier specific emissions factor where possible. If these factors were unavailable, a residual mix emissions factor was then used, and as a final alternative the location-based grid emissions factor was used.

Performance

We operate in 38 locations with a combined workforce of approximately 1,900 staff. In 2019 we updated our carbon targets to ensure they are aligned with the latest climate science and in line with the UK's commitment under the UN Paris Agreement, thereby contributing to the global effort to prevent the worst consequences of climate change. As part of our journey towards setting our science-based target, in 2019, we set and internally approved a Scope 1 and 2 reduction target of 29% in Scope 1 and 2 emissions by 2025 relative to our 2018 baseline.

Further to this we are working to set a science-based target covering our Scope 3 emissions in 2021 and to submit these for validation by the Science-based Target Initiative. As a key step towards setting a Scope 3 target, last year we undertook a Scope 3 scoping and footprint exercise to understand our emissions hotspots within our value chain. We are pleased to be able to share the results of this work and for the first time report on our full Scope 1, 2 and 3 emissions in line with the Greenhouse Gas Protocol.

In line with our current targets, we have decreased our Scope 1 and 2 emissions by 31% since 2018 (using the market-based Scope 2 accountancy method). Our emissions intensity has decreased by 14% from 5.1 (2019) to 4.4 (2020) tC02e/FTE (using the market-based Scope 2 accounting approach). We have naturally seen a decline in our energy consumption due to our office shutdowns during the Covid-19 pandemic. Similarly, we had a 25% decrease in our Scope 3 emissions from 2019. This was largely due to the effects of the pandemic on our business and on business travel. We also saw a reduction in our employee commuting given the majority of our workers were working from home for the majority of 2020. We have calculated

The table opposite shows our total emissions and our emissions as a metric for the year ended 31 December 2020 using the two different Scope 2 accounting methodologies.

Reporting boundaries and limitations

Greenhouse gas emissions (tCO₂e)

Scope 2 (location-based)¹

Scope 11

As part of the Scope 3 scoping exercise, we visited our organisational boundary and assessed its completeness and accuracy. We consolidate our organisational boundary according to the operational control approach and have adopted a materiality threshold of 5% for GHG reporting purposes. As a result, we have chosen to include our Land Earth Stations within our Scope 1 and 2 boundary. Our Land Earth Stations, whilst many are operated by a third party, meet the criteria under the GHG Protocol of operational control and therefore we have chosen to include them within our 2020 reporting for completeness and transparency. Our methodology of emissions from locations with fewer than 15 staff on-site remains the same as these are still reasonably

estimated as immaterial and are thus excluded from our GHG disclosure. Emissions for all significant sites have been included in our calculations. GHG sources that constitute our operational boundary for the 2020 reporting period are:

- Scope 1: Natural gas combustion within boilers, gas oil combustion within generators, road fuel combustion within owned and leased vehicles, and fugitive refrigerants from air-conditioning equipment.
- Scope 2: Purchased electricity consumption for our own use.
- Scope 3: Purchased goods & services, capital goods, fuel and energy related activities (FERA), upstream transportation & distribution, waste, business travel, employee commuting, upstream leased assets (related to launch vehicles), use of sold goods and end of life emissions. A further description of each of these categories can be found in our 2020 ESG Report available on our inmarsat.com website.

868

11,381

223,784

236,033

297,161

311,449

232,104 306,642

364,617

379,532

376,692

2019

1528

12,759

862

14.053

 In some cases, where data is missing, values have been estimated using either extrapolation of available data or data from the previous year as a proxy.

7,953 Scope 2 (market-based)1 Electricity, heat, steam and cooling purchased for our own use 7,452 11,213 Total Scope 1 and 2 emissions (location-based) 12,249 14,288 14,915 Total Scope 1 and 2 emissions (market-based) 8,320 12,075 9,481 6.9 7.6 Emissions intensity tCO2e per full-time equivalent ('FTE') employee (location-based) 6.1 Emissions intensity tCO2e per full-time equivalent ('FTE') employee (market-based) 5.1 6.1 4.4 Scope 3 Purchased goods and services 210,774 265,220 331,410 Capital Goods 5,694 13,561 12.133 Fuel-and-energy-related activities¹ 2.623 2.996 2.246 Upstream Transportation and Distribution 1,670 2,038 2.358 15.344 Business travel 1.790 10,660 78 13 Waste 16 27 21 19 Employee Commuting (incl. homeworking) 997 1536 1533 Upstream Leased Asset 930 Use of sold goods 191 117 118 End of Life treatment of products 3 5 6

Combustion of fuel and operation of facilities (Scope 1)

Electricity, heat, steam and cooling purchased for our own use

1 2019 and 2018 emissions have been restated to include additional sites included in 2020 to allow for accurate comparison. Emissions from the consumption of electricity outside the UK and Scope 2 emissions calculated using the market-based approach using supplier specific emission factors are calculated and reported in tCO₂. The emissions intensity calculation is based on a figure of 1,881 employees (including homeworkers) in 2020, 1,849 employees in 2019, 1,842 employees in 2018 and 1,737 employees in 2017.

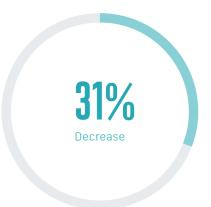
Total Scope 3 emissions

Gross Scope 1, 2 and 3 (location-based)

Gross Scope 1, 2 and 3 (market-based)

To meet our requirements under the Streamlined Energy and Carbon Reporting obligations, our emissions, included in the above totals, that relate to the UK equal 583tCO₂e Scope 1 and 1,619tCO₂e Scope 2.

Performance Summary



Decrease

of electricity

Scope 1 and 2 emissions **Emissions intensity** since 2018 since 2019

From renewable sources

Report of the Directors (continued)

Energy consumption (MWh)			2020			2019 ¹			2018 ¹
	UK	Rest of world	Total	UK	Rest of world	Total	UK	Rest of world	Total
Electricity	6,945	26,500	33,445	7,632	27,426	35,058	7,773	28,217	35,990
Fuels	3,168	939	4,107	3,235	3,046	6,282	3,102	3,439	6,542

1 2019 and 2018 emissions have been restated to include additional sites included in 2020 to allow for accurate comparison.

Energy efficiency

Due to changed business priorities throughout the reporting period as a result of Covid-19, we have not been able to expand the number of low emissions sources of electricity across the Group. We have however maintained the same renewables contracts as the last reporting period. Overall, 40% of the electricity we use is from renewable sources.

In London, we completed a significant refurbishment project at the end of 2019 and energy savings have been made during the reporting period. This has been significant as London is our principal site. We have also reviewed and implemented energy saving initiatives in London, Sydney, Reston and Dubai such as replacing site and office lighting with LEDs. In our Auckland office, we replaced our 12-year old uninterruptible power supply (UPS) system. This has achieved a significant energy saving of approximately 96kW per day. Further, given the move to working from home during the pandemic, our operations team has reviewed building management systems and implemented shutdowns on non-essential systems such as air-conditioning systems and enabling lighting automation.

Further information on our energy efficiency initiatives are detailed in our 2020 ESG Report available on our inmarsat.com website.

Principal risks and uncertainties

Details of principal risks and uncertainties are provided on pages 30 to 39.

Financial risk management

Details of the financial risk management objectives and policies of the Group, including hedging policies and exposure of the entity to price risk, credit risk, liquidity risk and cash flow risk are given in notes 3 and 31 to the consolidated financial statements.

Research and development

The Group continues to invest in new services and technology necessary to support its activities through research and development programmes.

Political donations

During the period, no political donations were made. It remains the policy of the Company not to make political donations or incur political expenditure.

Disclosure of information to auditor

As far as each of the Directors are aware, there is no relevant audit information of which the Company's auditors are unaware and the Directors have taken all the steps that ought to have been taken to make themselves aware of any relevant audit information and to establish that the Company's auditors are aware of that information.

Deloitte LLP, having expressed their willingness to act, were appointed auditors of the Company.

By order of the Board

Alison Horrocks FCIS

Company Secretary 19 March 2021

DIRECTORS' RESPONSIBILITIES STATEMENT

The Directors are responsible for preparing the Annual Report and the financial statements in accordance with applicable law and regulations.

The Directors are responsible for keeping adequate accounting records that are sufficient to show and the Company's transactions and disclose with reasonable for keeping adequate.

Directors' report

The Companies (Guernsey) Law, 2008 requires the Directors to prepare financial statements for each financial year. Under that law the directors are required to prepare the Group financial statements in accordance with international accounting standards in conformity with the requirements of the Companies (Guernsey) Law, 2008. The financial statements also comply with International Financial Reporting Standards (IFRSs) as issued by the IASB. The Directors have also chosen to prepare the Parent Company financial statements in accordance with Financial Reporting Standard 101 Reduced Disclosure Framework. Under company law the Directors must not approve the financial statements unless they are satisfied that they give a true and fair view of the state of affairs of the Company and of the profit or loss of the Company for that period.

In preparing the parent company financial statements, the Directors are required to:

- Select suitable accounting policies and then apply them consistently.
- Make judgements and accounting estimates that are reasonable and prudent.
- State whether Financial Reporting Standard 101 Reduced Disclosure Framework has been followed, subject to any material departures disclosed and explained in the financial statements.
- Prepare the financial statements.

In preparing the Group financial statements, International Accounting Standard 1 requires that Directors:

- Properly select and apply accounting policies.
- Present information, including accounting policies, in a manner that provides relevant, reliable, comparable and understandable information.
- Provide additional disclosures when compliance with the specific requirements of IFRS are insufficient to enable users to understand the impact of particular transactions, other events and conditions on the entity's financial position and financial performance.
- Make an assessment of the Company's ability to continue as a going concern.

The Directors are responsible for keeping adequate accounting records that are sufficient to show and explain the Company's transactions and disclose with reasonable accuracy at any time the financial position of the Company. They are also responsible for safeguarding the assets of the Company and hence for taking reasonable steps for the prevention and detection of fraud and other irregularities.

Responsibility statement

We confirm that to the best of our knowledge:

- The financial statements, prepared in accordance with the relevant financial reporting framework, give a true and fair view of the assets, liabilities, financial position and profit or loss of the Company and the undertakings included in the consolidation taken as a whole.
- The Strategic Report includes a fair review of the development and performance of the business and the position of the Company and the undertakings included in the consolidation taken as a whole, together with a description of the principal risks and uncertainties that they face.
- The Annual Report and financial statements, taken as a whole, are fair, balanced and understandable and provide the information necessary for shareholders to assess the Company's performance, business model and strategy.

By order of the Board

Andrew Sukawaty Chairman

Chairman 19 March 2021



Strategic report Directors' report Financial statements

Strategic report

Directors' report

Financial statements

FINANCIAL STATEMENTS

This report is separated into the following sections to aid review:

- 65 Financial statements
- 66 Consolidated income statement
- 66 Consolidated statement of comprehensive income
- 67 Consolidated balance sheet
- 68 Consolidated statement of changes in equity
- 69 Consolidated cash flow statement
- 70 1. General information
- 70 2. Principal accounting policies
- 79 3. Financial risk management
- 81 4. Critical accounting estimates and key judgements
- 84 5. Segmental information
- 86 6. Operating profit
- 87 7. Employee benefit costs
- 88 8. Key management compensation
- 88 9. Net financing costs
- 89 10. Taxation
- 90 11. Net foreign exchange gain
- 90 12. Dividends
- 90 13. Property, plant and equipment
- 91 14. Intangible assets
- 92 15. Leases
- 94 16. Investments
- 94 17. Cash and cash equivalents
- 95 18. Trade and other receivables
- 97 19. Inventories

- 97 20. Net borrowings
- 99 21. Trade and other payables
- 100 22. Provisions
- 101 23. Current and deferred taxation
- 103 24. Reconciliation of cash generated from operations
- 103 25. Share capital
- 104 26. Reserves
- 105 27. Employee share options and awards
- 106 28. Pensions and postemployment benefits
- 110 29. Operating leases
- 111 30. Capital risk management
- 111 31. Financial instruments
- 116 32. Capital and purchase commitments
- 116 33. Contingent liabilities
- 116 34. Related party transactions
- 117 35. Events after the balance sheet date
- 117 36. Restatement
- 118 37. Group entities
- 121 Company balance sheet
- 122 Company statement of changes in equity
- 123 Notes to the company financial statements
- 124 Independent auditor's report to the members of Connect Bidco Limited
- 134 Appendix 1: reconciliation of pro forma numbers
- 135 Appendix 2: alternative performance measures

In compliance with IFRS, comparative 2019 figures are for the reduced period, 15 March 2019 to 31 December 2019 and include approximately one month of Group consolidated operating performance (refer note 1). A summary of 2020 vs pro forma full year 2019 performance is provided within Appendix 1.

CONSOLIDATED INCOME STATEMENT

For the year ended 31 December 2020.

	Note	2020 \$m	2019¹ (restated)² \$m
Revenue	5	1,272.1	93.4
Employee benefit costs	7	(280.3)	(25.9)
Network and satellite operations costs		(158.6)	(11.7)
Impairment of financial assets	18	(16.8)	5.2
Other operating costs		(154.1)	(122.7)
Own work capitalised		36.2	2.9
Total net operating costs		(573.6)	(152.2)
EBITDA		698.5	(58.8)
Depreciation and amortisation		(673.0)	(55.5)
Loss on disposal of assets		(3.2)	_
Impairment of assets		(10.5)	_
Share of profit of associates	16	4.2	0.6
Operating profit/(loss)	6	16.0	(113.7)
Financing income		3.8	5.5
Financing costs		(202.9)	(59.0)
Change in fair value of derivative		0.2	_
Net financing costs	9	(198.9)	(53.5)
Loss before tax		(182.9)	(167.2)
Taxation (charge)/income	10	(32.8)	10.2
Loss for the period		(215.7)	(157.0)
Attributable to:			
Equity holders		(216.5)	(157.0)
Non-controlling interest ³		0.8	_

- 1 Comparative 2019 figures are for the reduced period, 15 March 2019 to 31 December 2019 and include approximately one month of Group consolidated operating performance (refer note 1).
- 2 The 2019 comparative information has been restated. A summary of these restatements made are provided in note 36.

Financial statements

3 Non-controlling interest relates to the Group's 51% shareholding in Inmarsat Solutions ehf.

CONSOLIDATED STATEMENT OF COMPREHENSIVE INCOME

For the year ended 31 December 2020.

	Note	2020 \$m	(restated) ²
Loss for the period		(215.7)	(157.0)
Other comprehensive income			
Items that may be reclassified subsequently to the Income Statement:			
Foreign exchange translation differences		_	_
Gains/(losses) on cash flow hedges on foreign exchange forward contracts	26	0.7	(1.5)
Net losses accumulated in hedge reserve on interest rate caps	26	(6.6)	_
Items that will not be reclassified subsequently to the Income Statement:			
Re-measurement of pension assets and liabilities	28	(29.8)	_
Tax credited directly to other comprehensive income	10	5.5	_
Other comprehensive loss for the period, net of tax		(30.2)	(1.5)
Total comprehensive loss for the period, net of tax		(245.9)	(158.5)
Attributable to:			
Equity holders		(246.7)	(158.5)
Non-controlling interest		0.8	

- 1 Comparative 2019 figures are for the reduced period, 15 March 2019 to 31 December 2019 and include approximately one month of Group consolidated operating performance (refer note 1).
- 2 The 2019 comparative information has been restated. A summary of these restatements made are provided in note 36.

CONSOLIDATED BALANCE SHEET

As at 31 December 2020.	Note	As at 31 December 2020 \$m	As a 31 Decembe 2019 (restated \$r
Assets	Note	ΨΠ	Ψ'
Non-current assets			
Property, plant and equipment	13	3,298.2	3,473.
Intangible assets	14	3,115.7	3,263.
Right of use assets	15	41.4	50.
Investments	16	23.1	21
Finance lease receivable		0.6	
Other receivables	18	7.1	34.
Deferred tax asset	23	30.0	29.
Deferred tax asset	23	6,516.1	6,872.
Current assets		0,510.1	0,072.
Cash and cash equivalents	17	250.4	159.
Short-term deposits	17	688.0	157.
Restricted cash	17	7.0	0.9
Trade and other receivables	18	268.7	328.
Finance lease receivable	40	0.2	-
Inventories	19	36.9	39.
Current tax assets	23	3.5	4.
		1,254.7	532.
Total assets		7,770.8	7,404.9
Liabilities			
Current liabilities			
Borrowings	20	17.5	1,015.9
Trade and other payables	21	1,202.3	583
Provisions	22	15.6	4.
Current tax liabilities	23	171.5	193.
Derivative financial instruments	31	2.0	0.9
Lease obligations	15	11.2	11.0
		1,420.1	1,808.
Non-current liabilities			
Borrowings	20	3,688.9	2,730.3
Other payables	21	17.8	15.8
Provisions	22	5.9	6.
Deferred tax liabilities	23	631.5	599
Derivative financial instruments	31	4.6	-
Lease obligations	15	43.4	51.4
		4,392.1	3,403
Total liabilities		5,812.2	5,211.8
Net assets		1,958.6	2,193
Shareholders' equity			
Ordinary shares	25	2,361.5	2,349.
Hedge and other reserves		(6.2)	(0.7
Retained earnings		(397.6)	(157.0
Equity attributable to shareholders		1,957.7	2,192.
Non-controlling interest		0.9	0.9
Total equity		1,958.6	2,193.

¹ The 2019 comparative information has been restated. A summary of these restatements made are provided in note 36.

The consolidated financial statements of the Group on pages 66 to 69 were approved by the Board of Directors on 19 March 2021 and were signed on its behalf by

Andrew Sukawaty

Chairman

66 | Connect Bidco Ltd Annual Report 2020 | 67

2019¹

CONSOLIDATED STATEMENT OF CHANGES IN EQUITY

Financial statements

As at 31 December 2020.

AS at 31 December 2020.	Share capital \$m	Share option reserve \$m	Hedge reserve ¹ \$m	Retained earnings ⁴ \$m	NCI ² \$m	Total \$m
Balance at 15 March 2019	_	_	_	_	_	_
Issue of share capital	2,349.9	_	_	_	_	2,349.9
Acquisition of NCI	_	_	_	_	1.4	1.4
Dividend declared	_	_	_	_	(0.5)	(0.5)
Losses on cash flow hedges capitalised to tangible assets	-	_	0.8	_	_	0.8
Comprehensive Income:						
Loss for the period	_	_	_	(157.0)	_	(157.0)
OCI – before tax	_	_	(1.5)	_	_	(1.5)
Balance at 31 December 2019 (restated) ⁴	2,349.9	_	(0.7)	(157.0)	0.9	2,193.1
Balance at 1 January 2020	2,349.9	_	(0.7)	(157.0)	0.9	2,193.1
Issue of share capital	11.6	_	_	_	_	11.6
Share-based payments	_	0.2	_	_	_	0.2
Dividend declared	_	_	_	_	(0.8)	(0.8)
Transfer of SBP reserve to retained earnings	_	(0.2)	_	0.2	_	_
Loss on cash flow hedges capitalised to tangible assets	_	_	0.4	_	_	0.4
Comprehensive Income:						
(Loss)/profit for the year	_	_	_	(216.5)	0.8	(215.7)
OCI – before tax	_	_	(5.9)	(29.8)	_	(35.7)
OCI - tax	_	_	_	5.5	_	5.5
Balance at 31 December 2020	2,361.5	_	(6.2)	(397.6)	0.9	1,958.6

- 1 The Group adopted IFRS 9 for hedge accounting during 2020, refer to note 26.
- $2\ \ \text{Non-controlling interest ('NCI') refers to the Group's 51\% shareholding in Inmarsat Solutions ehf.}$
- 3 Comparative 2019 figures are for the reduced period, 15 March 2019 to 31 December 2019 and include approximately one month of Group consolidated operating performance (refer note 1).
- 4 The 2019 comparative information has been restated. A summary of these restatements made are provided in note 36.

CONSOLIDATED CASH FLOW STATEMENT

For the year ended 31 December 2020.

	202: Note \$r	,
Cash flow from operating activities		
Cash generated from/(used in) operations	24 1,388:	(20.8)
Interest received	2.2	4.7
Tax paid	(14.6	(0.1)
Net cash inflow/(used in) from operating activities	1,375.7	7 (16.2)
Cash flow from investing activities		
Purchase of property, plant and equipment	(190.4	(78.2)
Additions to intangible assets	(61.6	(8.6)
Own work capitalised	(35.9	(3.5)
Acquisition related purchase	_	(3,335.3)
Net Investment in short-term deposits	(688.0) —
Net cash used in investing activities	(975.9	(3,425.6)
Cash flow from financing activities		
Dividends paid relating to minority interests	(0.6)	(0.5)
Proceeds from the issue of borrowings	1,312.3	2,790.7
Repayment of borrowings	(1,305.0	(1,798.8)
Interest paid	(253.2	(19.0)
Arrangement costs of financing	(60.4	(69.8)
Cash payments for the principal portion of lease obligations	(10.6	(2.4)
Net proceeds from issuance of ordinary shares	11.6	2,349.9
Other financing activities	(2.4	(0.6)
Net cash (used in)/inflow from financing activities	(308.3	3,249.5
Net increase/(decrease) in cash and cash equivalents	91.5	(192.3)
Cash and cash equivalents		
At beginning of the period	159.3	-
Cash and cash equivalents acquired	_	352.2
Net increase/(decrease) in cash and cash equivalents	91.5	(192.3)
Exchange losses on cash and cash equivalents	(0.4	(0.6)
At end of the period (net of bank overdrafts)	250.4	159.3
Comprising:		
Cash at bank and in hand	250.4	159.3
Cash and cash equivalents	250.4	159.3
Net cash and cash equivalents at end of period	17 250.4	159.3

¹ Comparative 2019 figures are for the reduced period, 15 March 2019 to 31 December 2019 and include approximately one month of Group consolidated operating performance (refer note 1).

² The 2019 comparative information has been restated. A summary of these restatements made are provided in note 36.

Strategic report Directors' report Financial statements

inancial statements Strategic report Directors' report Financial statements

Notes to the consolidated financial statements

1. General information

Connect Bidco Limited (the 'Company' or, together with its subsidiaries, the 'Group') is a private company limited by shares incorporated in Guernsey. The address of its registered office is Redwood House, St Julian's Avenue, St Peter Port, GY1 1WA, Guernsey.

The Company was incorporated on 15 March 2019. On 4 December 2019, the Company acquired the entire issued ordinary share capital of Inmarsat plc 'Inmarsat' and obtained control. Therefore the comparative figures presented in these financial statements, presented as '2019', are for the reduced period, 15 March 2019 to 31 December 2019 and include approximately one month of Inmarsat's consolidated operating performance.

The ultimate controlling party of the Company is Connect Topco Limited which is an entity based in Guernsey. The smallest and largest group into which the results of the Company are consolidated is headed by Connect Topco Limited.

2. Principal accounting policies

The principal accounting policies adopted in the preparation of these financial statements are set out below. These policies have been applied consistently to all the years presented unless otherwise stated.

Basis of preparation

The financial statements have been prepared in accordance with international accounting standards in conformity with the requirements of the Companies (Guernsey) Law, 2008 and International Financial Reporting Standards as issued by the IASB. The financial statements have been prepared under the historical cost convention except for certain financial instruments that have been measured at fair value, as described later in these accounting policies.

Restatement

During 2020, the Group identified that the deferred tax liability for 2019 had been understated by \$20.9m. Appropriate disclosures have been included in line with IFRS and further details are provided in note 36.

Going concern

Despite the uncertain economic outlook related to Covid-19, the Directors continue to believe that the Group has a robust business model and good medium to long-term growth prospects. The Group has responded robustly and quickly to

the challenges created by the spread of the virus and the impact in 2020 was mainly concentrated in Aviation, as the pandemic significantly reduced global air traffic and installation activity. Other business units were less affected, reflecting their strong market positions and B2B and B2G mission critical supplier status. Material actions have been and will be taken as appropriate to maintain business continuity and provide sufficient liquidity to the organisation. As at 31 December 2020, the Group has \$1,638m of liquid resources (Cash: \$938m, undrawn RCF: \$700m) and an expectation that the Group will generate positive free cash flow and reduce leverage over the medium to long term.

In order to confirm that the business should adopt the going concern basis in preparing the consolidated financial statements for 2020, the Board and Management have considered a number of possible scenarios and their impact on future revenues, EBITDA and liquidity. These scenarios consider a slowdown in revenue across the business, particularly IFC Aviation revenue, the latest market information for each business unit and the impact of actions that have been and can be taken to improve financial performance. The evaluation uses the most recently approved budget and long-range business plan and considers future distributions to shareholders as discussed in note 35 of the annual report, the maturity profile of the existing debt facilities and the \$700 million undrawn revolving credit facility as discussed in note 20 of the annual report. Under all scenarios there continues to be sufficient headroom to the Financial Performance Covenant under the debt agreements.

Whilst the economic outlook remains very uncertain due to the Covid-19 pandemic, following this analysis, the Directors have a reasonable expectation that the Group shall continue to operate as a going concern for the foreseeable future. Consequently, Connect Bidco Limited continues to adopt the going concern basis in preparing the 2020 consolidated financial statements.

Further discussion of the Groups business activities, together with factors likely to affect its future development, performance and position are set out in the Strategic and Directors Reports.

Basis of accounting

The consolidated financial statements are presented in U.S. Dollars, which is the functional currency of the Company and most of the Group's subsidiaries. The preparation of the

consolidated financial statements in conformity with IFRS requires management to make estimates and assumptions that affect the reported amounts of assets and liabilities and disclosure of contingent assets and liabilities at the balance sheet date and the reported amounts of revenue and expenses during the year. Although these estimates are based on management's best estimate of the amount, event or actions, the actual results ultimately may differ from these estimates. Further discussion on these estimates and assumptions are disclosed in note 4.

Accounting policy changes

Accounting standards/interpretations adopted by the Group During 2020, the Group adopted IFRS 9 'Financial Instruments' for hedge accounting which has been previously maintained under the existing accounting guidance in IAS 39 'Financial Instruments: Recognition and Measurement'. This is applied prospectively and have not had a quantitative impact on the financial statements with accounting treatment remaining unchanged. Additional disclosure is detailed within note 26 and the hedge accounting policy section.

New and amended accounting standards that have been issued but are not yet effective and have not been adopted by the Group:

IFRS 17 'Insurance Contracts'

IFRS 17 will be effective for periods beginning on or after 1 January 2021 and supersedes IFRS 4 'Insurance Contracts', subject to endorsement by the EU. This will not have a material impact on the Group.

Amendments to accounting standards that are effective for the current period

The following standards have all been endorsed by the EU and are effective for the current period. The Group has considered all the below amendments and has determined that these do not have a material impact.

- Amendments to IAS 1 and IAS 8: Definition of Material.
- Amendments to References to the Conceptual Framework in IFRS Standards.
- Amendment to IFRS 3 Business Combination.
- Amendments to IFRS 9, IAS 39 and IFRS 7.
- Interest Rate Benchmark Reform.
- Amendment to IFRS 16 Leases Covid 19-Related Rent Concessions.

Basis of consolidation

The consolidated financial statements include the financial statements of the Company and all its subsidiaries, and incorporate the share of the results of associates using the equity method of accounting.

The results of subsidiary undertakings established or acquired during the period are included in the consolidated income statement from the date of establishment or acquisition of control. The results of subsidiary undertakings disposed of during the period are included until the date of disposal. Where necessary, adjustments are made to the financial statements of subsidiaries to bring the accounting policies used into line with those used by the Group. All transactions, balances, income and expenses with and between subsidiary undertakings have been eliminated on consolidation.

Non-controlling interests in the net assets of consolidated subsidiaries, which consist of the amounts of those interests at the date of the original business combination and the non-controlling interests' share of changes in equity since the date of the combination, are not material to the Group's financial statements.

Business combinations

Business combinations are accounted for using the acquisition method. When the Group acquires a business, it identifies the assets and liabilities of the acquiree at the date of acquisition and measures them at fair value. Only separately identifiable intangible assets are recognised. Any assets or disposal groups held for sale at the acquisition date are measured at fair value less costs to sell.

Consideration is the fair value at the acquisition date of the assets transferred and liabilities incurred in acquiring the business and includes the fair value of any contingent consideration. Changes in fair value of contingent consideration after the acquisition date are recognised in the income statement. Acquisition-related costs are expensed as incurred and included in operating costs.

Goodwill is initially measured at cost as the difference between the fair value of the consideration for the acquisition and fair value of the net identifiable assets acquired, including any identifiable intangible assets other than goodwill. If the assessment of goodwill results in an excess of the fair value of net assets acquired over the aggregate consideration transferred, then the gain is recognised in the income statement. After initial recognition, goodwill is measured at cost less any accumulated impairment losses. For the purpose of impairment testing, goodwill is allocated to each of the Group's cash-generating units ('CGUs') that are expected to benefit from the business combination, irrespective of whether other assets or liabilities of the acquiree are assigned to those units.

Foreign currency translation

The functional currency of the Company and most of the Group's subsidiaries, as well as the presentation currency of the Group, is U.S. Dollar. This is as the majority of operational transactions and financing are denominated in U.S. Dollars.

Strategic report Directors' report Financial statements Strategic report Directors' report Financial statements

Notes to the consolidated financial statements (continued)

Foreign exchange gains and losses resulting from the settlement of transactions and the translation of monetary assets and liabilities denominated in foreign currencies at period end exchange rates are recognised in the income statement line which most appropriately reflects the nature of the item or transactions.

On consolidation, assets and liabilities of foreign operations are translated into the Group's presentation currency at the prevailing spot rate at year end. The results of foreign operations are translated into U.S. Dollars at the average rates of exchange for the year. Foreign currency translation differences resulting from consolidating foreign operations are recognised in other comprehensive income.

Revenue

The Group applies the 5 step-model as required by IFRS 15 in recognising its revenues. A contract's transaction price is allocated to each distinct performance obligation and recognised as revenue when, or as, the performance obligation is satisfied. Revenue is only recognised when it is probable that the entity will collect the consideration to which it will be entitled in exchange for the goods or services to be transferred to the customer.

Mobile satellite communications service revenues result from utilisation charges that are recognised as revenue over the minimum contract period. The selection of the method to measure progress towards completion requires judgement and is based on the nature of the products or services to be provided. Because of control transferring over time, revenue is recognised based on the extent of progress towards completion of the performance obligation. Deferred income attributable to mobile satellite communications services or subscription fees represents the unearned balances remaining from amounts received from customers pursuant to prepaid contracts.

The Group enters into minimum spend contracts with customers, known as 'take-or-pay' contracts, whereby customers agree to purchase a minimum value of mobile satellite communications services over a fixed period. Any unused portion of the prepaid contracts or the take-or-pay contracts ('breakage') that is deemed highly probable to occur by the expiry date is estimated at contract inception and recognised over the contract period in line with the pattern of actual usage of units by the customer.

Revenue from the sale of prepaid credit is deferred until such time as the customer uses the airtime and subsequently recognised over time. Breakage from prepaid credit deferrals which is considered highly probable is estimated and recognised from contract inception. Mobile satellite communications service revenues from capacity sold are recognised on a straight-line basis over the term of the contract concerned, which is typically between one and 12 months, unless another systematic basis is deemed more appropriate.

Revenue from spectrum coordination agreements, is recognised at a point in time based on standalone selling prices.

Revenue from service contracts is recognised as the service is provided over time based on the contract period.

Revenue of terminals and other communication equipment sold are recognised at the point in time when control is transferred to the customer. Installation revenues relating to this are also recognised at a point in time. Revenue from installation of terminals and other communication equipment owned by Inmarsat and used in the delivery of the service to the customer is however recognised over the contract term.

The Group offers certain products and services as part of multiple deliverable arrangements. Consistent with all other contracts, the Group will assess whether the performance obligations are distinct by considering whether 1) the customer can benefit from good or service on its own; or together with other readily available resources 2) the good or service is distinct in the context of the contract. The transaction price is allocated to each performance obligation based on its stand-alone selling price relative to the total of all performance obligations' stand-alone selling prices under the contract.

The nature of the contracts within the Group may give rise to variable consideration. This is estimated as the most likely amount based largely on an assessment of the anticipated performance and all information (historical, current and forecasted) that is reasonably available and is included in the transaction price to the extent that it is highly probable that a significant reversal in the amount of cumulative revenue will not occur.

Where a contract contains a significant financing component, the Group adjusts the transaction price to a present value where the effect of discounting is deemed to be material. The Group has adopted the practical expedient whereby it is not required to adjust the transaction price for the effects of a significant financing component if, at contract inception, the period between customer payment and the transfer of goods or services is expected to be one year or less. For contracts with an overall duration greater than one year, the practical expedient also applies if the period between performance and payment for that performance is one year or less.

A contract asset or a contract liability will arise when the performance of either party exceeds the performance of the other. Contract assets are rights to consideration in exchange for goods or services that the entity has transferred to a customer when that right is conditional on something other than the passage of time. Contract liabilities are obligations to transfer goods or services to a customer for which the entity has received consideration, or for which an amount of consideration is due to the customer. These are referred to as deferred income within the Group.

Contract costs to obtain a contract and fulfil a contract are capitalised and amortised on a systematic basis, consistent with the pattern of transfer of the goods or services to which the capitalised cost relates. As a practical expedient, a cost to obtain contract with a customer will be immediately expensed if it has an amortisation period of one year or less.

Financing income and financing cost

Financing income comprises interest receivable on funds invested in short-term deposits and interest on the net defined benefit and post-employment asset/liability.

Financing costs comprise interest payable and early settlement premiums on borrowings including the Senior Notes and Convertible Bonds, accretion of the liability component of the Convertible Bonds, amortisation of deferred financing costs and interest on lease liabilities. Finance charges are recognised in the income statement at the effective interest rate.

Financial assets

Trade and other receivables

Trade and other receivables, including prepaid and accrued income, are initially recognised at fair value and subsequently measured at amortised cost using the effective interest method. The Group stratifies trade debtors based on internal credit ratings. The Group calculates the loss allowance for trade receivables and contract assets based on lifetime expected credit losses under the IFRS 9 simplified approach.

Cash and cash equivalents

Cash and cash equivalents, measured at fair value, comprises cash balances, deposits held on call with banks, money market funds and other short-term, highly liquid investments with an original maturity of three months or less. Bank overdrafts are shown as current liabilities within borrowings on the balance sheet.

Short term deposits

Short term deposits, measured at fair value, comprises deposits held with banks, money market funds and other short-term, highly liquid investments with an original maturity of four to twelve months.

Financial liabilities and equity

Equity instruments

An equity instrument is any contract that evidences a residual interest in the net assets of the Group. Equity instruments issued by the Group are recorded at the proceeds received, net of direct issue cost.

Trade and other payables

Trade and other payables are initially recognised at fair value and subsequently measured at amortised cost using the effective interest rate method.

Borrowings

Borrowings, comprising interest-bearing bank loans, are initially recognised at fair value which equates to the proceeds received, net of direct transaction and arrangement costs. They are subsequently measured at amortised cost. Finance charges related to borrowings, including amortisation of direct transaction costs, are charged to the income statement over the term of the borrowing using the effective interest rate method.

Strategic report Directors' report

Financial statements

Strategic report

Notes to the consolidated financial statements (continued)

Borrowings are generally classified as current liabilities unless the Group has the unconditional right to defer settlement of the liability for at least 12 months after the balance sheet date, in which case borrowings are classified as non-current liabilities.

Senior notes and term loan

The Group has issued Senior Notes and a Term Loan that are included within borrowings, and are initially recognised at fair value which equates to the proceeds received, net of direct transaction costs and any premium or discount. These instruments are subsequently measured at amortised cost. Finance charges, including amortisation of direct transaction costs and any premium or discount, are recognised in the income statement over the term of the borrowing at the effective interest rate method.

Net borrowings

Net borrowings consists of total borrowings less cash and cash equivalents and short-term deposits. Borrowings exclude accrued interest and any derivative financial liabilities.

Derivative financial instruments

In accordance with its treasury policy, the Group does not hold or issue derivative financial instruments for trading or speculative purposes.

Derivatives are initially recognised at fair value on the date the contract is entered into and subsequently measured at fair value. The gain or loss on remeasurement is recognised in the income statement, except where the derivative is used to hedge against risks such as fluctuations in interest rates or foreign exchange rates. The accounting policy for hedging follows below.

Hedge Accounting

The Group designates certain derivatives as hedging instruments in respect of foreign currency risk and interest rate risk in fair value hedges, cash flow hedges, or hedges of net investments in foreign operations. Hedges of foreign exchange risk on firm commitments are accounted for as cash flow hedges.

At the inception of the hedge relationship, the Group documents the relationship between the hedging instrument and the hedged item, along with its risk management objectives and its strategy for undertaking various hedge transactions. Furthermore, at the inception of the hedge and on an ongoing basis, the Group documents whether the hedging instrument is effective in offsetting changes in fair values or cash flows of the hedged item attributable to the hedged risk, which is when the hedging relationship meets all the hedge effectiveness criteria.

The Group designates only the intrinsic value of option contracts as a hedged item, i.e. excluding the time value of the option. The changes in the fair value of the aligned time value of the option are recognised in other comprehensive income and accumulated in the cost of hedging reserve. If the hedged item is transaction-related, the time value is reclassified to profit or loss when the hedged item affects profit or loss. If the hedged item is time period related, then the amount accumulated in the cost of hedging reserve is reclassified to profit or loss on a rational basis – the Group applies straight-line amortisation. Those reclassified amounts are recognised in profit or loss in the same line as the hedged item.

In the prior year the Group early adopted the Phase 1 amendments Interest Rate Benchmark Reform: Amendments to IFRS 9/IAS 39 and IFRS 7. These amendments modify specific hedge accounting requirements to allow hedge accounting to continue for affected hedges during the period of uncertainty before the hedged items or hedging instruments are amended as a result of the interest rate benchmark reform.

Cash flow hedges

The effective portion of the gain or loss on the hedging instrument is recognised in other comprehensive income and accumulated in the cash flow hedge reserve, while any ineffective portion is recognised immediately in the income statement within financing costs.

Where there is a material contract with a foreign currency exposure, a specific hedge to match the specific risk will be evaluated. At present the Group only hedges certain foreign currency milestone payments to Airbus and Thales for the construction of the I-6 and GX-5 satellites.

Amounts recognised as other comprehensive income are transferred to profit or loss when the hedged transaction affects profit or loss, such as when the hedged financial income or financial expense is recognised, or when a forecast sale occurs. When the hedged item is the future purchase of a non-financial asset or non-financial liability, the amount recognised as other comprehensive income is transferred to the initial carrying amount of the non-financial asset or liability.

IFRS-9 requires the Group to value and account for foreign currency basis. Changes in the fair value of currency basis are recognised as a separate component of equity in other comprehensive income.

Employee benefits

Wages, salaries, social security contributions, accumulating annual leave, bonuses and non-monetary benefits are accrued in the year in which the associated services are performed by the employees of the Group.

Termination benefits are payable whenever an employee's employment is terminated before the normal retirement date or whenever an employee accepts voluntary redundancy in exchange for these benefits. The Group recognises termination benefits when it has demonstrably committed to either terminate the employment of current employees or to provide termination benefits, as a result of an offer made to encourage voluntary redundancy.

Cash based LTIP is an executive remuneration scheme for members of senior management, which runs over three years. The scheme awards are accrued in the financial statements for the duration of the award. The accrual is based on the values assessed for the applicable schemes, taking into account the duration of the individual scheme, and by comparing the Company's performance against the criteria used to award payments. These are recognised as the present value of the benefit obligation. Where Company's performance does not meet the criteria for the LTIP to be awarded, no accruals are recognised.

Taxation

Current tax

The tax currently payable is based on taxable profit for the year. Taxable profit differs from net profit as reported in the income statement as it excludes items of income or expense that are taxable or deductible in other years and items that are never taxable or deductible. The Group's liability for current tax is calculated using tax rates that have been enacted or substantively enacted by the balance sheet date.

Deferred tax

Deferred tax is provided on temporary differences arising between assets and liabilities' tax bases and their carrying amounts (the balance sheet method). Deferred tax is determined using tax rates (and laws) that have been enacted or substantively enacted by the balance sheet date and are expected to apply when the related deferred tax asset is realised or the deferred tax liability is settled.

Deferred tax assets are recognised to the extent that it is probable that future taxable profits will be available against which the temporary deductible differences or tax loss carry forwards can be utilised.

Deferred tax liabilities are provided on all taxable temporary differences except on those:

- Arising from the initial recognition of an asset or liability in a transaction other than a business combination that at the time of the transaction affects neither accounting nor taxable profit.
- Associated with investments in subsidiaries and associates, but only to the extent that the Group controls the timing of the reversal of the differences and it is probable that the reversal will not occur in the foreseeable future.

Deferred tax assets and liabilities are offset when there is a legally enforceable right to set them off, when they relate to income taxes levied by the same taxation authority and if the Group intends to settle its current tax assets and liabilities on a net basis.

Uncertain tax positions

The Group's policy is to comply with all enacted laws in the relevant jurisdictions in which the Group prepares its tax returns. However, tax legislation, especially as it applies to corporate taxes, is not always prescriptive and more than one interpretation of the law may be possible. In addition, tax returns in many jurisdictions are filed in arrears a year or more after the end of the accounting period to which they relate. The tax authorities often have a significant period in which to enquire into these returns after their submission. As a result, differences in view, or errors in returns, may not come to light until some time after the initial estimate of tax due is determined. This necessarily leads to a position of uncertain tax positions.

Strategic report Directors' report

Strategic report

Notes to the consolidated financial statements (continued)

Financial statements

Where the Group is aware of significant areas where the law is unclear and where this has been relied upon in a filing position of a tax return, or, in an area where different outcomes and interpretations are possible and may lead to a different result, the Group provides for the uncertain tax position. A provision is made when, based on the available evidence, the Group considers that it is probable that further amounts will be payable, or a recoverable tax position will be reduced, and the adjustment can be reliably estimated. The Group calculates the uncertain tax position using a single best estimate of the most likely outcome on a case-by-case basis.

Property, plant and equipment

Genera

Property, plant and equipment assets are initially recognised at cost and subsequently treated under the cost model: at cost less accumulated depreciation and any accumulated impairment losses.

Space segment assets

Space segment assets comprise satellite construction, launch and other associated costs, including ground infrastructure. Expenditure charged to space segment projects includes invoiced progress payments, amounts accrued appropriate to the stage of completion of contract milestones, external consultancy costs and direct internal costs. Internal costs, comprising primarily staff costs, are only capitalised when they are directly attributable to the construction of an asset. Progress payments are determined on milestones achieved to date together with agreed cost escalation indices. Deferred satellite payments represent the net present value of future payments dependent on the future performance of each satellite and are recognised in space segment assets when the satellite becomes operational. Depreciation on space segment assets is recognised over the life of the satellites from the date they become operational and are placed into service. The associated liability is stated at its net present value and included within borrowings.

Assets in the course of construction

These assets are carried at cost with no depreciation charged whilst in the course of construction. The assets will be transferred and depreciated over the life of the satellites or services once they become operational and placed into service.

Capitalised borrowing costs

The Group incurs borrowing costs directly attributable to the acquisition, construction or production of assets that necessarily take a substantial period of time to get ready for its intended use or sale. Such borrowing costs are capitalised as part of the cost of the asset. Capitalisation commences when the Group begins to incur the borrowing costs and related expenditures for the asset, and when it undertakes the activities that are necessary to prepare the asset for its intended use or sale. Capitalisation of borrowing costs ceases when substantially all of the activities necessary to prepare the asset for its intended use or sale are complete.

Other fixed assets

Other fixed assets are initially recognised at cost and subsequently measured at cost less accumulated depreciation and any accumulated impairment losses.

Depreciation

Depreciation is calculated to write-off the historical cost less residual values, if any, of fixed assets, except land, on a straight-line basis over the expected useful lives of the assets concerned. The Group selects its depreciation rates and residual values carefully and reviews them annually to take into account any changes in circumstances or expectations. When determining useful lives, the principal factors considered are the expected rate of technological developments, expected market requirements for the equipment and the intensity at which the assets are expected to be used. Any change in useful lives are accounted for prospectively. The Group also reviews the residual values and depreciation methods on an annual basis.

Derecognition

An item of property plant or equipment is derecognised upon disposal or when no future economic benefit is expected from its use or disposal. Any gain or loss arising on derecognition of the asset, calculated as the difference between the net disposal proceeds and the carrying amount of the asset, is recognised in the income statement.

Government grants

Government grants are recognised when there is reasonable assurance that the grant will be received and all attached conditions will be complied with. A grant that relates to an expense item is recognised as income on a systematic basis over the period(s) that the related costs are expensed. A grant that relates to an asset is deducted from the cost of the relevant asset, thereby reducing the depreciation charge over the useful life of the asset.

Intangible assets

Intangible assets comprise goodwill, trademarks, software, terminal development and network access costs, spectrum rights, orbital slots, unallocated launch slots and licences, customer relationships and intellectual property.

Intangible assets acquired separately are initially recognised at cost. Intangible assets acquired as part of a business combination are initially recognised at their fair values as determined at acquisition date. After initial recognition, intangible assets are carried at cost less accumulated amortisation and any accumulated impairment losses.

Research and development costs

Research costs related to internally generated intangibles are expensed in the period that the expenditure is incurred.

Development costs are expensed when the costs are incurred unless it meets criteria for capitalisation under IAS 38.

Development costs are only capitalised if the technical feasibility, availability of appropriate technical, financial and other resources and commercial viability of developing the asset for subsequent use or sale have been demonstrated and the costs incurred can be measured reliably. Capitalised development costs are amortised in the income statement on a straight-line basis over the period of expected future benefit.

Amortisation

Intangible assets with a finite useful life are amortised on a straight-line basis over the useful life of the asset. The amortisation period and method are reviewed on an annual basis. Intangible assets with an indefinite useful life, such as goodwill, are not amortised but reviewed annually for impairment.

Impairment reviews

Goodwill is not amortised, but is tested annually for impairment.

Assets that are subject to depreciation or amortisation are reviewed for impairment whenever events or changes in circumstances indicate that the full carrying amount may not be recoverable. Indicators of impairment may include changes in technology and business performance. An asset is tested for impairment on an individual basis as far as possible to determine its recoverable amount. Where this is not possible, assets are grouped and tested for impairment in a cash generating unit. A cash generating unit is the smallest identifiable group of assets that generates cash inflows that are largely independent of the cash inflows from other assets or groups of assets.

An asset will be impaired if the carrying amount exceeds its recoverable amount, which is the higher of the fair value less costs to sell the asset and the value in use. The impairment loss will be recognised in the income statement.

In assessing value in use, estimated future cash flows are discounted to their present value using a pre-tax discount rate that reflects current market assessments of the time value of money and the risks specific to the asset.

Subsequent to an impairment loss, if indications exist that an asset's recoverable amount might have increased, the recoverable amount will be reassessed and any impairment reversal recognised in the income statement. An impairment loss is reversed only to the extent that the asset's carrying amount will not exceed the depreciated historical cost (what the carrying amount would have been had there been no initial impairment loss).

Impairment losses in respect of goodwill are not reversed.

Leases

Contracts which convey the right to control the use of an identified asset for a period of time in exchange for consideration are accounted for as leases by the Group. At the commencement date, the Group, as lessee, recognises a right-of-use asset and a lease liability. The lease liability is measured at the present value of the lease payments that are not paid at that date, discounted using the rate implicit in the lease, unless such a rate is not readily determinable, in which case the incremental borrowing rate is used. The right-of use asset comprises the amount of the initial measurement of the lease liability, adjusted for any lease payments made at or before the commencement date, less any lease incentives received and any initial direct costs incurred by the Group. Lease term is determined as the non-cancellable period of a lease adjusted for any reasonably certain extension or termination option.

Strategic report Directors' report Financial statements Strategic report

Notes to the consolidated financial statements (continued)

After commencement date, the right-of use asset is depreciated on a straight-line basis to the end of the lease term. The lease liability is accounted for by reducing the carrying amount to reflect the lease payments made, and increasing the carrying amount to reflect the interest on the lease liability.

Leases for which the Group is a lessor are classified as finance or operating leases. Whenever the terms of the lease transfer substantially all the risks and rewards of ownership to the lessee, the contract is classified as a finance lease. All other leases are classified as operating leases.

As lessor for operating leases, the Group recognises lease payments as income. The underlying asset is depreciated on a straight-line basis over its expected useful life. As lessor for finance leases, the Group recognises lease receivables at the amount of the Group's net investment in the leases. Finance lease income is allocated to accounting periods so as to reflect a constant periodic rate of return on the Group's net investment outstanding in respect of the leases.

Non-current assets and disposal groups held for sale

Non-current assets and disposal groups are classified as 'held for sale' when their carrying values will be recovered through a sales transaction rather than through continued use. This classification is subject to meeting the following criteria:

- Management is committed to a plan to sell and the asset is being actively marketed for sale at a sales price reasonable in relation to its fair value.
- The asset is available for immediate sale.
- The sale is highly probable to be concluded within 12 months of classification as held for sale.
- It is unlikely that the plan to sell will be significantly changed or withdrawn.

Disposal groups are groups of assets and associated liabilities to be disposed of together in a single transaction. At the reporting date they are separately disclosed as current assets and liabilities on the balance sheet.

When non-current assets or disposal groups are classified as held for sale, depreciation and amortisation will cease and the assets are remeasured at the lower of their carrying amount and fair value less costs to sell.

Any resulting impairment loss is recognised in the income statement, except for assets treated under the revaluation model, where the adjustment would first decrease the revaluation reserve before any excess will be recognised as an impairment loss in the income statement. Any remainder in the revaluation reserve will be released to the income statement on the date of sale.

Inventories

Inventories are stated at the lower of cost (determined by the weighted average cost method) and net realisable value. Allowances for obsolescence are recognised in other operating costs when there is objective evidence that inventory is obsolete.

Provisions

Provisions are recognised when the Group has a present obligation (legal or constructive) as a result of a past event, it is probable that an outflow of economic benefits will be required to settle the obligation, and a reliable estimate can be made of the amount of the obligation.

The expense relating to a provision is recognised in the income statement, except where the obligation is to dismantle or restore an item of property, plant or equipment, in which case the amount is capitalised to the cost of the asset. The capitalised amount is subsequently depreciated to the income statement over the remaining useful life of the underlying asset.

Provisions are discounted to a present value at initial recognition where the effect of discounting is deemed to be material. Discounted provisions will unwind over time using the amortised cost method with finance cost recognised in the income statement. Provision estimates are revised each reporting date and adjustments recognised in line with the provision's initial recognition (either in the income statement or recognised against the cost of the asset).

Asset retirement obligations

The fair value of legal obligations associated with the retirement of tangible property, plant and equipment is recognised in the financial statements in the period in which the liability is incurred. Upon initial recognition of a liability for an asset retirement obligation, a corresponding asset retirement cost is added to the carrying amount of the related asset, which is subsequently amortised to income over the remaining useful life of the asset. Following the initial recognition of an asset retirement obligation, the carrying amount of the liability is increased for the passage of time by applying an interest method of allocation to the liability with a corresponding accretion cost reflected in operating expenses.

Revisions to either the timing or the amount of the original estimate of undiscounted cash flows are recognised each period as an adjustment to the carrying amount of the asset retirement obligation.

Directors' report

Alternative performance measures

In addition to IFRS measures the Group uses a number of Alternative Performance Measures ('APMs') in order to provide readers with a better understanding of the underlying performance of the business, and to improve comparability of our results for the period. More detail on IFRS and APMs can be found on page 135.

3. Financial risk management Brexit and Covid-19

The United Kingdom withdrew from the EU on 31 January 2020. There was then a transition period until 31 December 2020. The transition period formed part of the terms of the Withdrawal Agreement. During this time UK was no longer a member state, but was still subject to EU rules and regulations. The impact of Brexit is not significant in terms of overall risk on the Company. The Company maintained a steering group over the course of the year in preparation for 31 December 2020 exit and this group continues to meet to ensure there remains a focus on ongoing Brexit decisions taken by the UK Government. The majority of revenue, capital expenditure and long-term borrowings are denominated in U.S. Dollars reducing our exposure to a weakening Sterling. Additional costs incurred from professional fees for legal advice and work permits for employees were limited.

Covid-19 presented a significant risk to the financial and operational performance of the Group. The Group responded robustly and quickly to the challenges created by the spread of the virus. Material actions were taken, and additional actions will be taken, in order, as far as possible, to maintain business continuity and provide sufficient liquidity to the organisation. Whilst the economic outlook remains very uncertain, drawing on the information known to the business today, the Group has evaluated the potential impact of a range of possible scenarios on future revenues, EBITDA and liquidity. The Group has a robust business model and capital structure with strong positions in a diverse range of geographies and markets, supplying generally mission critical services to a wide range of customers.

For information pertaining to the potential operational and financial impacts to the Group of Brexit and Covid-19, refer to the Strategic Report for the Group's principal risks.

Financial risk factors

Financial statements

The Group's operations and significant debt financing expose it to a variety of financial risks that include the effects of changes in debt market prices, foreign currency exchange rates, credit risks, liquidity risks and interest rates. The Group has in place a risk management programme that seeks to limit adverse effects on the financial performance of the Group by using forward exchange contracts to limit exposure to foreign currency risk and to limit the impact of fluctuating interest rates by minimising the amount of floating rate long-term borrowings.

The Board of Directors has delegated to the treasury department the responsibility for setting and implementing the financial risk management policies applied by the Group. The treasury department has an operating manual that sets out specific guidelines for managing foreign exchange risk, interest rate risk and credit risk (see note 31). The Group does not hold or issue derivative financial instruments for speculative or trading purposes.

(a) Market risk

(i) Foreign exchange risk

The functional currency of the Group is the U.S. Dollar. All of the Group's long-term borrowings are denominated in U.S. Dollars, the majority of its revenue is earned in U.S. Dollars and the majority of capital expenditure is denominated in U.S. Dollars, which are therefore not subject to risks associated with fluctuating foreign currency rates of exchange.

However, the Group operates internationally, resulting in approximately 3% (2019: 5%) and 25% (2019: 16%) of total revenue and total expenditure, respectively, being denominated in currencies other than the U.S. Dollar. Approximately 30% (2019: 9%) of the Group's operating costs are denominated in Pounds Sterling. The Group's exposure therefore needs to be carefully managed to avoid variability in future cash flows and earnings caused by volatile foreign exchange rates.

Strategic report

Directors' report

Financial statements

Strategic report

Notes to the consolidated financial statements (continued)

As at 31 December 2020 it is estimated that a hypothetical 10% increase in the U.S. Dollar/Sterling year-end exchange rate (U.S.\$1.37/£1.00 to U.S.\$1.51/£1.00) would have decreased the 2020 profit before tax by approximately \$4.7m (2019: \$4.5m). Management believes that a 10% sensitivity rate provides a reasonable basis upon which to assess expected changes in foreign exchange rates.

(ii) Price risk

The Group is not exposed to significant equity securities price risk or commodity price risk.

(b) Interest rate risk

The Group's income and operating cash flows are substantially independent of changes in market interest rates. The Group has interest-bearing assets such as cash and cash equivalents, short-term deposits, and non-current other receivables however interest rate risk arises from long-term borrowings. Borrowings issued at variable rates expose the Group to cash flow interest rate risk. On 12 December 2019, the Group entered into a \$1.75bn external credit agreement with Barclays Bank PLC as administrative and collateral agent. As at 31 December 2020 the Group had drawn down \$1.74bn which is repayable in quarterly installments over 7 years. The credit agreement will mature in 2026. Drawings under this credit agreement incur interest at a variable rate of LIBOR +4.5%. Senior Notes due 2026 is at a fixed rate. The Group has entered into interest rate cap arrangements to hedge the variable interest rates on the Term Loan. The cap provides protection of 2%+LIBOR and covers 97% of the total nominal amount of the Term Loan. As at 31 December 2020 it is estimated that a hypothetical 1% increase in interest rate would have decreased the 2020 profit before tax by approximately \$36.3m. Management believes that a 1% sensitivity rate provides a reasonable basis upon which to assess expected changes in variable interest rates.

(c) Credit risk

Credit risk refers to the risk that a counterparty will default on its contractual obligations resulting in financial loss to the Group. A debt will be deemed uncollectable and therefore written off based on one or more of the following criteria:

- Insolvency (formal or just ceased trading).
- Debtor cannot be located.
- Debt uneconomical to pursue.

For any write-offs, a standard procedure is followed with authorisations obtained in-line with the Group's framework.

Financial instruments that potentially subject the Group to a concentration of credit risk consist of cash and cash equivalents, short-term deposits, trade receivables, other receivables, accrued income and derivative financial instruments. The credit risk on liquid funds (cash and cash equivalents and short-term deposits) and derivative financial instruments is limited because the counterparties are highly rated financial institutions. The maximum exposure to credit risk as at 31 December is:

	Note	2020 \$m	2019 \$m
Cash and cash equivalents	17	250.4	159.3
Short-term deposits Trade receivables, other	17	688.0	_
receivables and accrued income	18	251.1	308.7
Total credit risk exposure		1,189.5	468.0

The Group's average age of trade receivables as at 31 December 2020 was approximately 62 days (2019: 67 days)

At 31 December 2020, \$229.9m (2019: \$241.1m) of trade receivables were not yet due for payment. No interest is charged on trade receivables until the receivables become overdue for payment. Thereafter, interest may be charged at varying rates depending on the terms of the individual agreements.

The Group has credit evaluation, approval and monitoring processes intended to mitigate potential credit risks, and utilises both internal and third-party collection processes for overdue accounts. The Group maintains provisions for potential credit losses that are assessed on an ongoing basis. The provision for uncollectible trade receivables has decreased to \$16.7m (excluding Ligado Networks) as at 31 December 2020 (2019: \$28.8m).

For 2020, no customer comprised greater than 10% of the Group's total revenues (2019: no customer).

As a result of the pension scheme buy-in (note 28) the Group is exposed to credit risk associated with the insurer which is assessed to be low.

(d) Liquidity risk

The Group is exposed to liquidity risk with respect to its contractual obligations and financial liabilities. Prudent liquidity risk management implies maintaining sufficient cash and short-term deposits and the availability of funding through an adequate amount of committed credit facilities.

The Group manages liquidity risk by continuously monitoring forecast and actual cash flows and matching the maturity profiles of financial assets and liabilities. The available liquidity of the Group as at 31 December is:

	Note	2020 \$m	2019 \$m
Cash and cash equivalents	17	250.4	159.3
Short-term deposits Available but undrawn borrowing	17	688.0	_
facilities ¹	20	700.0	1,734.4
Total available liquidity		1,638.4	1,893.7

1 Relates to the Senior Revolving Credit Facility (see note 20).

The Directors currently believe the Group's liquidity position is more than sufficient to meet its needs for the foreseeable future.

4. Critical accounting judgements and key sources of estimation uncertainty

In applying the Group's accounting policies, which are described in note 2, the directors are required to make judgements (other than those involving estimations) that have a significant impact on the amounts recognised and to make estimates and assumptions about the carrying amounts of assets and liabilities that are not readily apparent from other sources. The estimates and associated assumptions are based on historical experience and other factors that are considered to be relevant. Actual results may differ from these estimates.

The estimates and underlying assumptions are reviewed on an ongoing basis. Revisions to accounting estimates are recognised in the period in which the estimate is revised if the revision affects only that period, or in the period of the revision and future periods if the revision affects both current and future periods.

Key sources of estimation uncertainty

The key assumptions concerning the future, and other key sources of estimation uncertainty at the reporting period that may have a significant risk of causing a material adjustment to the carrying amounts of assets and liabilities within the next financial year, are discussed below.

(a) Taxation

The calculation of the Group's uncertain tax provisions involves estimation in respect of certain items whose tax treatment cannot be finally determined until resolution has been reached with the relevant tax authority, or, as appropriate, through a formal legal process. Issues can, and often do, take a number of years to resolve. The amounts recognised or disclosed are derived from the Group's best estimation. However, the inherent uncertainty regarding the outcome of these means eventual realisation could differ from the accounting estimates and therefore impact the Group's results and cash flows.

In the event that all such enquiries were settled entirely in favour of the authorities, the Group would incur a cash tax outflow of \$128m, excluding interest, during 2021. The quantum and timing of this cost remains uncertain but it is substantially provided for and the enquiries remain ongoing at this time.

The largest provision held of \$100m is in relation to a long running tax case concerning tax deductions for historic launch costs. In August 2019 the First Tier Tribunal found in favour of HMRC. The Group appealed this verdict in February 2021 at the Upper Tribunal, which ruled in favour of HMRC. The Group is currently assessing whether to apply for leave to appeal to the Court of Appeal. As at 31 December 2020, the Group has fully provided for the expected liability. The payment date is yet to be finalised.

(b) Impairment review

An impairment review of goodwill is performed annually at the level of the Group as a whole, as the Group has a single operating segment and the goodwill is monitored at this level. The recoverable amount has been determined based on value in use calculations. The key assumptions used by management in these calculations are the cash flow projections, long-term growth rates of 2.0%, and pre-tax and post-tax discount rates of 10.6% and 8.6% respectively. The impairment review has identified sufficient headroom in the recoverable amount above its carrying value. A sensitivity analysis has been undertaken by changing key assumptions used, being an increase in the pre-tax discount rate of 0.5% (breakeven pre-tax discount rate is 11.3%), reducing the long-term growth rate to 1.7% (breakeven long term growth rate of 1.3%) and delaying the recovery of cash flows impacted by Covid-19 for the Aviation business unit by one vear. Individually, these assumptions would not result in an impairment, however in aggregate, would result in the recoverable amount of the CGU being reduced to below its carrying value. Future events could cause the assumptions used in impairment reviews to change which could result in impairments in future periods.

Strategic report Directors' report Directors' report Financial statements Strategic report Directors' report Financial statements

Notes to the consolidated financial statements (continued)

Cash flow projections

The recoverable amount of the CGU is based on the value in use, which is determined using cash flow projections derived from the most recent financial budgets and forecasts approved by management covering a five year period. The short and medium-term cash flows reflect management's expectations of future outcomes taking into account past experience, adjusted for anticipated growth from both existing and new business in line with our strategic plans for each segment of our business. The cash flows also take into consideration our assessment of the potential impact of external economic factors, including Covid-19.

Long-term growth rates

A long-term growth rate has been applied to extrapolate the cash flows into perpetuity. The growth rate has been determined using long-term industry growth rates and management's conservative expectation of future growth.

Critical judgements in applying the Group's accounting policies

The following are the critical judgements, apart from those involving estimations (which are presented separately above), that the directors have made in the process of applying the Group's accounting policies and that have the most significant effect on the amounts recognised in financial statements:

(c) Revenue in respect of Ligado Networks

In December 2007, Inmarsat and Ligado Networks LLP (formerly LightSquared LP and LightSquared Inc.), and Ligado Networks (Canada) Inc. (formerly Skyterra (Canada) Inc.) entered into a 100 year Cooperation Agreement for the efficient use of L-band spectrum over North America. The Cooperation Agreement was segregated into phases and designed to enable and support the deployment of an ATC network by Ligado in North America. The Cooperation Agreement has been modified a number of times, and the guidance in IFRS15 on contract modifications has been applied to determine whether, for the purposes of applying the five-step model in IFRS15, a modification is treated as a new contract or an amendment to an earlier contract. In April 2020, the Federal Communications Commission announced that it had conditionally approved Ligados

application to deploy a low-power terrestrial nationwide network in the L-band that will primarily support 5G and Internet of Things services. In line with the Cooperation Agreement, a quarterly payment of \$33.3m was made by Ligado to Inmarsat, with interest, in May 2020. This quarterly payment is considered a separate contract under IFRS15, for which substantially all amounts due have been collected and therefore this has been recognised as revenue.

Amendment 5 & 6 to the Cooperation Agreement was entered into with Ligado with effect as of June 2020 under which Ligado paid \$700m upfront in Q4 2020. The amendment also reduced all future quarterly payments by 60% and deferred Q2 2020 to Q4 2022 quarterly payments as well as all previously deferred amounts to 1 January 2023, at which date a payment of \$395m, including interest, falls due. Additionally there is a call option available until 15 October 2025 for Ligado to buy out all remaining lease payment obligations to 2107 for a cash payment ranging between \$825m - \$968m.

For the year ended 31 December 2020, the Group recognised \$33.3m of revenue with nil operating costs (year ended 31 December 2019: \$0.2m and \$0.2m respectively). Given the level of uncertainty around the collection of future monies, the Group ceased to apply the IFRS15 five step model from Q2 2020 to Amendments 5 & 6 under which Ligado is obliged to make future payments. As a result, no further revenue has been recognised.

At 31 December 2020, deferred income of \$906.5m (2019: \$206.5m) was recorded on the balance sheet. \$206.5m represents services not yet performed relating to issues including interference resolution for which payment has already been received from Ligado. \$700m represents the upfront payment received pursuant to Amendment 5 & 6. At 31 December 2020, a receivable of \$17.9m (2019: \$35.0m) has been recorded on the balance sheet relating to the deferrals and interest receivable of \$2.0m (2019: \$3.9m). A 51% impairment has been recognised in 2020 in order to comply with IFRS9 and align with our conclusion that uncertainty remains around the collection of future monies. If Ligado failed to make remaining payments as they fall due, this default would release Inmarsat from its remaining obligations, which would trigger the recognition in the income statement of the remaining deferred income resulting in a net gain to the Group.

(d) Capitalisation of space segment assets and associated borrowing costs

The net book value of space segment assets is currently \$1,941.6m (2019: \$2,055.1m). There have been additions of \$0.9m in the year (2019: \$0.2m). The key judgements involved in the capitalisation of space segment assets and associated borrowings costs are:

- Whether the capitalisation criteria of the underlying IAS have been met
- Whether an asset is ready for use and as a result further capitalisation of costs should cease and depreciation should commence.
- Whether an asset is deemed to be substantially complete and as a result capitalisation of borrowing costs should cease.

(e) Proxy board arrangement

The Group has made key judgements in determining the appropriateness of consolidating Inmarsat Government Inc.

The U.S. Government element of Inmarsat's Government business unit is managed through the U.S. trading entity, Inmarsat Government Inc., a wholly-owned subsidiary of the Group. The business is managed through a Proxy agreement as required by the U.S. National Industrial Security Program ('NISP'). A Proxy agreement is an instrument intended to mitigate the risk of foreign ownership, control or influence when a foreign person owns, acquires or merges with a U.S. entity that has a facility security clearance under the NISP. The Proxy agreement conveys the foreign owner's voting rights to the Proxy Holders, comprised of the Proxy board. There are three Proxy holders who are U.S. citizens cleared and approved by the U.S. Defence Security Service ('DSS').

The Proxy holders have a fiduciary duty, and agree, to perform their role in the best interests of the Group (including the legitimate economic interest), and in a manner consistent with the national security interests of the U.S.

The DSS requires Inmarsat Government Inc. to enter into a Proxy agreement because it is indirectly owned by the Group and it has contracts with the Department of Defence which contain certain classified information. The Proxy agreement enables Inmarsat Government Inc. to participate in such contracts with the U.S. Government despite being owned by a non-U.S. corporation.

Under the Proxy agreement, the Proxy holders have the power to exercise all privileges of share ownership of Inmarsat Government Inc. In addition, as a result of the Proxy agreement, certain limitations are placed on the information which may be shared, and the interaction which may occur, between Inmarsat Government Inc. and other Group companies.

The Group maintains its involvement in Inmarsat Government Inc.'s activities through normal business activity and liaison with the Chair of the Proxy Board. Inmarsat Government Inc.'s commercial and governance activity is included in the business update provided in regular Executive reports to the Board. This activity is always subject to the confines of the Proxy regime to ensure that it meets the requirement that Inmarsat Government Inc. must conduct its business affairs without direct external control or influence, and the requirements necessary to protect the U.S. national security interest.

In accordance with IFRS 10 'Consolidated financial statements', an assessment is required to determine the degree of control or influence the Group exercises and the form of any control to ensure that the financial statement treatment is appropriate. On the basis of the Group's ability to affect the financial and operating policies of the entity, we have concluded that the Group meets the requirements of IFRS 10 in respect of control over the entity and, therefore, consolidates the entity in the Group's consolidated accounts. There have been no changes in circumstances which impact any of the key judgements made by the Group.

5. Segmental information

The Group have identified the provision of global mobile satellite communications services to customers around the world as the only operating segment. The Board of Directors review the Group's financial reporting and approves those proposals for the allocation of the Group's resources and have therefore been identified as the chief operating decision makers. The main sources of financial information used by the Board of Directors in assessing the Group's performance and allocating resources are:

Financial statements

- Revenue by four channels to market namely:
- Maritime, focusing on worldwide commercial maritime services.
- Government, which consists of U.S. Government, focusing on U.S. civil and military government services and Global Government, focusing on worldwide civil and military government services.
- Aviation, focusing on commercial, business and general aviation services.
- Enterprise, focusing on worldwide energy, industry, media, carriers, and M2M services.
- These four channels to market are supported by 'Central Services' which includes satellite operations and backbone
 infrastructure and any income that is not directly attributable to a business unit such as Ligado.
- Costs, EBITDA and operating profit at a Group level.
- Cash capital expenditure at a Group level.

Segment results 2020	Note	Maritime \$m	Government \$m	Aviation \$m	Enterprise \$m	services \$m	Total \$m
Revenue		490.6	442.8	178.2	113.5	13.7	1,238.8
Ligado revenue		_	_	_	_	33.3	33.3
Total revenue		490.6	442.8	178.2	113.5	47.0	1,272.1
Net operating costs							(573.6)
EBITDA							698.5
Depreciation and amortisation	6						(673.0)
Other ¹							(9.5)
Operating profit							16.0
Cash capital expenditure							287.9
Financing costs capitalised in the cost of qualifying assets	9						63.6
Cash flow timing ²							(13.3)
Goodwill adjustment	14						19.8
Total capital expenditure							358.0

- 1 Other relates to loss on disposal of assets of \$3.2m, impairment losses of \$10.5m, and the share of profit from associates of \$4.2m.
- 2 Cash flow timing represents the difference between accrued capex and the actual cash flows.

Segment results 2019	Note	Maritime \$m	Government \$m	Aviation \$m	Enterprise \$m	Central services \$m	Total \$m
Revenue		34.8	31.4	18.4	8.4	0.4	93.4
Ligado revenue		_	_	_	_	_	_
Total revenue		34.8	31.4	18.4	8.4	0.4	93.4
Net operating costs							(152.2)
EBITDA							(58.8)
Depreciation and amortisation	6						(55.5)
Other ¹							0.6
Operating loss							(113.7)
Cash capital expenditure							90.3
Financing costs capitalised in the cost of qualifying assets	9						6.6
Cash flow timing ²							(47.1)
Total capital expenditure							49.8

1 Other relates to the share of profit from associates (\$0.6m).

Directors' report

2 Cash flow timing represents the difference between accrued capex and the actual cash flows.

	At 31 December 2020 \$m	At 31 December 2019 \$m
Timing of revenue recognition	¥	Ψ…
At a point in time	48.5	7.2
Overtime	1,223.6	86.2
	1,272.1	93.4

Segmental analysis by geography

The Group's operations are located in the geographical regions listed below. Revenues are allocated to countries based on the billing address of the customer. For wholesale customers, this is the distribution partner who receives the invoice for the service, and for retail customers this is the billing address of the customer for whom the service is provided. Assets and capital expenditure are allocated based on the physical location of the assets.

		2020		(restated) ¹
	Revenue s \$m	Non-current egment assets \$m	Revenue s \$m	Non-current egment assets \$m
United Kingdom	56.5	4,343.6	6.9	3,638.8
Rest of Europe	366.4	271.4	23.0	1,146.7
North America	528.8	48.6	38.5	70.9
Asia and Pacific	236.3	85.5	19.5	141.4
Rest of the world	84.1	1.4	5.5	3.1
Jnallocated ²	_	1,765.6	_	1,871.8
	1,272.1	6,516.1	93.4	6,872.7

- 1 The 2019 comparative information has been restated. A summary of these restatements made are provided in note 36.
- 2 Unallocated items relate to satellites which are in orbit.

Remaining performance obligations

The table below shows the remaining revenue to be derived from unsatisfied (or partially unsatisfied) performance obligations under non-cancellable contracts with customers at the end of the year.

	At 31 December 2020 \$m	
Within one year	380.8	505.0
Between two to four years	355.8	345.6
Five years and greater	268.0	242.5
	1,004.6	1,093.1

All other contracts are for periods of one year or less or are billed based on time incurred. As permitted under IFRS 15, the transaction price allocated to these unsatisfied contracts is not disclosed.

6. Operating profit

Costs are presented by the nature of the expense to the Group. Network and satellite operation costs comprise costs to third parties for network service contracts and services. A breakdown of employee benefit costs is given in note 7.

Operating profit is stated after charging the following items:

	Note	2020 \$m	2019 \$m
Depreciation of property, plant and equipment	13	417.2	34.9
Amortisation of intangible assets	14	244.4	19.6
Depreciation of right-of-use assets	15	11.4	1.0
Acquisition related costs		(0.2)	137.3
Loss on disposal of assets		3.2	_
Impairment ¹		10.5	_
Terminal and equipment costs		56.8	7.8
IT support		37.3	2.9
Cost of inventories recognised as an expense		61.6	6.6
Write downs of inventories recognised as an expense	19	8.4	1.8
Research costs expensed		6.9	1.2

¹ Relates to the impairment of \$2.7m of intangible assets and \$8.4m of tangible assets, offset by a reversal of \$0.6m.

Remuneration payable to the Group's auditor Deloitte LLP and its associates in the period is analysed below:

	2020 \$m	2019¹ \$m
Audit fees:		Ψ
Annual audit of the Company	0.2	0.2
Annual audit of subsidiary companies	1.1	0.9
Total audit fees	1.3	1.1
Audit-related assurance services ²	_	0.1
Total audit and audit-related fees	1.3	1.2
Other services	0.1	0.1
Total non-audit fees	0.1	0.1
Total auditor's remuneration	1.4	1.3

¹ Fees paid for audit is related to whole year of 2019, including pre acquisition period.

7. Employee benefit costs

	Note	\$m	\$m
Wages and salaries		247.7	21.5
Social security costs		20.2	3.4
Defined contribution pension plan costs		11.9	0.9
Defined benefit pension plan costs ¹	28	0.4	0.1
Post-employment benefits costs	28	0.1	_
Total employee benefit costs		280.3	25.9

¹ Defined benefit pension plan costs and post-employment benefits costs includes current service cost (see note 28).

² Fees paid for audit-related assurance services were \$nil in 2020 (2019: relates to half year and quarterly reviews of the Group's Interim financial statements).

Employee numbers

The average monthly number of employees (including the Executive Director) employed is as follows:

By activity:	2020	2019
Operations	915	938
Sales and marketing	361	363
Development and engineering	240	236
Administration	396	411
	1,912	1,948
By segment:		
Maritime	129	122
Government	192	191
Enterprise	71	77
Aviation	206	217
Central services	1,314	1,341
	1,912	1,948

The employee headcount numbers presented above refer to permanent full time and part time employees and exclude contractors and temporary staff. Employee benefit costs of \$9.2m (2019: \$1.3m) relating to contractors and temporary staff have been included in the cost table above.

8. Key management compensation

The Group's Executive and Non-Executive Directors are the key management personnel of the business. Details of the total amounts earned during the year are as follows:

	2020 \$m	2019 \$m
Short-term benefits	2.1	0.8
	2.1	0.8

In the current year, no Director has been a member of the Group's defined contribution pension plan.

9. Net financing costs

	2020 \$m	2019 \$m
Bank interest receivable and other interest	(2.8)	(4.9)
Pension and post-retirement liability finance income	(1.0)	(0.6)
Total financing income	(3.8)	(5.5)
Interest on Senior Notes and credit facilities	244.3	40.6
Interest on Convertible Bonds	_	(5.7)
Amortisation of debt issue costs	13.9	17.5
Amortisation of discount on Senior Notes due 2022	1.5	1.0
Interest on lease obligations	2.3	0.2
Other interest	4.5	12.0
Financing costs	266.5	65.6
Less: Amounts capitalised in the cost of qualifying assets	(63.6)	(6.6)
Financing costs excluding derivative adjustments	202.9	59.0
Change in fair value of derivative liability component of the 2023 Convertible Bonds	(0.2)	_
Net financing costs	198.9	53.5

Borrowing costs capitalised in the cost of qualifying assets during the year are calculated by applying a capitalisation rate to expenditures on such assets. The average interest capitalisation rate for the period was 7.4% (2019: 0.7%).

O Taxation

The tax charge for the year recognised in the income statement:

Total tax credited directly to other comprehensive income

Current tax:	2020 \$m	(restated) ¹ \$m
Current period	23.5	(1.8)
Adjustments in respect of prior periods	(28.1)	_
Total current tax	(4.6)	(1.8)
Deferred tax:		
Origination and reversal of temporary differences	(60.8)	(8.8)
Adjustments due to reduction in corporation tax rates	71.5	0.4
Adjustments in respect of prior periods	26.7	_
Total deferred tax	37.4	(8.4)
Total taxation charge/(income)	32.8	(10.2)

¹ The 2019 comparative information has been restated. A summary of these restatements made are provided in note 36.

The table below/above explains the differences between the expected tax expense, being the Group's profit multiplied by the UK tax rate, and the Group's total tax expense. The UK rate is used on the basis that this is our principal operating jurisdiction. The effective tax rate is 17.9% (2019 restated: 6.1%) and is also reconciled below:

	2020 \$m	2019 (restated)¹ \$m
Loss before tax	(182.9)	(167.2)
Income tax at 19.0%	(34.7)	(31.8)
Differences in overseas tax rates	0.9	(1.1)
Adjustments in respect of prior periods	(1.4)	_
Adjustments due to increase in corporation tax rates	71.5	_
Impact of UK patent box regime	(6.3)	(0.4)
Impact of prior year losses not previously recognised	(0.8)	(1.2)
Impact of current temporary difference not recognised	1.1	6.9
Other non-deductible expenses/non-taxable income	2.5	17.4
Total taxation charge/(income)	32.8	(10.2)
1 The 2019 comparative information has been restated. A summary of these restatements made are provided in note 3	86.	
Tax credited directly to other comprehensive income:		
	2020 \$m	2019 \$m
Deferred tax credit on re-measurement of pension assets and liabilities	5.5	_

11. Net foreign exchange gain

Total foreign exchange gain		_	(0.4)
Other operating costs		0.7	0.2
Defined benefit plan and post-employment benefits	28	(0.7)	(0.6)
	Note	\$m	\$m

12. Dividends

During 2020 the Board did not declare an interim dividend (2019: \$nil). During 2020 no dividend was paid to Company shareholders (2019: \$nil).

13. Property, plant and equipment

	Freehold land and buildings \$m	Service equipment, fixtures and fittings \$m	Space segment \$m	Assets in the course of construction \$m	Total \$m
15 March 2019	_	_	_	_	_
Acquisition	12.7	361.0	2,082.6	1,022.5	3,478.8
Additions	_	10.0	0.2	20.2	30.4
Disposals	_	(0.8)	_	_	(0.8)
31 December 2019	12.7	370.2	2,082.8	1,042.7	3,508.4
Additions	_	18.2	0.9	233.1	252.2
Disposals	_	(35.0)	(92.2)	(0.1)	(127.3)
Impairments	_	_	(7.4)	_	(7.4)
Transfers	_	(2.6)	_	7.2	4.6
Transfers from assets in the course of construction	_	39.2	217.8	(257.0)	
31 December 2020	12.7	390.0	2,201.9	1,025.9	3,630.5
Accumulated depreciation:					
15 March 2019	_	_	_	_	_
Charge for the period	_	(7.2)	(27.7)	_	(34.9)
Disposals	_	0.4	_	_	0.4
31 December 2019	_	(6.8)	(27.7)	_	(34.5)
Charge for the period	(0.3)	(92.7)	(324.2)	_	(417.2)
Disposals	_	26.5	91.9	_	118.4
Impairments	_	(0.7)	(0.3)	_	(1.0)
Transfers	_	2.0	_	_	2.0
31 December 2020	(0.3)	(71.7)	(260.3)	_	(332.3)
Net book amount at 31 December 2019	12.7	363.4	2,055.1	1,042.7	3,473.9
Net book amount at 31 December 2020	12.4	318.3	1,941.6	1,025.9	3,298.2

Depreciation of property, plant and equipment is charged using the straight-line method over the estimated useful lives, as follows:

Space segment assets:

	- Satellites	13–15 years
	- Other space segment, including ground infrastructure	5-12 years
_	Fixtures and fittings, and services-related equipment	3-15 years
_	Buildings	50 years

Freehold land is not depreciated. At 31 December 2020, the Group was carrying certain freehold land and buildings with a net book value of \$12.7m (2019: \$12.7m). Had they been revalued on a market basis, their carrying amount at 31 December 2020 would have been \$12.7m (2019: \$12.7m). Market valuation is based on the Directors' best estimates.

In 2020, the Group received government grants in relation to the purchase and construction of certain assets. The grants have been deducted from the cost of the relevant asset to arrive at the carrying amount. Government grants received in 2020 were \$11.1m (2019: \$0.8m).

14. Intangible assets

	Goodwill \$m	Trademarks \$m	Software \$m	Terminal development and network access costs \$m	Customer rela- tionships \$m	Other \$m	Total \$m
15 March 2019	_	_	_	_	_	_	_
Acquisition ¹	855.6	160.5	280.2	39.0	1,654.2	274.5	3,264.0
Additions	_	_	14.5	3.3	_	1.6	19.4
31 December 2019 (restated) ¹	855.6	160.5	294.7	42.3	1,654.2	276.1	3,283.4
Additions	19.8	_	55.1	18.8	_	12.1	105.8
Disposals	_	_	(11.0)	(0.2)	_	(0.7)	(11.9)
Impairments	_	_	(1.3)	(1.2)	_	-	(2.5)
Transfers	(7.0)	_	(3.1)	(0.1)	_	5.6	(4.6)
31 December 2020	868.4	160.5	334.4	59.6	1,654.2	293.1	3,370.2
Accumulated amortisation:							
15 March 2019	_	_	_	_	_	_	_
Charge for the period	_	(0.5)	(4.0)	(2.2)	(11.0)	(1.9)	(19.6)
31 December 2019 (restated) ¹	_	(0.5)	(4.0)	(2.2)	(11.0)	(1.9)	(19.6)
Charge for the period	_	(6.4)	(58.1)	(19.4)	(137.9)	(22.6)	(244.4)
Disposals	_	_	11.0	_	_	0.7	11.7
Impairments	_	_	(0.4)	0.2	_	_	(0.2)
Transfers	_	_	_	_	_	(2.0)	(2.0)
31 December 2020	_	(6.9)	(51.5)	(21.4)	(148.9)	(25.8)	(254.5)
Net book amount at 31 December 2019 (restated) ¹	855.6	160.0	290.7	40.1	1,643.2	274.2	3,263.8
Net book amount at 31 December 2020	868.4	153.6	282.9	38.2	1,505.3	267.3	3,115.7

 $^{1\ \ \, \}text{The 2019 comparative information has been restated}. \, \text{A summary of these restatements made are provided in note 36}.$

Financial statements

Goodwill represents the excess of consideration paid on an acquisition over the fair value of the identifiable assets, liabilities and contingent liabilities acquired at the date of acquisition. In line with IFRS-3, the 2020 adjustments to goodwill relates to the finalisation of the acquisition completion period. Specifically, the recognition of an expected credit loss provision on the outstanding Ligado receivable, relating to deferrals (refer note 4), along with an adjustment to other intangible assets. Trademarks are being amortised on a straight-line basis over their estimated useful lives, which are between seven and twenty years.

Software includes the Group's billing system and other internally developed operational systems and purchased software, which are being amortised on a straight-line basis over its estimated useful life of three to eight years.

The Group capitalises costs associated with the development and enhancement of user terminals and associated network access costs as intangible assets and amortises these over the estimated sales life of the related services, which range from three to ten years.

Customer relationships acquired in connection with acquisitions are being amortised over the expected period of benefit of between twelve and fourteen years, using the straight-line method.

Other consists of orbital slots, licences, spectrum rights and unallocated launch slots. Orbital slots and licences relate to the Group's satellite programmes, and each individual asset is reviewed to determine whether it has a finite or indefinite useful life. Orbital slots are amortised over the useful life of the satellite occupying them. Unallocated launch slots are not amortised until allocated to a satellite asset where they are re-classed to Property, Plant and Equipment and depreciated in-line with Group policy discussed in note 2.

As at December 2020, the Group has no indefinite useful life intangible assets, other than Goodwill.

Government grants received in 2020 were \$3.3m (2019: \$0.3m). The grants have been deducted from the cost of the relevant asset to arrive at the carrying amount.

Annual impairment review: Goodwill

Impairment reviews of goodwill are performed at the level of the Group's cash-generating units ('CGUs'). The Group as a whole has been determined to be the most appropriate CGU as goodwill is monitored at the operating segment level.

The recoverable amount of the CGU has been determined based on value in use calculations. The key assumptions used by management in these calculations are the cash flow projections, long-term growth rate and discount rate. Further information on the annual impairment review can be found in note 4.

15. Leases Right of use assets

The right-of-use assets for the Group's property and vehicle leases are presented in the table below.

	\$m	\$m	\$m
Net carrying amount:			
15 March 2019	_	_	_
Acquisition	50.8	0.1	50.9
Additions and changes in terms	0.2	0.2	0.4
Depreciation charge	(0.9)	(0.1)	(1.0)
31 December 2019	50.1	0.2	50.3
Additions	0.4	0.4	0.8
Changes in terms	1.5	0.2	1.7
Depreciation charge	(11.1)	(0.3)	(11.4)
31 December 2020	40.9	0.5	41.4

Two property leases and four vehicle leases expired in the current year. The Group does not hold options to purchase any leased assets for a nominal amount at the end of the lease term.

The Group expenses short-term leases and low-value assets as incurred which is in accordance with the recognition exemption in IFRS 16. Expenses for short-term leases and low-value assets were less than \$0.1m (2019: less than \$0.1m) for the year. As at 31 December 2020, the Group is committed to \$0.1m (2019: \$0.1m) of short-term leases and low-value assets.

In the period, The Group received \$0.3m (2019: \$0.1m) in relation to income from the subleasing of right-of-use assets.

Lease liabilities

Lease liabilities are calculated at the present value of the lease payments that are not paid at the commencement date. The Group's lease liabilities as of 31 December 2020 comprise the transition of existing contracts, as well as contracts entered into during the financial year 2020.

The average lease term of the Group's property and vehicle leases is 3.5 and 2.6 years respectively (2019: 3.7 and 1.3 respectively). The maturity profile of the Group's leases is shown in the table below:

At 31 December 2020	Property \$m	Vehicles \$m	Total \$m
Within one year	11.1	0.1	11.2
Between two to five years	37.7	0.6	38.3
Greater than five years	5.1	_	5.1
	53.9	0.7	54.6
At 31 December 2019	Property \$m	Vehicles \$m	Total \$m
Within one year	10.8	0.2	11.0
Between two to five years	45.2	0.1	45.3
Greater than five years	6.1	_	6.1
	62.1	0.3	62.4

For the year ended 31 December 2020, the weighted average discount rate applied was 3.9% (2019: 3.4%). Interest rates are fixed at the contract date. All leases are on a fixed repayment basis and no arrangements have been entered into for contingent rental payments.

The total cash flow relating to all lease obligations in year was \$10.6m (2019: \$2.4m) with lease obligations denominated in various currencies. Total lease interest paid was \$2.3m (2019: \$0.2m).

The Group does not face a significant liquidity risk with regard to its lease liabilities. The Group's obligations are secured by the lessors' title to the leased assets for such leases.

16. Investments

At 31 December 2020 \$m	At 31 December 2019 \$m
Interest in associates 22.0	20.0
Other investments 1.1	1.1
Total investments 23.1	21.1

Interest in associates represents the Group's investments which have been treated as associates and have all been accounted for using the equity method of accounting. Individually, all of the investments in associates are deemed to be immaterial and as a result the associates' assets, liabilities, revenues and profits have not been presented.

Other investments represent the Group's investment in Actility S.A. which was made on 5 April 2017 and is accounted for as fair value through profit and loss.

Cash dividends received from the associates for the period ended 31 December 2020 total \$2.2m (2019: \$nil). The Group's aggregate share of its associates' profits for the period is \$4.2m (2019: \$0.6m) and has been recognised in the income statement.

17. Cash and cash equivalents

Cash and cash equivalents include cash in hand, deposits held on call with banks, other short-term highly liquid investments with original maturities of three months or less.

	At	At
	31 December	31 December
	2020	2019
	\$m	\$m
Cash at bank and in hand	250.4	159.3
Cash and cash equivalents	250.4	159.3

At 31 December 2020, the Group has \$688.0m of cash held in short-term deposits with an original maturity of between four to twelve months (2019: \$nil), along with \$7.0m held as restricted cash (2019: \$0.9m). Restricted cash is held in escrow and relates to the Speedcast asset acquisition, as disclosed in note 35.

18. Trade and other receivables

Directors' report

	At 31 December 2020	At 31 December 2019
Current:	\$m	\$m
Trade receivables and contract assets	215.0	253.6
Other receivables	24.2	39.1
Accrued income	8.3	11.2
Prepayments	21.2	24.4
Total trade and other receivables	268.7	328.3
Non-current:		
Defined benefit pension asset	3.5	29.6
Other receivables	3.6	4.8
Total other receivables	7.1	34.4

The Group applies the simplified approach under IFRS 9 for the impairment of receivables and contract assets. A provisioning matrix based on internal debtor credit ratings has been used in order to calculate the lifetime loss allowances for each grouping.

Debtors have been grouped based on ageing and each debtor's internal credit rating. This rating is a measure from A to E (with E being the highest risk of default) and considers the debtors financial strength, history and magnitude of past defaults, personal credit history with the Group and the associated level of sovereign and market risk. The information used in assigning ratings is both historical and forward looking as regular contact with debtors is maintained to understand if there is any additional risk forecast. Specific allowances are made to reflect any additional risk identified.

The table below presents the lifetime expected credit losses for trade receivables within each debtor category. No loss allowance has been recognised for other receivables and accrued income.

Financial statements

	rating A \$m	rating B \$m	rating C \$m	rating D/E \$m	Total \$m
Carrying value of trade receivables (gross) ¹	6.5	156.5	66.5	49.0	278.5
Lifetime ECL	_	2.1	5.2	1.6	8.9
Specific allowances	_	_	7.8	19.8	27.6
Group loss allowance	_	2.1	13.0	21.4	36.5
1 This is presented gross of credit note allowances of \$27.0m.					
	Internal rating A \$m	Internal rating B \$m	Internal rating C \$m	Internal rating D/E \$m	2019 Total \$m
Carrying value of trade receivables (gross) ¹	38.7	159.5	111.8	2.0	312.0
Lifetime ECL	0.2	3.0	6.8	1.7	11.7
Specific allowances	_	_	17.1	_	17.1
Group loss allowance	0.2	3.0	23.9	1.7	28.8

¹ This is presented gross of credit note allowances of \$29.6m.

The Group's trade and other receivables are stated after impairments. Movements during the year in the Group loss allowance were as follows:

	2020 \$m	2019 \$m
At 1 January/15 March	28.8	_
Acquisition	_	36.0
Charged in the year	24.3	4.3
Ligado charge for the year	19.8	_
Utilised in the year	(28.9)	(2.0)
Released in the year	(7.5)	(9.5)
At 31 December ¹	36.5	28.8

¹ The maturity of the Group's provision for uncollectable trade receivables for the period ended 31 December 2020 is \$2.2m current, \$0.9m between one and 30 days overdue, \$4.0m between 31 and 120 days overdue and \$29.4m over 120 days overdue (2019: \$4.0m current, \$2.7m between one and 30 days overdue, \$12.6m between 31 and 120 days overdue and \$9.5m over 120 days overdue).

19. Inventories

	At 31 December 2020 \$m	At 31 December 2019 \$m
Finished goods	35.9	38.4
Work in progress	1.0	0.8
Total inventories	36.9	39.2

The Group's inventories are stated after allowances for obsolescence. Movements in the allowance during the year were as follows:

	At	At
	31 December	31 December
	2020 \$m	2019 \$m
At 1 January/15 March	17.4	_
Acquisition	_	19.2
Charged to the allowance in respect of the current year	7.2	_
Released in the year	(8.4)	(1.8)
At 31 December	16.2	17.4

20. Net borrowings

		At 31 December 2020			At 31 I	December 2019
	Amount \$m	Deferred finance costs \$m	Net balance \$m	Amount \$m	Deferred finance costs \$m	Net balance \$m
Current:						
Senior Notes due 2022	_	_	_	1,012.6	(1.8)	1,010.8
- Net issuance discount	_	_	_	(1.5)	_	(1.5)
Convertible Bonds due 2023	_	_	_	1.2	_	1.2
Term loan	17.5	_	17.5	5.4	_	5.4
Total current borrowings	17.5	_	17.5	1,017.7	(1.8)	1,015.9
Non-current:						
Senior Notes due 2026	2,075.0	(14.0)	2,061.0	2,075.0	(19.1)	2,055.9
Term loan	1,719.4	(91.5)	1,627.9	710.3	(35.9)	674.4
Total non-current borrowings	3,794.4	(105.5)	3,688.9	2,785.3	(55.0)	2,730.3
Total borrowings	3,811.9	(105.5)	3,706.4	3,803.0	(56.8)	3,746.2
Cash and cash equivalents	(250.4)	_	(250.4)	(159.3)	_	(159.3)
Short term deposits	(688.0)	_	(688.0)	_	_	_
Net borrowings	2,873.5	(105.5)	2,768.0	3,643.7	(56.8)	3,586.9

Senior Notes due 2022

On 4 June 2014, the Group issued \$1.0bn of 4.875% Senior Notes due 15 May 2022. The aggregate gross proceeds were \$992.1m, net of \$7.9m issuance discount. The Notes were fully redeemed on 12 February 2020.

Financial statements

Convertible bonds

On 9 September 2016, the Group issued \$650m of 3.875% Convertible Bonds due 9 September 2023. The bonds were convertible into ordinary shares of the Company and had a 3.875% pa coupon payable semi-annually and a yield to maturity of 3.681%. As a result of the acquisition in the prior year, 99.8% of the convertible bonds issued were cancelled with the remaining bonds repaid and cancelled in 2020.

Senior revolving credit facility

On 12 December 2019, the Group signed a new five-year \$700m revolving credit facility ('Senior Revolving Credit Facility'). Advances in U.S. dollar under the facility bear interest at a rate equal to the applicable USD LIBOR, plus a margin of between 3.0% and 3.5% determined by reference to the ratio of Senior Secured First Lien Net Leverage. At 31 December 2020, there were no drawings under the Senior Revolving Credit Facility.

Senior Notes due 2026

On 7 October 2019, the Group issued \$2.075bn of 6.75% Secured Senior Notes due 1 October 2026. The aggregate gross proceeds were \$2,055.3bn, net of \$19.7m issuance discount.

Term loan

On 12 December 2019, the Group entered into a \$1.75bn Term Facility with Barclays Bank PLC acting as administrative and collateral agent. As at 31 December 2020 the Group had drawn down \$1.74bn which is repayable in quarterly installments over 7 years. The credit agreement will mature in 2026. Drawings under this credit agreement incur interest at a variable rate of LIBOR +4.5%. In line with the IBOR interest rate benchmark reform, the Group is working with its counterparties to determine appropriate alternative benchmarks. All Financial instruments with a reference rate linked to LIBOR are exposed to IBOR reform. Therefore, as at 31 December 2020 this would impact financial instruments with a value of \$1.7bn.

Effective interest rate

The Directors consider the carrying value of borrowings, other than the Senior Notes and Term Loan to approximate to their fair value (see note 31). The effective interest rates at the balance sheet dates were as follows:

Effective interest rate %	2020	2019
Bank overdrafts	4.5%	6.6%
Senior Notes due 2022	5.2%	5.2%
Senior Notes due 2026	7.0%	7.0%
Term loan	6.0%	7.3%

Reconciliation of movements in liabilities to cash flows arising from financing activities:

	At 31 December 2019 \$m	Acquisition \$m	Drawdowns and repayments \$m	Cash flows \$m	Transfers¹ \$m	Interest expense \$m	Arrangement cost amortisation \$m	Other cash movements \$m	At 31 December 2020 \$m
Short-term borrowings	1,014.7	_	(1,018.0)	(15.2)	17.5	8.5	3.3	6.7	17.5
Long-term borrowings	2,730.3	_	966.2	(232.4)	(17.5)	233.4	9.9	(1.0)	3,688.9
Convertible Bond ²	1.8	_	(1.6)	_	_	(0.2)	_	_	_
Total liabilities from									
financing activities	3,746.8	_	(53.4)	(247.6)	_	241.7	13.2	5.7	3,706.4
	At 15 March 2019 \$m	Acquisition \$m	Drawdowns and repayments \$m	Cash flows \$m	Transfers ¹ \$m	Interest expense \$m	Arrangement cost amortisation \$m	Other cash movements \$m	At 31 December 2019 \$m
Short-term borrowings	_	122.2	(122.2)	(0.7)	1,014.7	_	_	0.7	1,014.7
Long-term borrowings	_	1,685.6	2,048.4	(6.8)	(1,014.7)	40.6	11.0	(33.8)	2,730.3
Long term borrowings									
Convertible Bond ²	_	987.5	(990.1)	_	_	_	4.4	_	1.8

- 1 Transfers comprise debt maturing from long-term to short-term borrowings.
- 2 Includes derivative liability component.

21. Trade and other payables

31 December 20	20 2019
· · · · · · · · · · · · · · · · · · ·	m \$m
Current:	
Trade payables 98	138.9
Other taxation and social security payables 5	3 21.5
Other payables 4	2 5.3
Accruals 93	6 117.3
Deferred income ¹ 1,00	.1 300.1
Total trade and other payables 1,202	3 583.1
Non-current:	
Other payables	3 1.8
Defined benefit pension and post-employment liability	5 14.0
Total other payables	8 15.8

¹ The deferred income balance includes \$906.5m (2019: \$206.5m) relating to payments received from Ligado Networks (refer note 4).

The Directors consider the carrying value of trade and other payables to approximate to their fair value.

Deferred income

Deferred income represents obligations to transfer goods or services to a customer for which the entity has received consideration and is therefore considered a contract liability. The Group has recognised the following movements in deferred income throughout the year:

	2020 \$m	2019 \$m
At 1 January/15 March	300.1	
Acquisition	_	306.9
Contract liability raised in the year	1,121.9	27.3
Contract liability utilised in the year	(420.9)	(34.1)
At 31 December 2020	1,001.1	300.1

22. Provisions

Movements in the Group's provisions were as follows:

	Current provisions \$m	Non-current provisions \$m	Total \$m
At 15 March 2019	_	_	_
Acquisition	12.9	8.4	21.3
Charged in respect of current period	0.2	0.6	0.8
Utilised in current period	(8.9)	(2.5)	(11.4)
At 31 December 2019	4.2	6.5	10.7
Charged in respect of current period	14.2	0.4	14.6
Utilised in current period	(2.8)	(1.0)	(3.8)
At 31 December 2020	15.6	5.9	21.5

The Group's current provisions includes a \$3.0m (2019: \$1.1m) contract obligation and an \$11.1m (2019: \$2.2m) restructuring provision. Non-current provision includes \$2.4m (2019: \$2.4m) one-off Aviation contractual charges, \$1.0m (2019: \$1.1m) deferred salary provision and \$0.8m (2019: \$nil) HMRC launch costs provision. Non-current provisions are expected to be utilised within 2-5 years.

23. Current and deferred taxation

The current asset of \$3.5m and the current tax liability of \$171.5m (2019: \$4.5m and \$193.6m) represent the tax receivable and payable in respect of current and prior periods, less amounts paid.

Recognised deferred tax assets and liabilities

Deferred tax assets and liabilities (prior to the offsetting of balances within the same jurisdiction as permitted by IAS 12) for the year are shown below:

	At 31 December 2020			A	At 31 December 20	19 (restated)¹
	Assets \$m	Liabilities \$m	Net \$m	Assets \$m	Liabilities \$m	Net \$m
Property, plant and equipment and intangible assets	(3.0)	637.3	634.3	_	591.9	591.9
Borrowing costs capitalised in the cost of qualifying assets	_	64.8	64.8	_	50.2	50.2
Provisions	(8.1)	_	(8.1)	(10.4)	_	(10.4)
Other ²	(46.5)	_	(46.5)	(9.4)	0.2	(9.2)
Share-based payments	_	_	_	(0.4)	_	(0.4)
Tax losses	(43.0)	_	(43.0)	(52.2)	_	(52.2)
Net deferred tax liabilities	(100.6)	702.1	601.5	(72.4)	642.3	569.9

- 1 The 2019 comparative information has been restated. A summary of these restatements made are provided in note 36.
- 2 Other relates to pensions and corporate interest restrictions.

Deferred income tax assets and liabilities are offset when there is a legally enforceable right to offset current tax assets against current tax liabilities and when the deferred income taxes relate to the same fiscal authority.

The value of deferred income tax assets and liabilities included in the net deferred income tax balance is shown below:

		At 31 December 2019 (restated) ¹ \$m
Deferred tax assets	(30.0)	(29.2)
Deferred tax liabilities	631.5	599.1
Net deferred tax liabilities	601.5	569.9

1 The 2019 comparative information has been restated. A summary of these restatements made are provided in note 36.

Movement in temporary differences during the period:

	Recognised in other At 1 January Recognised comprehensive 31 D 2020 in income income \$m \$m \$m	At 1 January Recognised com	in other At 1 January Recognised comprehensive	At 31 December
				2020 \$m
Property, plant and equipment and intangible assets	591.9	42.4	_	634.3
Borrowing costs capitalised in the cost of qualifying assets	50.2	14.6	_	64.8
Provisions	(10.4)	2.3	_	(8.1)
Other ¹	(9.2)	(31.8)	(5.5)	(46.5)
Share-based payments	(0.4)	0.4	_	_
Tax losses	(52.2)	9.2	_	(43.0)
Total	569.9	37.1	(5.5)	601.5

1 Other relates to pensions and corporate interest restrictions.

	At 15 March 2019 \$m	Acquisition \$m	Recognised in income \$m	At 31 December 2019 (restated) ¹ \$m
Property, plant and equipment and intangible assets	_	569.8	22.1	591.9
Borrowing costs capitalised in the cost of qualifying assets	_	43.0	7.2	50.2
Provisions	_	(9.4)	(1.0)	(10.4)
Other ²	_	(5.2)	(4.0)	(9.2)
Share-based payments	_	(0.4)	_	(0.4)
Tax losses	_	(19.5)	(32.7)	(52.2)
Total	_	578.3	(8.4)	569.9

- 1 The 2019 comparative information has been restated. A summary of these restatements made are provided in note 36.
- 2 Other relates to pensions and corporate interest restrictions.

Total unprovided deferred tax assets:

	At	At
31 Dece	mber 2020 \$m	31 December 2019 \$m
Unused income tax losses	0.1)	(0.8)
Unused capital losses (3	7.9)	(34.6)
Total (38	3.0)	(35.4)

Deferred tax assets are recognised to the extent there is probable utilisation of the underlying temporary difference using existing tax laws and forecasts of future taxable profits based on Board-approved business plan forecasts.

Total unprovided deferred tax assets in respect of unused tax losses are \$38.0m (2019: \$35.4m). Of this amount, \$0.1m (2019: \$0.8m) relates to income tax losses and \$37.9m (2019: \$34.6m) relates to capital losses.

Overseas dividends received are largely exempt from UK tax but may be subject to foreign withholding taxes. The unrecognised gross temporary difference in respect of the unremitted earnings of those overseas subsidiaries affected by such taxes is \$nil (2019: \$nil), resulting in a deferred tax liability of \$nil (2019: \$nil).

The unrecognised gross temporary difference in respect of the investments in associates is \$2.2m (2019: \$nil), resulting in an unrecognised deferred tax liability of \$0.7m (2019: \$nil).

On 3 March 2020 the UK Government announced their intention to increase the headline rate of tax from 19% to 25% from April 2023. UK deferred tax has been recognised in the accounts at a rate of 19% on the basis that this is the substantively enacted rate at 31 December 2020. If the full deferred tax balance was to be revalued to 25% at the year-end it is expected to increase the net deferred tax liability by \$199.6m.

24. Reconciliation of cash generated from operations

Reconciliation of profit for the period to cash generated from operations:

	2020 \$m	2019 (restated) \$m
Loss for the period	(215.7)	(157.0)
Adjustments for:		
Taxation charge/(income)	32.8	(10.2)
Financing costs	202.9	59.0
Financing income	(3.8)	(5.5)
Change in fair value of derivative	(0.2)	_
Operating profit/(loss)	16.0	(113.7)
Depreciation and amortisation	673.0	55.5
Loss on disposal of assets	3.2	_
Impairment loss	10.5	_
Share of profit of associates	(4.2)	(0.6)
EBITDA	698.5	(58.8)
Dividends received from associates	2.2	_
Non-cash employee benefits costs	0.2	_
Non-cash foreign exchange movements	0.9	(0.4)
Changes in net working capital:		
(Increase)/Decrease in restricted cash ²	(6.1)	1.9
Decrease in trade and other receivables	89.9	0.3
Decrease/(Increase) in inventories	2.3	(0.1)
Increase in trade and other payables	589.4	46.7
Increase/(Decrease) in provisions	10.8	(10.4)
Cash generated from operations	1,388.1	(20.8)

- $1\ \ \text{The 2019 comparative information has been restated.}\ A\ \text{summary of these restatements made are provided in note 36}.$
- 2 At 31 December 2020, the Group had \$7.0m (2019: \$0.9m) of restricted cash on the balance sheet. This relates to the Speedcast asset purchase, as disclosed in note 35.

25. Share capital

	At 31 December 2020 \$m	At 31 December 2019 \$m
Authorised:	ΨIII	ΨΠ
2,361,467,197 ordinary shares of \$1 each (2019: 2,349,869,354 of \$1 each)	2,361.5	2,349.9
Allotted, issued and fully paid:		
2,361,467,197 ordinary shares of \$1 each (2019: 2,349,869,354 of \$1 each)	2,361.5	2,349.9

During the year ended 31 December 2020, 11,597,843 ordinary shares (at \$1.00 each) were authorised, allotted, and issued by the Company. All shares are fully paid.

26. Reserves

During 2020 the Group adopted IFRS 9 for hedge accounting, which is accounted for prospectively. This did not have a material impact on the recognition and measurement of hedge accounted for items. However, IFRS 9 does require the separate valuation for foreign currency basis, where the changes in the fair value of currency basis are recognised as a separate component of equity, being the cost of hedging reserve, in other comprehensive income.

Financial statements

There are no gains and losses reclassified from equity included within the income statement for the period ended 31 December 2020 (2019: \$nil).

Gains and losses relating to the effective portion of cash flow hedges are recognised in other comprehensive income and accumulated in the cash flow hedge reserve. When a hedged item is recognised in the income statement the cumulative deferred gain or loss accumulated in other comprehensive income and the cash flow hedge reserve is reclassified to the income statement. When a hedged item is recognised as a non-financial asset or liability in the balance sheet the accumulated gain or loss is removed from the cash flow hedge reserve and included directly in the initial cost of the asset or liability.

The cost of hedging reserve includes the effects of the following:

- Changes in fair value of the time value of option when only the intrinsic value of the option is designated as the hedging instrument;
- Changes in fair value of the forward element of a forward contract; and,
- Changes in fair value of the foreign currency basis spread of a financial instrument when the foreign currency basis spread of a financial instrument is excluded from the designation of that financial instrument as the hedging instrument (consistent with the Group's accounting policy to recognise non-designated component of foreign currency derivative in equity).

Cashflow and cost of hedging reserve:

	Cost of hedging reserve \$m	Foreign currency forwards \$m	Total hedge reserves \$m
Balance at 31 December 2019	_	(0.7)	(0.7)
Adjustment on adoption of IFRS 9	_	_	_
Balance at 1 January 2020	_	(0.7)	(0.7)
Add: change in fair value of hedging instrument recognised in OCI	_	0.7	0.4
Add: costs of hedging deferred and recognised in OCI in respect of the time value of options	(8.2)	_	(8.2)
Less: reclassified from OCI to profit or loss in respect of the time value of options	1.6	_	1.6
Less: gain on foreign currency basis on cash flow edges capitalised to tangible assets	_	0.4	0.4
Balance at 31 December 2020	(6.6)	0.4	(6.2)
Cash flow hedge reserve under the previously applicable IAS-39:			2019 \$m
Balance at 15 March			_
Gain recognised on cash flow hedges:			
Forward exchange contracts			(1.5)
Gains on cash flow hedges capitalised to tangible assets:			
Forward exchange contracts			0.8
Balance at 31 December			(0.7)

27. Employee share options and awards

During 2019, and on acquisition of the Group, the majority of existing share plans vested and an accelerated IFRS 2 charge of \$12.4m was recognised to reflect the fair value of the remaining life of each scheme. The share plans operated at the time of the acquisition were as follows:

- 1. an Executive Share Plan, being a Bonus Share Award which were fully vested in 2019, along with Performance Share Awards which were also accelerated and vested in 2019 to varying levels; and
- 2. a UK Sharesave Scheme and International Sharesave Scheme. Under the Sharesave plan rules, participant's had an option to exercise their share options on Court Sanction or in one of the 6 months after the acquisition date. If they had not exercised during this period then the options were lapsed. All options have now vested.
- 3. an Employee Stock Purchase Plan. Options were automatically vested pro rata to the participant's savings on acquisition.

During 2020, a new all-employee participation share plan was implemented. Employees globally receive participation units on a given date in each year they are employed. On an 'exit event of the existing investors' each participation unit is converted into a one off cash bonus, based on the increase in value delivered to the Company's investors. The Group has also implemented a cash LTIP to replace the previous, now vested, schemes. This is detailed below.

Cash Long-Term Incentive Plan (LTIP)

The cash LTIP is a senior management (excluding Executive management) remuneration scheme which runs over three years. A new LTIP is granted each year with a performance period from 1 January to 31 December. The performance conditions attached to the scheme are based on revenue growth over the three-year period and the aggregate Free cash flow over a three-year period with both having a 50% weighting. The maximum pay out under the scheme is 150% of salary.

The 2020 cash LTIP charge for the year is \$1.9m, bringing the accumulated cash LTIP provision to \$1.9m.

	Weighting	Threshold \$m	Target \$m	Maximum \$m
Objective				
Revenue	50%	1,456.0	1,574.0	1,692.0
Free cash flow	50%	723.0	773.0	823.0
	100%			

104 | Connect Bidco Ltd Annual Report 2020 Connect Bidco Ltd Annual Report 2020 | 105 Strategic report

Directors' report

Financial statements

Strategic report

Directors' report

Financial statements

Notes to the consolidated financial statements (continued)

28. Pensions and post-employment benefits

The Group operates pension schemes in each of its principal locations. The Group's pension plans are provided through both defined benefit schemes and defined contribution arrangements.

The Group has historically operated defined benefit pension schemes in the United Kingdom, regulated by the Pensions Regulator, and The Netherlands, Germany and Indonesia. The Group's principal defined benefit pension plan was the Inmarsat Global scheme, which was a UK funded scheme with assets held in a separate fund administered by a corporate trustee. The scheme is closed to new employees and the Company closed the defined benefit plan to future accruals during 2017. The trustee is required by law to act in the interest of the fund and of all relevant stakeholders in the scheme.

On 1 January 2020, the Trustees of The Netherlands pension scheme terminated the plan by closing the plan for new accruals. Starting from 2020, employees of this plan participate in a new defined contribution scheme based on individual investments. After termination, Inmarsat's obligations to the plan are limited to fund a deficit that may occur in case of a transfer of value of an individual former employee. This is not deemed to be material. This is known as 'buy-out'. The buy-out has resulted in the de-recognition of the Scheme's assets and liabilities, with an actuarial income of \$0.8m recognised in the Group Income Statement.

During October 2020, the Trustees of the UK pension plan entered into a bulk annuity insurance contract with Aviva Life & Pensions UK Limited (Aviva), a UK insurance company authorised by the Prudential Regulation Authority and regulated by the Financial Conduct Authority in respect of the liabilities of the Inmarsat Global defined benefits scheme. This is known as a 'buy-in'. Under this policy Aviva undertakes, via the Plan, to pay the Plan's benefit obligations as they fall due. The insurer has paid cash into the scheme matching the benefits due to members. The Trustees retain the legal obligation for the benefits provided under the scheme. As the buy-in policy is a qualifying insurance asset, the fair value of the insurance policy is deemed to be the present value of the obligations that have been insured. The policy secured exactly matches the benefits due to scheme members under the scheme's Trust Deed and Rules, and the asset has therefore been set equal to the liabilities covered. Therefore, any future change in the valuation of the liabilities are matched by a corresponding movement in the valuation of the insurance asset. The buy-in has resulted in a re-measurement of the scheme's assets, with an actuarial loss recognised in the Group Statement of Comprehensive Income. Following the buy-in there is a net defined benefit asset of \$3.5m on the Balance Sheet reflecting the remaining assets held by the scheme.

Given the Group still holds the liability obligations under the Inmarsat Global defined benefit plan, this plan has been valued using the projected unit credit method with the valuation undertaken by professionally qualified and independent actuaries as at 31 December 2020. The results of the valuation, which have been updated for any material transactions and material changes in circumstances (including changes in market prices and interest rates) up to 31 December 2020, are set out below. There are no guaranteed minimum pension (GMP) benefits held under the scheme and there was therefore no impact to the liability as a result of the High Court ruling on 26 October 2018.

The Plan's investment in a bulk annuity policy represents a concentration risk with the annuity provider not making the required payments. The policy in place is governed by substantial insurance market solvency regulations and the Trustee has further mitigated this credit risk through careful choice of provider and contract terms. The Trustee recognises that the investment in the bulk annuity contract is illiquid. Additionally, the Plan is exposed to operational risk in relation to the buy-in with the insurance company, as it is the insurer that is taking on the majority of risks in relation to the Plan's defined benefit liabilities.

There have been no plan amendments, curtailments or settlements since the previous year end that we have been made aware of, other than the buy-in disclosure above. The plan closed to future DB accrual with effect from 1 April 2017.

The Group also provides post-employment benefits for some of its employees. The Group's principal scheme is the Inmarsat Global post-retirement healthcare benefit scheme, which is the provision of healthcare to retired employees (and their dependants) who were employed before 1 January 1998. Employees who have 10 years of service at the age of 58 and retire are eligible to participate in the post-retirement healthcare benefit plans. Membership of this plan is multinational, although most staff are currently employed in the UK. The plans are self-funded and there are no plan assets from which the costs are paid. The cost of providing these benefits is actuarially determined and accrued over the service period of the active employee groups. The Group's post-retirement medical liability is capped at CPI plus 1%.

Schemes denominated in local currencies are subject to fluctuations in the exchange rate between U.S. Dollars and local currencies.

The principal actuarial assumptions used to calculate the Group's pension and post-employment benefits liabilities under IAS 19 are:

	At 31 December 2020	At 31 December 2019
Weighted average actuarial assumptions:		
Discount rate	1.5%	2.7%
Future salary increases	7.0%	2.3%
Medical price inflation	2.9%	3.0%
Future pension increases	2.9%	2.8%

Mortality assumptions have been updated to reflect experience and expected changes in life expectancy. The average life expectancy assumptions for the Company's pension and post-employment benefits liabilities are as follows:

	Life	Life
	expectancy	expectancy
	2020	2019
Male current age 65	88.3	88.3
Female current age 65	89.4	89.5

Mortality assumptions used are consistent with those recommended by the individual scheme actuaries and reflect the latest available tables, adjusted for the experience of the Group where appropriate. For the Inmarsat Global defined benefit pension scheme and the Inmarsat Global post-retirement healthcare benefits for 2020, mortality has been assumed to follow the S2PA tables with -1 year age rating for males and CMI 2017 improvement with a long-term trend of 1.75% pa.

Significant actuarial assumptions for the determination of the defined benefit obligation are discount rate, expected salary increase, mortality and healthcare cost trend rates. The sensitivity analysis below is for the Group's principal pension and post-employment benefits schemes, and has been determined based on reasonable possible changes of the assumptions occurring at the end of the reporting period assuming that all other assumptions are held constant.

Inmarsat Global defined benefit scheme:

Change in assumption	Impact on benefit obligation increase/ (decrease) \$m	projected pension cost increase/ (decrease) \$m
Increase in discount factor of 0.25%	(7.0)	(5.7)
Decrease in discount factor of 0.25%	7.5	6.1
Increase in inflation of 0.25%	7.4	6.0
Decrease in inflation of 0.25%	(6.9)	(5.6)
Mortality: -1 year	4.9	3.7

Inmarsat Global post-retirement healthcare benefit scheme:

Change in assumption	Impact on benefit obligation increase/ (decrease) \$m	Impact on service cost increase/ (decrease) \$m
Increase in discount factor of 0.5%	(1.0)	(0.8)
Increase in inflation of 0.5%	1.2	0.9
Increase in medical price inflation trend rate of 1%	2.5	1.9
Decrease in medical price inflation trend rate of 1%	(2.0)	(1.5)

In reality, there is an expectation of inter-relationships between the assumptions, for example, between discount rate and inflation. The above analysis does not take the effect of these inter-relationships into account.

Amounts recognised in the balance sheet are:

	At 31 December 2020 \$m	At 31 December 2019 \$m
Present value of funded defined benefit obligations (pension)	(138.0)	(115.5)
Present value of unfunded defined benefit obligations (pension)	_	(0.3)
Present value of unfunded defined benefit obligations (post-employment benefits)	(15.3)	(12.3)
Fair value of defined benefit assets	141.3	143.7
Net defined benefit (liability)/asset recognised in the balance sheet	(12.0)	15.6

The above net asset is recognised in the balance sheet as follows:

		At	At
		31 December	31 December
		2020	2019
	Note	\$m	\$m
Defined benefit pension asset	18	3.5	29.6
Defined benefit pension and post-employment liability	21	(15.5)	(14.0)

Analysis of the movement in the present value of the defined benefit obligations is as follows:

quisition rrent service cost st service cost erest cost measurement gains: Actuarial gains arising from changes in demographic assumptions Actuarial gains arising from changes in financial assumptions Change in experience adjustment reign exchange loss nefits paid ntributions by pension participants 31 December 2019 rrent service cost st service cost erest cost measurement gains: tuarial gains arising from changes in demographic assumptions tuarial gains arising from changes in financial assumptions ange in experience adjustment reign exchange loss nefits paid ntributions by pension participants billities extinguished on plan settlement	Defined benefit Pos pension plan \$m	benefits	
At 15 March 2019	-	_	
Acquisition	113.2	12.0	
Current service cost	0.1	_	
Past service cost	_	_	
Interest cost	0.2	0.1	
Remeasurement gains:			
Actuarial gains arising from changes in demographic assumptions	_	_	
Actuarial gains arising from changes in financial assumptions	_	_	
Change in experience adjustment	_	_	
Foreign exchange loss	2.6	0.2	
Benefits paid	(0.3)	_	
Contributions by pension participants	_	_	
At 31 December 2019	115.8	12.3	
Current service cost	_	0.1	
Past service cost	_	_	
Interest cost	2.1	0.3	
Remeasurement gains:			
Actuarial gains arising from changes in demographic assumptions	_	_	
Actuarial gains arising from changes in financial assumptions	18.5	1.2	
Change in experience adjustment	_	1.3	
Foreign exchange loss	4.7	0.4	
Benefits paid	(1.8)	(0.3)	
Contributions by pension participants	_	_	
Liabilities extinguished on plan settlement	(1.3)	_	
At 31 December 2020	138.0	15.3	

Analysis of the movement in the fair value of the assets of the defined benefit pension plans is as follows:

	2020 \$m	2019 \$m
At 1 January / 15 March	143.7	_
Acquisition	_	140.2
Interest income	2.7	0.3
Remeasurement gains/(losses):		
Experience return on plan asset (excluding interest income)	(8.8)	_
Actuarial (loss)/gains arising from changes in financial assumptions	_	_
Contributions by employer	_	0.1
Contributions by pension participants	_	_
Benefits paid	(1.7)	(0.3)
Expenses paid (included in service cost)	(0.4)	_
Foreign exchange gain/(loss)	5.8	3.4
At 31 December	141.3	143.7

Amounts recognised in the income statement in respect of the plans are as follows:

		2020		
	Defined benefit pension plan \$m	Post-employment benefits \$m	Defined benefit pension plan \$m	Post-employment benefits \$m
Current service cost	0.4	0.1	0.1	_
Past service gain	_	_	_	_
Net interest (income)/expense	(0.6)	0.3	(0.1)	0.1
Foreign exchange (gain)/loss	(1.1)	0.4	(0.8)	0.2
	(1.3)	0.8	(0.8)	0.3

Current service cost is included within employee benefit costs (note 7). The net financing costs together with foreign exchange gains and losses are included within interest payable (note 9).

Amounts recognised in the statement of comprehensive income in respect of the plans are as follows:

		2020		2019
	Defined benefit Pos pension plan \$m	t-employment benefits \$m	Defined benefit pension plan \$m	Post-employment benefits \$m
Actuarial gains arising from changes in demographic assumptions	_	_	_	_
Actuarial gains arising from changes in financial assumptions	18.5	1.2	_	_
Actuarial gains arising from changes in experience adjustment	_	1.3	_	_
Return on plan asset (excluding interest income)	8.8	_	_	_
Remeasurement of the net defined benefit asset and liability	27.3	2.5	_	_

The assets held in respect of the Group's defined benefit schemes were as follows:

Financial statements

	At 31 [ecember 2020	At 31 E	At 31 December 2019	
	Value \$m	Percentage of total plan assets	Value \$m	Percentage of total plan assets	
Equities	_	_	19.1	13.3%	
Cash	1.6	1.1%	11.2	7.8%	
Bonds	_	_	96.8	67.4%	
Assets held by insurance company	122.8	86.9%	_	_	
Other	16.9	12.0%	16.6	11.5%	
Fair value of scheme assets	141.3	100%	143.7	100%	

The Plan's main asset is the buy-in policy with Aviva, the value of which has been set equal to the corresponding value of the IAS-19 liabilities it covers. The remaining assets retained by the Trustees are used to fund expenses and towards paying any balancing premium due to Aviva once data cleaning has been finalised.

The remaining assets retained by the Trustees are invested in a pooled cash fund, which provides daily liquidity, and an illiquid private debt investment that is in the process of being wound-down.

The duration of the defined benefit liabilities within the Inmarsat Global defined benefit plan is approximately 25 years. The defined benefit obligation as at 31 December 2020 is split as follows:

Active members N/ADeferred members 82%Pensioner members 18%

The average age of the deferred and pensioner members at the date of the last statutory funding valuation for the Inmarsat Global defined benefit plan (at 31 December 2017) was 56 years and 69 years, respectively.

The estimated contributions expected to be paid into the Inmarsat Global defined benefit pension plan during 2021 are \$3.4m. In 2020 actual contributions under this plan were \$nil (2019: \$nil).

29. Operating leases

During the year the Group received income from various agreements deriving revenue from leased equipment. These amounts are recorded as revenue on a straight-line basis over the respective lease terms and represent the majority of the Group's future aggregate minimum lease payments under non-cancellable operating leases expected to be received.

	At 31 December 2020 \$m	At 31 December 2019 \$m
Within one year	29.1	25.1
Within two to five years	46.6	48.3
	75.7	73.4

30. Capital risk management

The following table summarises the capital of the Group:

	At ber 120 \$m	At 31 December 2019 (restated) ¹ \$m
As per balance sheet		
Cash and cash equivalents (250)	4)	(159.3)
Short-term deposits greater than three months (688.	0)	_
Borrowings ² 3,706	.4	3,746.2
Net borrowings 2,768	.0	3,586.9
Equity attributable to shareholders of the parent 1,958	.6	2,192.2
Capital 4,726	.6	5,779.1

- 1 The 2019 comparative information has been restated. A summary of these restatements made are provided in note 36.
- 2 This excludes the conversion liability on the convertible bond of \$nil (2019: \$0.6m) and lease obligations of \$54.6m (2019: \$62.4m).

The Group's objective when managing its capital is to safeguard its ability to continue as a going concern in order to provide returns for shareholders and benefits for other stakeholders and to maintain an optimal capital structure to reduce the cost of capital. The Group continually evaluates sources of capital and may repurchase, refinance, exchange or retire current or future borrowings and/or debt securities from time to time in private or open-market transactions, or by any other means permitted by the terms and conditions of borrowing facilities and debt securities. Additionally, the Group may adjust the amount of dividends paid to shareholders, return capital to shareholders, issue new shares or sell assets to reduce debt.

The Group regularly monitors movements in cash and borrowings, as well as total available liquidity.

The Group's liquidity is disclosed in note 3(d).

31. Financial instruments

Treasury management and strategy

The Group's treasury activities are managed by its treasury department which reports into the Chief Financial Officer. The Group has in place a risk management programme that seeks to limit adverse effects on the financial performance of the Group by monitoring foreign exchange exposures and proposing a strategy to manage this exposure to the CFO for approval on an annual basis, and using interest rate swaps as required to minimise the exposure arising from floating rate debt.

The Board of Directors of the Group has delegated to the treasury department the responsibility for setting and implementing the financial risk management policies applied by the Group. The treasury department has a policy and procedures manual that sets out specific guidelines for managing foreign exchange risk, interest rate risk and credit risk.

Key features of treasury management include:

- Ensuring that the Group is in a position to fund its obligations in appropriate currencies as they fall due;
- Maintaining adequate undrawn borrowing facilities; and
- Maximising return on short-term investments based on counterparty limits and credit ratings.

The Group's foreign exchange policy is not to hedge its foreign currency transactions. Where there is a material contract with a foreign currency exposure, a specific hedge to match the specific risk will be evaluated and must be approved by the Chief Financial Officer prior to any hedge being undertaken.

Financial instruments by category

The following table sets out the categorisation of financial assets and liabilities under IFRS 9:

Financial statements

		At 31 December 2020			At 31 December 2019		
	Amortised cost \$m	Fair value through profit and loss \$m	Total \$m	Amortised cost \$m	Fair value through profit and loss \$m	Total \$m	
Assets as per balance sheet							
Trade receivables and other ¹	251.1	_	251.1	308.7	_	308.7	
Cash and cash equivalents	_	250.4	250.4	_	159.3	159.3	
Short term deposits	_	688.0	688.0	_	_	_	
	251.1	938.4	1,189.5	308.7	159.3	468.0	

1 Consists of trade receivables, other receivables and accrued income (see note 18).

			At 31 D	ecember 2020			At 31 E	ecember 2019
	Amortised cost \$m	Fair value through profit and loss \$m	Derivatives used for hedging \$m	Total \$m	Amortised cost \$m	Fair value through profit and loss \$m	Derivatives used for hedging \$m	Total \$m
Liabilities as per balance sheet								
Borrowings	3,706.4	_	_	3,706.4	3,746.2	_	_	3,746.2
Trade payables and other ¹	197.7	_	_	197.7	263.3	_	_	263.3
Derivative financial instruments	_	_	6.6	6.6	_	0.6	0.3	0.9
	3,904.1	_	6.6	3,910.7	4,009.5	0.6	0.3	4,010.4

1 Consists of trade payables, other payables, accruals and excluding pension liabilities (see note 21).

The table below analyses the Group's financial liabilities and net-settled derivative financial instruments into relevant maturity groupings based on the remaining period at the balance sheet date to the contractual maturity date. The amounts disclosed in the table are the contractual undiscounted cash flows. Balances due within 12 months equal their carrying values as the impact of discounting is not significant.

	At 31 December 2020				
	Less than 1 year \$m	Between 1 and 2 years \$m	Between 2 and 5 years \$m	Over 5 years \$m	Total \$m
Borrowings ¹	237.7	235.5	702.8	3,935.6	5,111.6
Trade payables and other	195.9	0.1	0.3	1.4	197.7
Derivative financial instruments	2.0	_	4.6	_	6.6
	435.6	235.6	707.7	3,937.0	5,315.9

1 Includes interest obligations on the Senior Notes due 2022. The interest obligations on these borrowings are at fixed rates up until the date of redemption in February 2020.

	At 31 December 2019				
	Less than 1 year \$m	Between 1 and 2 years \$m	Between 2 and 5 years \$m	Over 5 years \$m	Total \$m
Borrowings ¹	1,208.2	191.4	571.7	3,119.0	5,090.3
Trade payables and other	261.6	0.1	0.3	1.3	263.3
Derivative financial instruments	0.9	_	_	_	0.9
	1,470.7	191.5	572.0	3,120.3	5,354.5

1 Includes interest obligations on the Senior Notes due 2022.

Fair values of derivative financial instruments

The Group's derivative financial instruments consist of forward foreign currency contracts and interest rate caps which are both primarily designated as cash flow hedges.

The Group generally does not hedge foreign currency transactions. Where there is a material contract with a foreign currency exposure, a specific hedge to match the specific risk will be evaluated. At present the Group only hedges certain foreign currency milestone payments to Airbus for the construction of the I-6 satellites.

Derivative financial instruments are initially measured at fair value (see further below) on the contract date and are re-measured at each reporting date.

The change in the fair value is accounted for differently depending on whether the instrument qualifies for hedge accounting (e.g. where a forward foreign currency transaction is designated as a cash flow hedge) or not (e.g. undesignated cash flow hedges and the conversion liability component of the 2023 convertible bond).

Under hedge accounting, the change in fair value initially goes through other comprehensive income. At the point hedge accounting is discontinued, i.e. when the hedging instrument expires, is terminated or no longer qualifies for hedge accounting, the amounts sitting in other comprehensive income at that time remain in equity until the forecast transaction occurs. When the forecast transaction is no longer expected to occur, the amounts that were reported in equity are immediately reclassified to profit or loss. Where hedge accounting does not apply, the change in fair value is included in net financing costs in the income statement.

The fair values at the balance sheet date were:

	At 31 December 2020 \$m	At 31 December 2019 \$m
Financial liabilities:	ΨΠ	Ψ111
Conversion liability component of 2023 Convertible Bond	_	0.6
Interest rate cap	6.6	_
Forward foreign currency contracts – designated cash flow hedges	_	0.3
Total derivative financial liabilities	6.6	0.9
Current portion of derivative financial liabilities	2.0	0.9
Non-current portion of derivative financial liabilities	4.6	

The full value of a hedging derivative is classified as a non-current asset or liability if the remaining maturity of the hedged item is more than 12 months and, as a current asset or liability if the maturity of the hedged item is less than 12 months.

The fair values of forward foreign exchange contracts are based on the difference between the contract amount at the current forward rate at each period end and the contract amount at the contract rate, discounted at a variable risk-free rate at the period end. The fair value of the interest rate cap is based on the forward interest rate curve at each reporting date. The fair value of the conversion liability component of the Convertible Bonds due 2023 is relevant for 2019 only and was determined as the difference between the market value of the Convertible Bond and the fair value of a comparable, non-convertible bond, known as a debt host contract. All are classified as level 2 in the fair value hierarchy according to IFRS 13.

The Group has no financial instruments with fair values that are determined by reference to significant unobservable inputs, i.e. those that would be classified as level 3 in the fair value hierarchy, nor have there been any transfers of assets or liabilities between levels of the fair value hierarchy. There are no non-recurring fair value measurements.

Strategic report Directors' report Financial statements Strategic report Directors' report Financial statements

Notes to the consolidated financial statements (continued)

Forward foreign exchange

The following tables set out the face value and fair value of forward foreign exchange contracts outstanding for the Group as at 31 December 2020 and 2019:

At 31 December 2020

	Maturing Maturing between Maturing between				
Outstanding forward foreign exchange contracts	Face value £m	within 1 year £m	1 and 2 years £m	2 and 5 Years £m	Fair value \$m
GBP contracts- USD:GBP ¹ 1:0.68	0.5	0.5	_	_	_

1 Weighted Average Foreign Exchange Rate.

At 31 December 2019

	Maturing Maturing between Maturing between				
Outstanding forward foreign exchange contracts	Face value £m	within 1 year £m	1 and 2 years £m	2 and 5 Years £m	Fair value \$m
GBP contracts- USD:GBP¹ 1:0.68	1.9	1.9	_	_	(0.3)
CAD contracts- USD:CAD¹ 1:1.28	CAD 0.2	CAD 0.2	_	_	_

¹ Weighted Average Foreign Exchange Rate.

The Group has entered into contracts to build the I-6 satellite. The Group has entered into forward foreign exchange contracts (for terms equivalent to when the milestone payments fall due) to hedge the exchange rate risk arising from these anticipated milestone payments, which are designated as cash flow hedges.

As at 31 December 2020, the aggregate amount of losses under forward foreign exchange contracts deferred in the cash flow hedging reserve relating to the exposure on these payments is \$nil (2019: \$0.3m). The milestone payments will take place at irregular periods throughout each year until 2021, at which time the related cash flow hedges deferred in equity will be transferred and included in the initial carrying value of the hedged non-financial assets.

Hedge ineffectiveness can arise from changes in the creditworthiness of counterparties hedged with and the credit risk of the Group, along with the possibility of changes to the critical terms (e.g. Forecast payment dates) of the hedged transactions due, such that they no longer match those of the hedging instruments. The hedge ineffectiveness for 2020 was less than \$0.1m (2019: less than \$0.1m).

Interest rate cap

The Group has entered into interest rate cap arrangements to hedge the variable interest rates on the Term Loan. The cap provides protection of 2%+LIBOR and is designated as cashflow hedges. The total nominal amount of the interest rate cap arrangement is \$1.7bn; this hedges 97% of the term loan balance.

Hedge ineffectiveness can arise from changes in the creditworthiness of counterparties hedged with and the credit risk of the Group, along with the ability of the Group to refinance the debt and make changes to the economic terms of the hedged loan, resulting in mismatches. The hedge ineffectiveness for 2020 was less than \$0.1m (2019: \$nil).

Non-derivative financial assets and financial liabilities

Non-derivative financial assets consist of cash at bank, short-term investments, trade receivables, other receivables and accrued income.

Non-derivative financial liabilities consist of borrowings, trade payables, other payables and accruals.

Fair value of non-derivative financial assets and financial liabilities

With the exception of the Senior Notes and Term loan, the fair values of all non-derivative financial instruments approximate to the carrying value in the balance sheet. The fair value of Senior Notes, Term Loan and Convertible Bonds are classified as level 2 in the fair value hierarchy according to IFRS 13.

The following methods and assumptions have been used to determine fair values:

- The fair values of cash at bank, overdrafts and short-term deposits approximate their carrying values because of the short-term maturity of these instruments (see note 17);
- The fair value of trade and other receivables and payables, accrued income and costs, and deferred consideration approximate their carrying values (see notes 18 and 21 respectively);
- The Senior Notes due 2022 are reflected in the balance sheet net of unamortised arrangement costs and net issuance premium of \$nil and \$nil, respectively (2019: \$1.8m and \$1.5m respectively) (see note 20). This was fully repaid as at 31 December 2020;
- The debt liability component of the Convertible Bonds is reflected in the balance sheet on an amortised cost basis, net of unamortised arrangement costs of \$nil (2019: \$nil) (see note 20). This was fully repaid as at 31 December 2020;
- The Senior Notes due 2026 are reflected in the balance.
 sheet net of unamortised arrangement costs of \$14.0m
 (2019: \$19.1m) (see note 20). The fair values of the Senior
 Notes due 2026 are based on the market price of the bonds
 and are reflected in the next table; and
- The Term loan is reflected in the balance sheet net of unamortised arrangement costs of \$91.5m (2019: \$35.9m) (see note 20) and the fair value is based on the net present value discounted at LIBOR +4.5%.

114 | Connect Bidco Ltd Annual Report 2020 Connect Bidco Ltd Annual Report 2020 | 115

	At 31	At 31 December 2020		At 31 December 2019	
	Carrying amount ¹ \$m	Fair value amount \$m	Carrying amount ¹ \$m	Fair value amount \$m	
Senior Notes due 2022	_	_	1,012.6	1,015.4	
Convertible Bonds due 2023 debt component	_	_	1.2	1.2	
Senior Notes due 2026	2,075.0	2,236.3	2,075.0	2,211.2	
Term loan	1,736.9	1,751.6	715.7	723.2	

Financial statements

1 Gross of unamortised arrangement cost.

32. Capital and purchase commitments

	Total \$m	Less than 1 year \$m	Between 2 and 5 years \$m	Greater than 5 years \$m
Lease and purchase commitments	330.9	24.7	77.7	228.5
Capital commitments	553.2	313.5	239.7	_
Total commitments	884.1	338.2	317.4	228.5

The Group had authorised and contracted but not provided for capital commitments as at 31 December 2020 of \$553.2m (2019: \$578.7m). These amounts primarily represent commitments in respect of the Group's I-6 satellite programmes. Lease and purchase commitments comprises mainly of the commitment for development of Arctic capabilities for GX in partnership with Space Norway.

33. Contingent liabilities Contingent liabilities

In the ordinary course of business, the Group is subject to contingencies pursuant to requirements that it complies with relevant laws, regulations and standards. Failure to comply could result in restrictions in operations, damages, fines, increased tax, increased cost of compliance, interest charges, reputational damage and other sanctions. These matters are inherently difficult to quantify.

In cases where the Group has an obligation as a result of a past event existing at the balance sheet date, and it is probable that an outflow of economic resources will be required to settle the obligation and the amount of the obligation can be reliably estimated, a provision will be recognised based on best estimates and management judgement.

A contingent liability is disclosed where the existence of the obligation will only be confirmed by future events, or where the amount of the obligation cannot be measured with reasonable reliability. At 31 December 2020, the Group had no material contingent liabilities (2019: \$nil).

34. Related party transactions

In the normal course of operations, the Group engages in transactions with its equity-accounted associates; Navarino UK and JSAT Mobile Communications Inc, parent companies (being Connect Midco Ltd, Connect Sub-Topco Ltd, and Connect Topco Ltd), along with the ultimate shareholders (being the 'Consortium': Apax, Warburg Pincus, Canada Pension Plan Investment Board, and Ontario Teachers' Pension Plan Board).

Transactions with equity-accounted associates represent sales of airtime and equipment and are measured at the amounts exchanged. Group revenue from Navarino UK and JSAT Mobile for the 2020 financial period is \$41.2m and \$15.7m respectively (2019: \$2.9m and \$1.0m, respectively). The amount receivable from Navarino UK and JSAT Mobile at 31 December 2020 is \$9.5m and \$1.7m, respectively (2019: \$9.3m and \$1.7m, respectively).

Transactions with the parent companies relate to \$11.6m of additional share capital (2019: \$nil) and \$0.2m intercompany management charges (2019: \$nil). The amount payable to parent companies is \$0.2m (2019: \$nil) and \$nil is receivable from parent companies (2019: \$nil).

Transactions with the Consortium for the 2020 financial period is \$nil (2019: \$nil).

Amount owing to the Executive and Non-Executive Directors as at 31 December 2020 is \$0.6m (2019: \$1.3m) and relates to remuneration earned in the normal course of operations (see note 8).

35. Events after the balance sheet date Speedcast

The contract to acquire Speedcast's FX and FB customers was signed on 13 November 2020 and completed on 1 January 2021. After year end, Inmarsat paid \$13m for the related receivables and inventory and waived its unsecured prepetition claims against Speedcast.

Repricing of the term loan

On 25 January 2021, the \$1.75bn Term Loan Facility, which was entered into by the Group on 12 December 2019, was repriced from LIBOR +4.5% to LIBOR +3.5%. This reduction of 1% on the margin represents an annual interest cost saving of approximately \$18m.

Intercompany loan

Given the material liquidity and covenant headroom at the end of 2020, \$570m of the funds received from Ligado have been distributed to shareholders on 26 February 2021. To support this distribution, the Group provided \$570m to their direct parent company (Connect Midco Limited) in the form of an intercompany loan.

Launch cost provision:

The Group has an uncertain tax provision of \$100m in relation to a long running tax case concerning tax deductions for historical launch costs. In August 2019 the First Tier Tribunal found in favour of HMRC. The Group appealed this verdict in February 2021 at the Upper Tribunal, which ruled in favour of HMRC. The Group is currently assessing whether to apply for leave to appeal to the Court of Appeal. As at 31 December 2020, the Group has fully provided for the expected liability, including the related interest. The payment date is yet to be finalised.

36. Restatement

During 2020, the Group identified that the deferred tax asset has been overstated by \$20.9m. \$13.9m of the adjustment relates to certain assets within the tax base being double-counted within the calculation. This represents facts and circumstances that were in existence at the acquisition date and has therefore been corrected through Goodwill. \$7.0m of this adjustment represents a calculation error made during the 2019 close process, post-acquisition, and is corrected within the Income Statement. The adjustments to the 2019 comparative period is presented below:

	Inc	Income statement for year ended 31 December 201			
	Reported \$m	Adjustment \$m	Restated \$m		
Tax charge	17.2	(7.0)	10.2		
Loss for the year	(150.0)	(7.0)	(157.0)		

		Balance Sheet as at 31 December 2019			
	Reported \$m	Adjustment \$m	Restated \$m		
Intangible assets	3,249.9	13.9	3,263.8		
Deferred tax assets	50.1	(20.9)	29.2		
Total non-current assets	6,879.7	(7.0)	6,872.7		
Total assets	7,411.9	(7.0)	7,404.9		
Net assets	2,200.1	(7.0)	2,193.1		
Retained Earnings	(150.0)	(7.0)	(157.0)		
Total Equity	2,200.1	(7.0)	2,193.1		

116 | Connect Bidco Ltd Annual Report 2020 Connect Bidco Ltd Annual Report 2020

Strategic report

Directors' report

Financial statements

Strategic report

Directors' report

Notes to the consolidated financial statements (continued)

37. Group entities

At 31 December 2020, the Company had investments in the following subsidiaries and associates:

	Principal activity	Country of incorporation/ registered address	Ownership
Inmarsat Group Holdings Limited (formerly Inmarsat plc)	Holding company	England and Wales/A	100%
Connect Finco SARL	Finance company	Luxembourg/Al	100%
Connect U.S. Finco LLC	Finance company	United States/D	100%
Inmarsat Holdings Limited	Holding company	England and Wales/A	100%
Inmarsat Group Limited	Holding company	England and Wales/A	100%
Inmarsat Finance PLC	Finance company	England and Wales/A	100%
Inmarsat Investments Limited	Holding company	England and Wales/A	100%
Inmarsat Ventures SE	Operating company	Luxembourg /AJ	100%
Inmarsat Global Limited	Satellite telecommunications	England and Wales/A	100%
ISAT Global Xpress 000	Operating company	Russian Federation/X	100%
Inmarsat Brasil Eireli	Dormant	Brazil/H	100%
Inmarsat Leasing (Two) Limited	Satellite leasing	England and Wales/A	100%
Inmarsat New Zealand Limited	Operating company	New Zealand/U	100%
Inmarsat Services Limited	Operating company	England and Wales/A	100%
PTISAT	Operating company	Indonesia/Q	100%
Inmarsat Communications Company LLC	Operating company	United Arab Emirates/AC	49%
Inmarsat Group Holdings Inc.	Operating company	United States/C	100%
ISAT U.S. Inc.	Operating company	United States/C	100%
Inmarsat Government Inc.	Operating company	United States/D	100%
Stratos Government Services Inc.	Operating company	United States/D	100%
Inmarsat Commercial Services Inc.	Operating company	United States/D	100%
Inmarsat Solutions (U.S.) Inc.	Operating company	United States/D	100%
Inmarsat Inc.	Holding company	United States/D	100%
Inmarsat U.S. Investments Limited	Dormant	England and Wales/A	100%
Europasat Limited	Operating company	England and Wales/A	100%
Inmarsat Employment Company Limited	Employment company	Jersey/T	100%
Inmarsat Trustee Company Limited	Dormant	England and Wales/A	100%
Inmarsat Finance III Limited	Operating company	England and Wales/A	100%
Inmarsat Solutions Limited	Holding company	England and Wales/A	100%
Inmarsat Solutions (Canada) Inc.	Operating company	Canada/B	100%
Inmarsat Holdings (Cyprus) Limited	Holding company	Cyprus/K	100%

		Country of incorporation/	
	Principal activity	registered address	Ownership
Inmarsat Germany (GmBH)	Operating company	Germany/L	100%
Inmarsat Global Japan KK	Holding company	Japan/S	100%
Inmarsat Investments BV	Holding company	The Netherlands/V	100%
Inmarsat Solutions B.V.	Operating company	The Netherlands/V	100%
Inmarsat Solutions SA (PTY) Limited	Operating company	South Africa/Z	90%
Inmarsat Spain S.A.	Operating company	Spain/AA	100%
Inmarsat Hong Kong Limited	Operating company	Hong Kong/N	100%
Inmarsat (IP) Company Limited	Dormant	England and Wales/A	100%
Inmarsat Hellas Satellite Services SA	Satellite telecommunications	Greece/M	100%
Inmarsat Navigation Ventures Limited	Operating company	England and Wales/A	100%
Inmarsat Global Xpress Limited	Operating company	England and Wales/A	100%
Inmarsat SA	Operating company	Switzerland/AB	100%
Inmarsat Solutions Global Limited	Operating company	England and Wales/A	100%
Inmarsat Solutions AS	Operating company	Norway/W	100%
Inmarsat Solutions Pte. Limited	Operating company	Singapore/Y	100%
Inmarsat Solutions ehf.	Operating company	Iceland/0	51%
Inmarsat Australia Pty Limited	Operating company	Australia/F	100%
Inmarsat KK	Operating company	Japan/S	100%
Inmarsat Solutions (Shanghai) Co. Limited	Operating company	China/J	100%
Inmarsat India Private Limited	Operating company	India/P	100%
Inmarsat Licences (Canada) Inc.	Holding company	Canada/B	100%
Flysurfer Colombia S.A.S.	Operating company	Columbia/I	100%
Flysurfer Peru S.A.C.	Operating company	Peru/R	100%
Inmarsat New Ventures Limited	Holding company	England and Wales/A	100%
Flysurfer-Ecuador S.A.	Operating company	Ecuador/AE	100%
Inmarsat Satellite Services S.R.L.	Operating company	Romania/AF	100%
Inmarsat BH d.o.o.	Operating company Bo	osnia and Herzegovina/AG	100%
Inmarsat Solutions doo Beograd	Operating company	Serbia/AH	100%
Inmarsat DOOEL Skopje	Operating company	Macedonia/E	100%
Inmarsat Maritime Ventures Limited	Operating company	England and Wales/A	100%
Navarino UK Limited	Associate	England and Wales/AD	49%
JSAT Mobile Communications Inc.	Associate	Japan/G	26.67%

¹ For the list of registered addresses please refer to the next table.

Strategic report Dir

Directors' report

Financial statements

Strategic report

Notes to the consolidated financial statements (continued)

AJ 5, rue Goethe, Grand Duchy of Luxembourg, L-1637, Luxembourg

Registered address key

Key Registered address

Α	99 City Road, London EC1Y 1AX, United Kingdom
В	34 Glencoe Drive, Box 5754, Donovan's Bus. Park, Mount Pearl Newfoundland A1N 4S8, Canada
С	874 Walker Road, Suite C, City of Dover DE 19904, United States
D	251 Little Falls Drive, Wilmington DE 19808, United States
Е	Str. Risto Ravanovski no 13a, Skopje, Republic of Macedonia, Macedonia, the former Yugoslav Republic of Macedonia
F	Level 40, Governor Macquarie Tower, 1 Farrer Place, Sydney NSW 2000, Australia
G	Nisso Building #22 8F, Azabudai1-11-10, Minato-ku, Tokyo 106-0041, Japan
Н	Av Presidente Juscelino Kubitschek 50, Suite 172, Room 7, 17th Floor, São Paulo, CEP 04543-000, Brazil
I	Cra. 7 No. 71-52 Tower B 9th Floor, Bogota, DC, Colombia 110231
J	11F, Tower B, Central Towers, No.567, Lan Gao Road, Putuo District, Shanghai, 200333, China
Κ	1, Lampousas, Nicosia, 1095, Cyprus
L	Aarberger Strasse 18, 12205, Berlin, Germany
М	280 Kifisias Avenue, Halandri, 152 32, Greece
Ν	19 Floor, Milennium trade Centre, No. 56 Kwai Cheong Road, Kwai Chung, New Territories, Hong Kong
0	Hlíðarsmára 10, 201 Kópavogi, Iceland
Р	P-24, Green Park Extension, New Delhi, 110016, India
Q	Panbil Residence 1st – 2nd Floor, Jl. Ahmad Yani, Muka Kuning – Batam – 29433, Indonesia
R	Dentons Gallo Barrios Pickmann SCRL, General Córdova N° 313, Miraflores – Lima 18, Perú
S	Level 25 Ark Hills Sengokuyama Mori Tower, 1-9-10, Roppongi, Minato-ku, Tokyo, 106-0032, Japan
Τ	44 Esplanade, St. Helier, Jersey JE4 9WG, Jersey
U	24 Unity Drive North, North Harbour, Auckland, New Zealand
V	Loire 158-160, 2491 AL, The Hague, Netherlands
W	NMK – Borgundveien 340, 6009 Ålesund, Norway
Χ	Bld. 5, 13 Kasatkina Street, 129301, Moscow, Russian Federation
Υ	11 Lorong 3 Toa Payoh , #01-31, Jackson Square, 319579, Singapore
Z	Deloitte Place, The Woodlands, 20 Woodlands Drive, Woodmead, Sandton, Johannesburg, Gauteng, 2052, South Africa
AA	Príncipe de Vergara 73, 28006, Madrid, Spain
AB	Route de Crassier 19, 1262, Eysins, Switzerland
AC	Festival Tower - Unit 2303, P.O. Box 27313, Dubai Festival City, Dubai, United Arab Emirates
AD	Camburgh House, 27 New Dover Road, Canterbury, Kent CT1 3DN, United Kingdom
ΑE	Republica de El Salvador N35-146 y Suecia, Edif. Prisma Norte, Piso 11, Quito, C.P. 170505, Ecuador
AF	22 Tudor Vladimirescu Blv., Building Green Gate Office, Bucharest, 5th Floor 573CampusO7, Sector, Bucharest, Romania
AG	Street Skenderpasina 1, Sarajevo, Bosnia and Herzegovina
АН	GTC Avenue 19, 38-40 Vladimira Popovica Street, New Belgrade, Servia, 11070, Serbia
ΑI	1-3, Boulevard de la Foire, L-1528, Luxembourg

COMPANY BALANCE SHEET

Directors' report

As at 31 December 2020.

	As at 31 December 2020 \$m	As at 31 December 2019 \$m
Assets		
Non-current assets		
Investments ¹	3,370.1	3,370.1
Other receivables ²	2,505.6	1,643.3
Deferred tax assets	23.0	3.5
	5,898.7	5,016.9
Current assets		
Cash and cash equivalents	0.6	28.0
Trade and other receivables ²	43.6	19.6
	44.2	47.6
Total assets	5,942.9	5,064.5
Liabilities		
Current liabilities		
Trade and other payables ³	37.6	21.8
Borrowings ³	_	12.9
	37.6	34.7
Non-current liabilities		
Borrowings ³	3,719.6	2,774.2
Total liabilities	3,757.2	2,808.9
Net assets	2,185.7	2,255.6
Shareholders' equity		
Ordinary shares	2,361.5	2,349.9
Retained earnings	(175.8)	(94.3)
Total equity	2,185.7	2,255.6

- 1 Investments includes \$3,335.3m investment in Inmarsat Group Holdings Limited (2019: \$3,335.3m) and \$34.8m investment in Connect Finco Sarl (2019: \$34.8m).
- 2 Other receivables comprise \$2,505.6m loan owing from Inmarsat Group companies (2019: \$1,643.3m). Trade and other receivables include \$9.9m current portion of loan owing from Inmarsat Group companies (2019: \$nil), \$20.0m of current intercompany loan interest accrued (2019: \$5.0m), \$11.7m of capitalised loan issue costs (2019: \$13.9m), \$1.4m owing from Inmarsat Group companies (2019: \$0.7m), and \$0.6m other receivables (2019: \$nil).
- 3 Borrowings comprise of \$3,825.0m (2019: \$2,829.1m) of loan owing to Inmarsat Group companies, offset by \$105.4 (2019: \$54.9m) of capitalised loan issue costs. During 2020, \$35.6m of accrued intercompany interest expense was reclassified to trade and other payables (2019: \$12.9m included in current borrowings).

The Company reported a loss for the financial period ended 31 December 2020 of \$81.5m (2019: loss of \$94.3m).

The financial statements of the Company, registered number 661877, on pages 121 to 122 were approved by the Board of Directors on 19 March 2021 and signed on its behalf by

Andrew Sukawaty

Chairman

120 | Connect Bidco Ltd Annual Report 2020 Connect Bidco Ltd Annual Report 2020 | 121

Strategic report

Directors' report

Financial statements

Strategic report

COMPANY STATEMENT OF CHANGES IN EQUITY

As at 31 December 2020.

	Ordinary share capital \$m	Retained earnings \$m	Total \$m
Balance at 15 March 2019	ψ111 —	——————————————————————————————————————	— —
Issue of share capital	2,349.9	_	2,349.9
Loss for the period	_	(94.3)	(94.3)
Balance at 31 December 2019	2,349.9	(94.3)	2,255.6
Issue of share capital	11.6	_	11.6
Loss for the period	_	(81.5)	(81.5)
Balance at 31 December 2020	2,361.5	(175.8)	2,185.7

NOTES TO THE COMPANY FINANCIAL STATEMENTS

For the period ended 31 December 2020.

a) Principal accounting policies

Basis of accounting

The Company meets the definition of a qualifying entity under FRS 100 'Application of Financial Reporting Requirements' issued by the Financial Reporting Council ('FRC'). Accordingly, the Company financial statements have been prepared in accordance with Financial Reporting Standard 101 'Reduced Disclosure Framework'.

Directors' report

As permitted by FRS 101, the Company has taken advantage of the disclosure exemptions available under that standard in relation to presentation of a cash flow statement, the reconciliation of net cash from operations, capital management, presentation of comparative information in respect of certain assets, standards not yet effective, impairment of assets and related party transactions, share based payments, and financial instruments.

Where required, equivalent disclosures have been given in the Group accounts of Connect Bidco Ltd.

The accounting policies and financial risk management policies and objectives, where relevant to the Company, are consistent with those of the consolidated Group as set out in notes 2 and 3 to the consolidated financial statements.

Investments in subsidiaries are carried at cost less accumulated impairment losses in the Company's balance sheet. On disposal of investments in subsidiaries the difference between disposal proceeds and the carrying amounts of the investments are recognised in profit or loss.

The Company was incorporated on 15 March 2019 and therefore the comparative figures presented in these financial statements are for the reduced period, 15 March 2019 to 31 December 2019.

b) Critical accounting estimates and key judgements

The critical accounting estimates and key judgements, where relevant to the Company, are consistent with those of the consolidated Group as set out in note 4 to the consolidated financial statements.

c) Income statement

Under Section 244 (5) of the Companies (Guernsey) Law 2008, the Company is not required to prepare individual accounts. However, The Directors are mindful of corporate governance and seek to demonstrate understanding of their accountability and statutory responsibilities, including application of duties under applicable local legislation. A Company only Balance Sheet and Statement of Changes in Equity have therefore been presented. The loss for the period ended 31 December 2020 was \$81.5m (2019: loss of \$94.3m).

Auditor's remuneration

During the period, the Company paid its external auditor less than \$0.1m (2019: less than \$0.1m) for statutory audit services.

Employee costs and Directors' remuneration

The average monthly number of people employed during the period was nil (2019: nil). Total staff costs for 2020 were \$nil (2019: \$nil). Full details of Directors' remuneration and Directors' share options and share awards are given in the consolidated Group results as set out in note 8 & 27.

Foreign currency translation

Accounting for foreign currency transactions of the Company is consistent with that of the Group, which is disclosed in note 2 to the consolidated financial statements.

Share capital

During the year ended 31 December 2020, 11,597,843 ordinary shares (at \$1.00 each) were authorised, allotted, and issued by the Company. All shares are fully paid. Total shares issued (at \$1.00 each) and fully paid is 2,361,467,197 (2019: 2,349,869,354 at \$1.00 each).

d) Financial instruments

The IFRS 7, 'Financial Instruments' disclosures, where relevant to the Company, are consistent with that of the Group as set out in note 31 to the consolidated financial statements.

The differences between the Group and Company in relation to intercompany balances are \$2,535.5m loan & accrued interest due from Group companies (2019: \$1,648.3m), \$1.4m other amounts due from Group companies (2019: \$0.7m), and \$3,860.6m (2019: \$2,842.0m) loan & interest due to Group companies, all of which eliminate on consolidation. The Directors consider the carrying value of the intercompany balances to approximate to their fair value.

The Group has assessed the intercompany receivables under the IFRS 9 expected credit loss model and no impairment losses have been recognised.

Strategic report Directors' report Financial statements

INDEPENDENT AUDITOR'S REPORT TO THE MEMBERS OF CONNECT BIDCO LIMITED

Report on the audit of the financial statements

1. Opinior

In our opinion:

- The financial statements of Connect Bidco Limited (the 'company') and its subsidiaries (the 'group') give a true and fair view of the state of the group's and of the company's affairs as at 31 December 2020 and of the group's loss for the year then ended:
- The group financial statements have been properly prepared in accordance with international accounting standards in conformity with the requirements of the Companies (Guernsey) Law, 2008 and the International Financial Reporting Standards (IFRSs) as issued by the International Accounting Standards Board (IASB);
- The company financial statements have been properly prepared in accordance with United Kingdom Generally Accepted Accounting Practice, including Financial Reporting Standard 101 "Reduced Disclosure Framework"; and
- $-\,$ The financial statements have been prepared in accordance with the requirements of the Companies (Guernsey) Law, 2008.

We have audited the financial statements which comprise:

- The consolidated income statement:
- The consolidated statement of comprehensive income;
- The consolidated and company balance sheets;
- The consolidated and company statement of changes in equity:
- The consolidated cash flow statement; and
- The related notes 1 to 37 and notes a to d of the company financial statements.

The financial reporting framework that has been applied in the preparation of the group financial statements is applicable law and international accounting standards in conformity with the requirements of the Companies (Guernsey) Law, 2008 and IFRSs as issued by the IASB. The financial reporting framework that has been applied in the preparation of the company financial statements is applicable law and United Kingdom Accounting Standards, including Financial Reporting Standard 101 "Reduced Disclosure Framework" (United Kingdom Generally Accepted Accounting Practice).

2. Basis for opinion

We conducted our audit in accordance with International Standards on Auditing (UK) (ISAs (UK)) and applicable law. Our responsibilities under those standards are further described in the auditor's responsibilities for the audit of the financial statements section of our report.

We are independent of the group in accordance with the ethical requirements that are relevant to our audit of the financial statements in the UK, including the Financial Reporting Council's (the 'FRC's') Ethical Standard as applied to listed entities, and we have fulfilled our other ethical responsibilities in accordance with these requirements.

We believe that the audit evidence we have obtained is sufficient and appropriate to provide a basis for our opinion.

3. Summary of our audit approach

Directors' report

Strategic report

Key audit matters	The key audit matters that we identified in the current year were: — Accounting for complex contracts. — Impairment of goodwill. — Accounting for capital expenditure on assets under construction.
Materiality	The materiality that we used for the group financial statements in the current year was \$15.9m which was determined on the basis of a range of metrics in view of the loss-making position of the group and the importance of balance sheet metrics to users of the financial statements.
Scoping	We have performed audit procedures for components which represent 99% of net assets, revenue and profit before tax.
Audit transition	We issued an enhanced audit report for the 2018 Inmarsat Plc financial statements. Whilst we were auditor for both Inmarsat Plc (now Inmarsat Group Holdings Limited) and Connect Bidco Limited, we did not issue an enhanced audit report for the financial statements of these entities for the periods ended 31 December 2019.

Financial statements

4. Conclusions relating to going concern

In auditing the financial statements, we have concluded that the directors' use of the going concern basis of accounting in the preparation of the financial statements is appropriate.

Our evaluation of the directors' assessment of the group's and company's ability to continue to adopt the going concern basis of accounting included:

- Assessing the Group's 2021 and 2022 forecasts based on actual performance in 2020;
- Agreeing the level of committed, undrawn facilities of \$700 million to the signed facility agreement;
- Testing the clerical accuracy of the model used to prepare the forecasts;
- Recalculating the EBITDA headroom within the forecasts for covenant compliance;
- Assessing the sensitivities run by the directors on the EBITDA headroom. These sensitivities include the continued Covid-19 impact in 2021 across all business units and a delay in Aviation growth by one year; and
- Assessing the significant cash outflows in the going concern period, including the distribution to shareholders as disclosed in note 35.

Based on the work we have performed, we have not identified any material uncertainties relating to events or conditions that, individually or collectively, may cast significant doubt on the group's and company's ability to continue as a going concern for a period of at least twelve months from when the financial statements are authorised for issue..

Our responsibilities and the responsibilities of the directors with respect to going concern are described in the relevant sections of this report.

Strategic report Directors' report Financial statements Strategic report Directors' report Directors' report

Independent auditor's report to the members of Connect Bidco Limited (continued)

5. Key audit matters

Key audit matters are those matters that, in our professional judgement, were of most significance in our audit of the financial statements of the current period and include the most significant assessed risks of material misstatement (whether or not due to fraud) that we identified. These matters included those which had the greatest effect on: the overall audit strategy, the allocation of resources in the audit; and directing the efforts of the engagement team.

These matters were addressed in the context of our audit of the financial statements as a whole, and in forming our opinion thereon, and we do not provide a separate opinion on these matters.

5.1. Accounting for complex contracts

Key audit matter description

In December 2007, Inmarsat and Ligado Networks LLP, and Ligado Networks (Canada) Inc. entered into a 100 year Cooperation Agreement for the efficient use of L-band spectrum over North America.

As disclosed in note 4, Amendment 5 & 6 to the Cooperation Agreement was signed with Ligado Networks LLP (Ligado) in June 2020 under which Ligado paid \$700m upfront in Q4 2020. The amendment reduced all future quarterly lease payments through to the year 2107 by 60%. It also deferred Q2 2020 – Q4 2022 quarterly payments, as well as all previously deferred amounts, to 1 January 2023, at which date a payment of \$395m, including interest, falls due. Additionally there is a call option available until 15 October 2025 for Ligado to buy out all remaining lease payment obligations to 2107 for a cash payment ranging between \$825m - \$968m.

Management identified two performance obligations under IFRS 15 *Revenue from contracts with customers* ("IFRS 15") in Amendments 5 & 6:

- Provision of L-band spectrum usage rights; and
- A material right for 60% discount on future quarterly payments from 2023.

The call option is not considered a material right under IFRS 15 as it does not provide Ligado with any additional discount to the 60% already agreed and accordingly has not been separately recognised.

There is complexity in assessing and valuing the performance obligations arising under Amendment 5 & 6 under IFRS 15. Due to the size and value of the contract we identified this as an aspect of this key audit matter.

Further, management have assessed the requirements of IFRS 15 and have concluded that it is not probable that Ligado will make the next payment to Inmarsat of \$395m due on 1 January 2023. Accordingly, the contract fails step 1 of IFRS 15, which requires collection of entitled consideration to be probable, and therefore the Group ceased to apply IFRS 15's five step model from Q2 2020 to Amendment 5 & 6 under which Ligado is obliged to make future payments. As a result, no further revenue has been recognised from Ligado since that date. The \$700m upfront payment is held on the balance sheet as deferred income. Judgement is needed on collectability assessment as this is the key judgement that determines the timing of revenue recognition. The appropriateness of this assessment is another aspect of this key audit matter. The accounting policy in relation to Ligado is in note 2 with the key sources of estimation uncertainty in note 4.

5.1. Accounting for complex contracts

How the scope of our audit responded to the key audit matter

Our procedures in relation to accounting for complex contracts involved the following:

- Assessing the relevant controls over accounting for the complex contracts;
- Obtaining Amendment 5 & 6 signed in the year along with Management's
 accounting paper. We determined whether the identification of performance
 obligations under IFRS 15 was appropriate. This included consideration of the
 valuation of the standalone selling price of each performance obligation;
- Assessing whether collectability was probable in the future, and therefore whether revenue should be recognised under this contract. We did this through evaluating publicly available information, including:
- The Federal Communications Commission (FCC) awarding Ligado a licence in April 2020.
- The raising of debt by Ligado in October 2020;

Financial statements

- Ligado's financial position at 31 December 2020, and
- The National Defence Authorization Act (NDAA) which was approved on 1 January 2021.
- Reviewing the disclosures in note 4 to assess whether they accurately reflect the assessment and conclusions that management have made in relation to the Ligado contract.

Key observations

We have concurred with managements position that collectability is not probable and therefore that it is appropriate not to recognise any revenue in 2020 in relation to Amendments 5 & 6.

The valuation of the standalone selling price of each performance obligation, and the final revenue recognition profile, will need to be assessed at the point that collectability becomes probable. We therefore concurred with management's judgement that the \$700m received from Ligado for the material right should be held as deferred income until this assessment has been performed.

Management have made appropriate disclosure in note 4.

Based on the procedures performed we are satisfied that the Group's treatment of the Ligado contract is appropriate.

Financial statements Strategic report Directors' report Strategic report

Independent auditor's report to the members of Connect Bidco Limited (continued)

5.2. Impairment of Goodwill

Key audit matter description

Following acquisition of the Inmarsat plc group on 4 December 2019, goodwill of \$841.7m was recognised, which was subsequently revised upwards to \$868.4m once the purchase price allocation exercise had concluded. Since the acquisition, Covid-19 had a significant impact on the group and led to a reforecast across the business both with respect to the current year and for the Long Range Business Plan covering 2021 to 2025 (LRBP). Management are required under IAS 36 to perform an impairment assessment annually for goodwill.

Management has prepared a valuation model (the 'Model') in order to determine the value in use under IAS36, which reflects the latest LRBP and then includes a terminal year to project into perpetuity using a long term growth rate of 2%; the Model uses a pre-tax discount rate of 10.6%. Management concluded that no goodwill impairment was required.

There is judgement required to determine the value in use of the Inmarsat Group (being Inmarsat Group Holdings Limited and its subsidiaries), including the choice of discount rate and long term growth rate and also the forecasts of future earnings, including the impact of the continued uncertainty over global economic recovery, in particular in the aviation industry.

We have pinpointed the key audit matter to the pre-tax discount rate and the terminal year cash flows, as the value in use in the Model is most sensitive to these judgements and assumptions.

The accounting policy in relation to goodwill is in note 2, with the key assumptions in the impairment model detailed in note 4.

to the key audit matter

How the scope of our audit responded Our procedures in relation to assessing goodwill for impairment involved the following:

- Assessing the relevant controls in the impairment assessment process.
- Engaging our internal modelling specialists to assist us in evaluating the mechanical accuracy of the Model;
- Comparing management's discount rate used in the Model with our acceptable range of discount rates;
- Evaluating the forecast cash flows in the LRBP and the terminal year in the Model through inquiries of key personnel in each business unit and corroborating the key assumptions to supporting evidence and third party forecasts where possible;
- Performing our own sensitivity analysis on scenarios we believe are reasonably possible, including an increase to the discount rate, a delay in aviation related cash flows, a decrease in the long term growth rate and all of these in aggregate.

Key observations

We are satisfied that the key assumptions used to determine the value in use of the Inmarsat Group are appropriate, including the discount rate and the terminal year cash

We are also satisfied that the Group's discount rate assumptions are determined based on acceptable valuation methodologies and within our acceptable range.

From the results of management's sensitivity analysis, whilst no impairment results in each individual scenario, in aggregate they would give rise to an impairment. Management assessed the likelihood of these scenarios and have made appropriate disclosure in note 4 of the financial statements.

Based on the procedures performed we are satisfied that goodwill is not impaired in the current year.

5.3. Accounting for capital expenditure on assets under construction

Financial statements

Directors' report

Key audit matter description

The Group capitalises internal costs (charge to capital), external costs (e.g. satellite construction milestones) and certain qualifying borrowing costs in respect of capital projects, most notably relating to major satellite programmes and associated infrastructure.

We identified a key audit matter relating to the risk that the classification and valuation and allocation of such assets exists, such that borrowing costs are not capitalised in line with IAS 23 or that assets under construction are held on the balance sheet despite not meeting the relevant criteria in IAS 16. There is additionally a risk that management may not depreciate assets that enter service during the year. Covid-19 may also effect the progress of projects which could impact upon the recoverability of assets under construction.

The accounting policy in relation to assets under construction and capitalised borrowing costs is in note 2, with additional disclosure on the borrowing costs in

to the key audit matter

How the scope of our audit responded Our procedures in relation to capital expenditure involved the following:

- Assessing the relevant controls over the capital project process;
- Discussing material capital projects within the year with the respective project managers in order to understand the nature of the costs capitalised, inquiring as to the reasons for any significant deviations from budget;
- Challenging management's assessment of the impact of Covid-19 on each project by having discussions with relevant project managers;
- Examining the ageing profile of assets under construction at year-end and assessing whether any items had aged that were not still under construction by agreeing to costs incurred during the year;
- Obtaining supporting calculations for borrowing costs, verifying the inputs and checking the mechanical accuracy of the model through recalculating the cost capitalised;
- For those material assets that entered service in the year, assessing whether depreciation had commenced in accordance with IAS 16.

Key observations

We have concluded that management have accounted for capital expenditure appropriately during the year.

128 | Connect Bidco Ltd Annual Report 2020 Connect Bidco Ltd Annual Report 2020 | 129 Strategic report

Directors' report

Financial statements

Strategic report

Directors' report

Independent auditor's report to the members of Connect Bidco Limited (continued)

6. Our application of materiality

6.1. Materiality

We define materiality as the magnitude of misstatement in the financial statements that makes it probable that the economic decisions of a reasonably knowledgeable person would be changed or influenced. We use materiality both in planning the scope of our audit work and in evaluating the results of our work.

Based on our professional judgement, we determined materiality for the financial statements as a whole as follows:

	Group financial statements	Company financial statements
Materiality	\$15.9m	\$15.0m
Basis for determining materiality	We determined materiality on the basis of a range of metrics including Revenue, EBITDA, loss before tax and net assets.	We determined company materiality based on 1% of net assets but capped materiality at 95% of group materiality. Our final materiality constituted 0.6% of net assets.
	Materiality represents 1.2% of revenue, 2.3% of EBITDA, 8.7% of loss before tax and 0.9% of net assets.	d
Rationale for the benchmark applied	We considered it appropriate to consider a range of applicable metrics in establishing materiality, due to the loss-making position of the group and the importance of balance sheet metrics to users of the financial statements.	We considered net assets to be the most appropriate benchmark given the primary purpose of the company is a holding company.



- \$699m EBITDA
- \$15.9m Group materiality



- \$15.9m Group materiality
- \$8.0m \$15.0m Component materiality range
- \$0.8m Audit Committee reporting threshold

6.2. Performance materiality

We set performance materiality at a level lower than materiality to reduce the probability that, in aggregate, uncorrected and undetected misstatements exceed the materiality for the financial statements as a whole. Performance materiality was set at 65% of group and company materiality for the 2020 audit. In determining performance materiality, we considered the following factors:

- The control environment, including the improvements made which allowed us to increase our controls reliance across various business processes compared to the prior year;
- The increased risk of uncorrected and undetected misstatements due to the impact of Covid-19 and the fact that people are working remotely; and
- The level of uncorrected misstatements from prior years.

6.3. Error reporting threshold

We agreed with the Audit Committee that we would report to the Committee all audit differences in excess of \$0.8m, as well as differences below that threshold that, in our view, warranted reporting on qualitative grounds. We also report to the Audit Committee on disclosure matters that we identified when assessing the overall presentation of the financial statements.

7. An overview of the scope of our audit

7.1. Identification and scoping of components

Our Group audit was scoped by obtaining an understanding of the Group and its environment, including Group-wide controls, and assessing the risks of material misstatement at the Group level. Based on that assessment, we focussed our Group audit scope primarily on the audit work performed in the following locations:

- London, United Kingdom; and
- St John's, Canada.

We determined there to be two components in the Group, as follows:

- The core Inmarsat business unit headquartered in London.
- The US Government business.

The US Government business is considered to be a separate component as it has a separate financial control environment. The core Inmarsat business was subject to a full scope audit, whilst specified audit procedures were carried out on the US Government business due to its relative financial significance.



7.2. Working with other auditors

We worked with Deloitte Canada as component auditors of part of the US Government business. For this component, we involved the component audit partner and manager in our team briefing, discussed their risk assessment and reviewed their audit file. In addition, we attended a close meeting with the management of the US Government business, our component audit team, and senior members of the UK Group team.

Strategic report Directors' report Financial statements Strategic report Directors' report Financial statements

Independent auditor's report to the members of Connect Bidco Limited (continued)

8. Other information

The other information comprises the information included in the annual report other than the financial statements and our auditor's report thereon. The directors are responsible for the other information contained within the annual report.

Our opinion on the financial statements does not cover the other information and we do not express any form of assurance conclusion thereon.

Our responsibility is to read the other information and, in doing so, consider whether the other information is materially inconsistent with the financial statements or our knowledge obtained in the course of the audit, or otherwise appears to be materially misstated.

If we identify such material inconsistencies or apparent material misstatements, we are required to determine whether this gives rise to a material misstatement in the financial statements themselves. If, based on the work we have performed, we conclude that there is a material misstatement of this other information, we are required to report that fact.

We have nothing to report in this regard.

9. Responsibilities of directors

As explained more fully in the directors' responsibilities statement, the directors are responsible for the preparation of the financial statements and for being satisfied that they give a true and fair view, and for such internal control as the directors determine is necessary to enable the preparation of financial statements that are free from material misstatement, whether due to fraud or error.

In preparing the financial statements, the directors are responsible for assessing the group's and the company's ability to continue as a going concern, disclosing as applicable, matters related to going concern and using the going concern basis of accounting unless the directors either intend to liquidate the group or to cease operations, or have no realistic alternative but to do so.

10. Auditor's responsibilities for the audit of the financial statements

Our objectives are to obtain reasonable assurance about whether the financial statements as a whole are free from material misstatement, whether due to fraud or error, and to issue an auditor's report that includes our opinion. Reasonable assurance is a high level of assurance, but is not a guarantee that an audit conducted in accordance with ISAs (UK) will always detect a material misstatement when it exists. Misstatements can arise from fraud or error and are considered material if, individually or in the aggregate, they could reasonably be expected to influence the economic decisions of users taken on the basis of these financial statements.

A further description of our responsibilities for the audit of the financial statements is located on the FRC's website at: www. frc.org.uk/auditorsresponsibilities. This description forms part of our auditor's report.

11. Extent to which the audit was considered capable of detecting irregularities, including fraud

Irregularities, including fraud, are instances of non-compliance with laws and regulations. We design procedures in line with our responsibilities, outlined above, to detect material misstatements in respect of irregularities, including fraud. The extent to which our procedures are capable of detecting irregularities, including fraud is detailed below.

11.1. Identifying and assessing potential risks related to irregularities

In identifying and assessing risks of material misstatement in respect of irregularities, including fraud and non-compliance with laws and regulations, we considered the following:

- The nature of the industry and sector, control environment and business performance including the design of the group's remuneration policies, key drivers for directors' remuneration, bonus levels and performance targets;
- Results of our enquiries of management, each business unit, the legal team and the audit committee about their own identification and assessment of the risks of irregularities;
- Any matters we identified having obtained and reviewed the group's documentation of their policies and procedures relating to:
- Identifying, evaluating and complying with laws and regulations and whether they were aware of any instances of non-compliance;
- Detecting and responding to the risks of fraud and whether they have knowledge of any actual, suspected or alleged fraud;
- The internal controls established to mitigate risks of fraud or non-compliance with laws and regulations;
- The matters discussed among the audit engagement team including our component team and relevant internal specialists, including tax, valuations, pensions and IT regarding how and where fraud might occur in the financial statements and any potential indicators of fraud.

As a result of these procedures, we considered the opportunities and incentives that may exist within the organisation for fraud and identified the greatest potential for fraud in the following areas: accounting for complex contracts, impairment of goodwill and accounting for capital expenditure on assets under construction. In common with all audits under ISAs (UK), we are also required to perform specific procedures to respond to the risk of management override.

We also obtained an understanding of the legal and regulatory frameworks that the group operates in, focusing on provisions of those laws and regulations that had a direct effect on the determination of material amounts and disclosures in the financial statements. The key laws and regulations we considered in this context included the Companies (Guernsey) Law, 2008, and relevant tax legislation.

In addition, we considered provisions of other laws and regulations that do not have a direct effect on the financial statements but compliance with which may be fundamental to the group's ability to operate or to avoid a material penalty such as data protection requirements, US Government regulations and telecom regulations.

11.2. Audit response to risks identified

As a result of performing the above, we identified accounting for complex contracts, impairment of goodwill and accounting for capital expenditure on assets under construction as key audit matters related to the potential risk of fraud.

The key audit matters section of our report explains the matters in more detail and also describes the specific procedures we performed in response to those key audit matters.

In addition to the above, our procedures to respond to risks identified included the following:

- Reviewing the financial statement disclosures and testing to supporting documentation to assess compliance with provisions of relevant laws and regulations described as having a direct effect on the financial statements;
- Enquiring of management and the audit committee and in-house legal counsel concerning actual and potential litigation and claims;
- Performing analytical procedures to identify any unusual or unexpected relationships that may indicate risks of material misstatement due to fraud;
- Reading minutes of meetings of those charged with governance and reviewing internal audit reports; and
- In addressing the risk of fraud through management override of controls, testing the appropriateness of journal entries and other adjustments; assessing whether the judgements made in making accounting estimates are indicative of a potential bias; and evaluating the business rationale of any significant transactions that are unusual or outside the normal course of business.

We also communicated relevant identified laws and regulations and potential fraud risks to all engagement team members including internal specialists and our component audit team, and remained alert to any indications of fraud or noncompliance with laws and regulations throughout the audit.

Report on other legal and regulatory requirements

12. Matters on which we are required to report by exception

12.1. Adequacy of explanations received and accounting records Under the Companies (Guernsey) Law, 2008 we are required to report to you if, in our opinion:

- We have not received all the information and explanations we require for our audit; or
- Proper accounting records have not been kept by the parent company; or
- The financial statements are not in agreement with the accounting records.

We have nothing to report in respect of these matters.

13. Use of our report

This report is made solely to the company's members, as a body, in accordance with Section 262 of the Companies (Guernsey) Law, 2008. Our audit work has been undertaken so that we might state to the company's members those matters we are required to state to them in an auditor's report and for no other purpose. To the fullest extent permitted by law, we do not accept or assume responsibility to anyone other than the company and the company's members as a body, for our audit work, for this report, or for the opinions we have formed.

Paul Franek FCA

For and on behalf of Deloitte LLP Recognised Auditor

London, United Kingdom 19th March 2021

APPENDIX 1: RECONCILIATION OF PRO FORMA NUMBERS

The following table provides a breakdown of the pro forma numbers used. The first column shows the audited consolidated income statement for Connect Bidco Limited 2019. This represents income and expenses for Connect Bidco from inception in March 2019 to December 2019 and includes Inmarsat income and expenses post acquisition (i.e. from the 4 December). The pre-acquisition column shows Inmarsat income and expenses from 1 January to 4 December. The pro forma column is a combination of the two; showing performance as if the acquisition took place on 1 January 2019. Further analysis of 2020 vs pro forma full year 2019 performance is provided in the Management Discussion & Analysis report, which is made available to qualifying lenders.

Vear ended

Year ended

	year ended 31 December 2019 (restated) ¹		
Pro forma income statement	Connect Bidco Ltd \$m	Pre-acquisition \$m	Pro forma \$m
Underlying revenue	93.4	1,251.7	1,345.1
Ligado revenue	_	0.2	0.2
Rignet revenue	_	50.8	50.8
Total revenue	93.4	1,302.7	1,396.1
Employee costs	(25.9)	(299.3)	(325.2)
Network and satellite operations costs	(11.7)	(155.5)	(167.2)
Impairment of financial assets	5.2	(8.5)	(3.3)
Other operating costs	(122.7)	(226.1)	(348.8)
Own work capitalized	2.9	39.1	42.0
Total net operating costs	(152.2)	(650.3)	(802.5)
EBITDA	(58.8)	652.4	593.6
Depreciation and amortization	(55.5)	(447.7)	(503.2)
Impairment loss	_	(12.9)	(12.9)
Loss on disposals of assets	_	(1.3)	(1.3)
Share of profit of associates	0.6	3.4	4.0
Operating (loss)/profit	(113.7)	193.9	80.2
Net financing costs	(53.5)	(312.2)	(365.7)
Loss before tax	(167.2)	(118.3)	(285.5)
Taxation charge	10.2	(28.7)	(18.5)
Loss for the period	(157.0)	(147.0)	(304.0)

¹ The 2019 comparative information has been restated. A summary of these restatements made are provided in note 36.

	(restated)		
Pro forma liquidity and capital resources table	Connect Bidco Ltd \$m	Pre-acquisition \$m	Pro forma \$m
Cash generated from operations	(20.8)	704.4	683.6
Cash capital expenditure	(90.3)	(343.0)	(433.3)
Net interest paid	(14.7)	(108.3)	(123.0)
Other movements	(2.7)	(13.0)	(15.7)
Free cash flow	(128.5)	240.1	111.6
Dividends paid to shareholders	(0.5)	(55.6)	(56.1)
Net proceeds from issuance / (acquisition) of ordinary shares	(985.4)	-	(985.4)
Net cash flow	(1,114.4)	184.5	(929.9)
Cash (invested) / received from short-term deposits	-	145.7	145.7
Net (repayment) / proceeds of borrowings	922.1	(122.2)	799.9
Net increase / (decrease) in cash and cash equivalents	(192.3)	208.0	15.7

¹ The 2019 comparative information has been restated. A summary of these restatements made are provided in note 36.

APPENDIX 2: ALTERNATIVE PERFORMANCE MEASURES

Directors' report

The Directors use Alternative Performance Measures (APMs) to better understand the underlying financial performance of the Group and to provide comparability of information between reporting periods and business units. Given that APMs are not defined by International Financial Reporting Standards they may not be directly comparable with other companies who use similar measures. APMs used in these financial statements are:

APM	Description and reconciliation
1. EBITDA	EBITDA is defined as profit for the period before net financing costs, taxation, depreciation and amortisation, gains/losses on disposal of assets, impairment losses and share of profit of associates. EBITDA is a commonly used industry measure which helps investors to understand the contribution made by each of our business units. It reflects how the effect of growing revenues and cost management deliver value for our shareholders. This measure has been reconciled to both operating profit and profit after tax on the face of the income statement.
2. Cash capex	Cash capital expenditure is the cash flow relating to tangible and intangible asset additions, it includes capitalised labour costs and excludes capitalised interest. Cash capex indicates our continued investment in the growth and development of our network and infrastructure as well as our investment in the future technologies of the business. This has been reconciled to total capital expenditure within note 5.

134 | Connect Bidco Ltd Annual Report 2020 Connect Bidco Ltd Annual Report 2020 | 135

IN THE SPOTLIGHT JR RECENT **AWARDS**

INMARSAT NAMED WORLD'S LEADING INFLIGHT INTERNET SERVICE PROVIDER FOR FOURTH CONSECUTIVE YEAR

January 2021

Inmarsat once again retained its title in recognition of its market-leading GX Aviation and European Aviation Network (EAN) inflight broadband solutions, which enable airline passengers to browse the internet, shop online, stream videos, enjoy social media and more seamlessly during their flights.

ALTITUDE ANGEL AND INMARSAT'S GROUND-**BREAKING POP-UP UTM WINS** 2020 ATM AWARD

February 2021

Prestigious accolade for advanced platform, which delivers Beyond Visual Line of Sight flight tracking for UAVs worldwide, enabling safe integration into controlled airspace.



RONALD SPITHOUT WINS

LEADERSHIP AWARD



'SATELLITE NETWORK SERVICE PROVIDER OF THE YEAR'

February 2021

SMART4SEA

Inmarsat Maritime President receives prestigious digitalisation award in virtual ceremony.



AT AVIATION ACHIEVEMENT **AWARDS 2021**

March 2021

Judging panel hails Inmarsat's outstanding support to airline and business aviation customers during one of the industry's most challenging years to date.



INMARSAT'S TAILINGS DAM MONITORING SOLUTION WINS THE MINING MAGAZINE EDITOR'S AWARD 2019

January 2020 Award recognises Inmarsat and Knight Piésold UK's innovative monitoring and management of tailings dams.

INMARSAT AVIATION WINS PRESTIGIOUS CIPR EXCELLENCE **AWARD**

June 2020 Leading accolade for 'Sky High Economics Chapter 3' and its extensive global PR campaign.

INMARSAT RECEIVES SILVER AWARD FOR COMMITMENT TO UK'S ARMED FORCES

August 2020 The UK Ministry of Defence recognises Inmarsat for its support of the armed forces community.







WORLD FOOD PROGRAMME HAS BEEN AWARDED THE NOBEL PEACE PRIZE

October 2020

We are proud to be part of the WFP's network of partners, supporting its Emergency Telecommunications Cluster's Crisis Connectivity Charter work.

INMARSAT WINS ICSA **GOVERNANCE AWARD**

November 2020 Judges praise company secretarial team for work during company acquisition.

ITP AWARD WINNER: **JULIE HYAM**

December 2020 Congratulations to Julie Hyam for winning the ITP Outstanding Contribution to an Individual's Development Award.







CONNECT BIDCO LIMITED

Registered Office Redwood House St Julian's Avenue St Peter Port GY11WA Guernsey

www.inmarsat.com

Designed and produced by thefoldcreative.com Connect Bidco Ltd Annual Report 2020 | 137

CONNECT BIDCO LIMITED ANNUAL REPORT AND ACCOUNTS 2020

(Registered in England & Wales as ISAT Connect Bidco Limited, registered number FC037358)